

### Climate and Human Health Responders Course for Health Professionals

#### **Extreme Weather Hazards**

Jesse Bell, PhD: Claire M. Hubbard Professor of Water, Climate and Health Director of the Water, Climate and Health Program, University of Nebraska Medical Center



# Extreme Weather Hazards Learning Objectives


- Describe the ways in which climate change increases the risk of extreme events such as hurricanes, floods and droughts
- Identify short-term and long-term health threats to patients impacted by extreme weather events and steps that health professionals can take to reduce these risks
- Define the roles of disaster risk reduction, public health communication, early warning and regional cooperation in the prevention of the health impacts of extreme weather events
- Explain how the health impacts of climate change will vary within and among different communities by applying concepts of vulnerability, resilience and adaptive capacity

### How is climate linked to our health?

# Long History Between Climate and Health

Hippocrates wrote about epidemics in 400 B.C.E. and noted the change in weather

1814 Dr. James Tilton, Surgeon General of the Army, directed all hospital surgeons to keep weather records



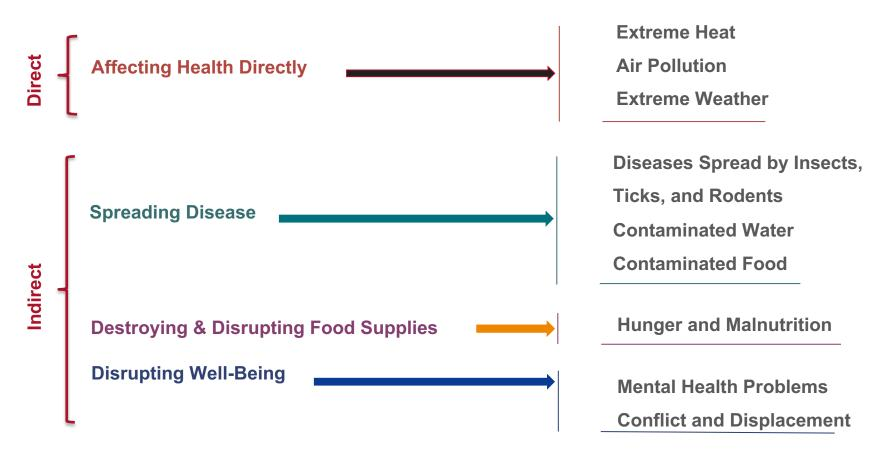





Dust Bowl of the 1930s



### Climate is Affecting Your Health

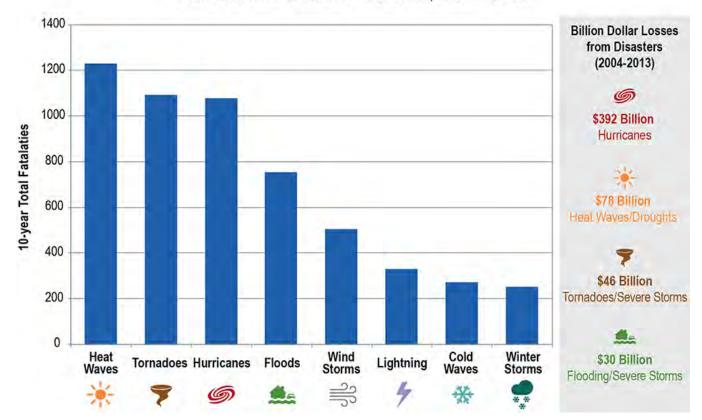


# Percentage of disaster-deaths worldwide according to each category of climate-related hazard, (1900-2013)



### Costs of Extreme Events

Estimated Deaths and Billion Dollar Losses from Extreme Events in the U.S., 2004–2013





### How Puerto Rico's death toll climbed from 64 to 2,975 in Hurricane Maria

By Ray Sanchez, CNN

Updated 2:56 PM ET, Wed August 29, 2018











Watch Hurricane Michael's 155 mph winds



Cleveland Parade to Celebrate Tristan Thompson Punching Draymond...



Puerto Rico revises Hurricane Maria death toll 01:39

(CNN) - Puerto Rico's true death toll from Hurricane Maria remains elusive as the storm's oneyear anniversary approaches.

The island government raised the official death toll to 2,975 on Tuesday after maintaining for months that 64 people had died as a result of the storm.

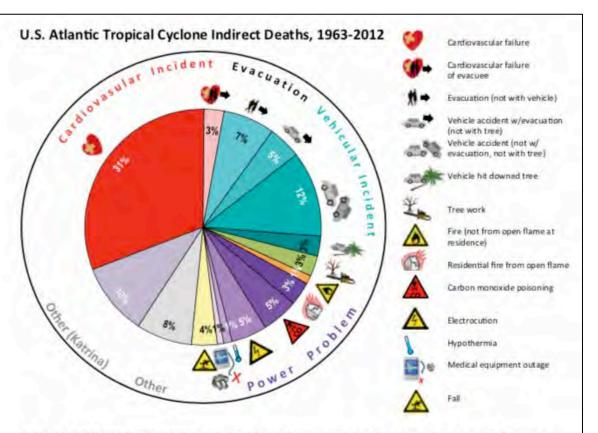
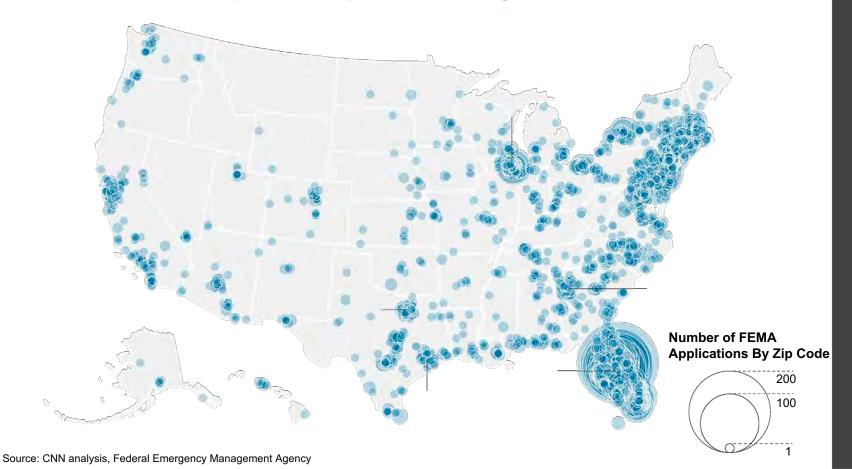


Fig. 1. 1963–2012 U.S. Atlantic tropical cyclone indirect deaths distributed by primary factor present. Note that power problems, beyond being the primary antecedent in the incidents having a purple shading, also occurred in another 2–3% of the other factors shown. Vehicle accidents where traffic lights had lost electricity are an example. To avoid double-counting these cases, they only contribute to the totals of those other factors. Table I provides additional information.

### Estimate of People Displaced by Hurricane Maria



### **Climate-driven Natural Disasters**

### Weather vs. Climate

Climate is what you expect, weather is what you get.

~attributed to Mark Twain

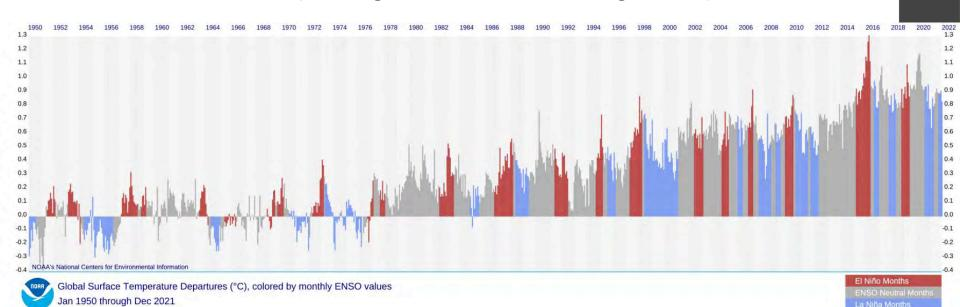
### What is climate?

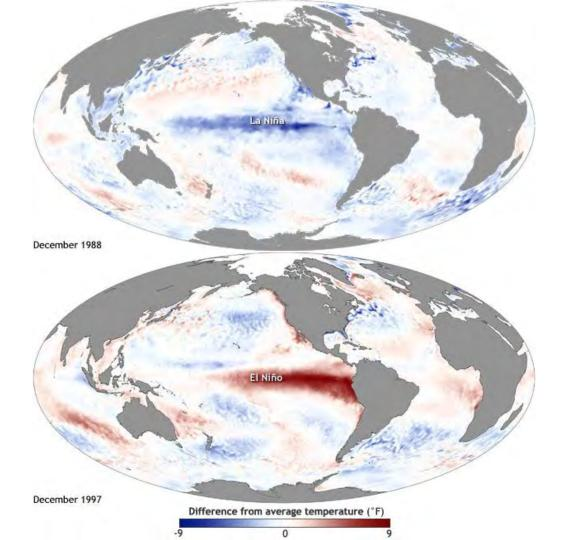
- Weather is the current conditions of the atmosphere
  - Extremely variable
  - What is it like outside?

- Climate is the behavior of the atmosphere over long time periods
  - Is a Nebraska summer warmer than a Nebraska winter?
  - Florida vs. Nebraska
  - This year vs. a previous year


### Climate Change vs. Climate Variability

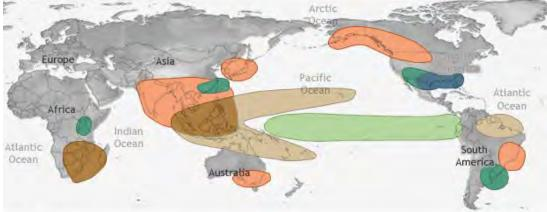
- Climate change is a long-term continuous change in the average
  - Average = Climate Normal (e.g. 30 years average)
- Climate variability is fluctuation above or below the long-term average
- Extreme Weather are weather phenomena that are outside the usual historical distribution (flooding rains, heat waves, droughts, etc.)



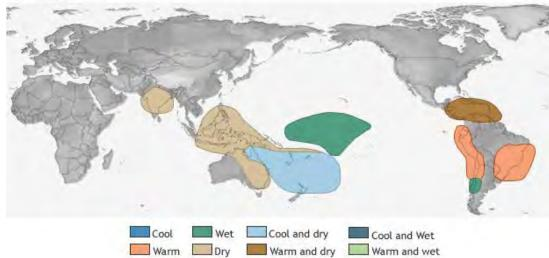


#### EL NIÑO CLIMATE IMPACTS





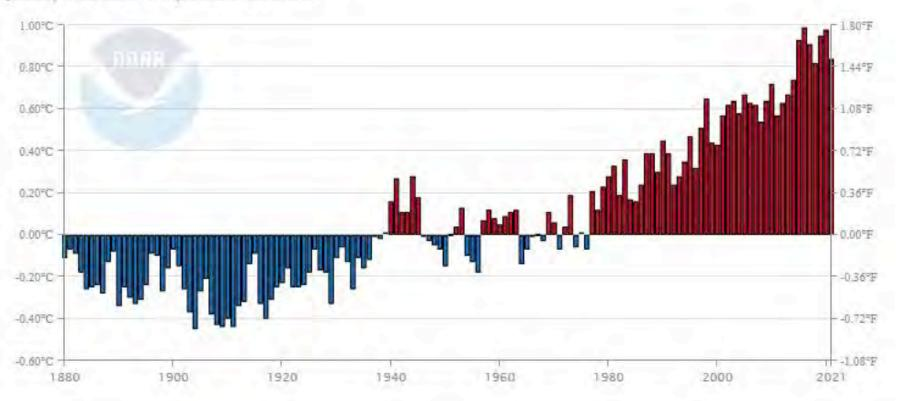
#### June-August



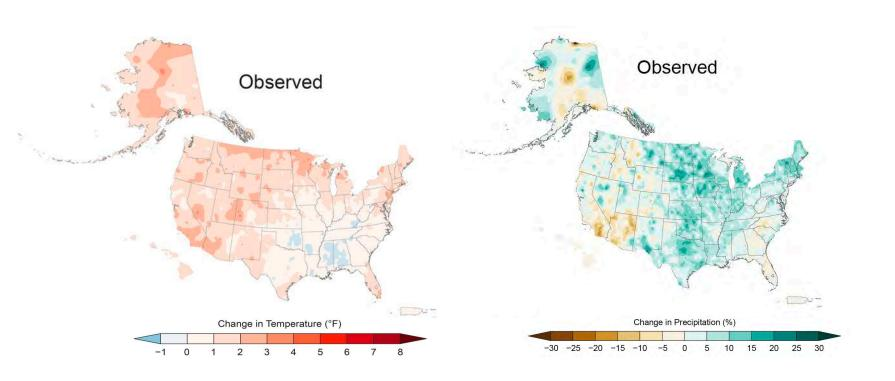
### What Do We Know?

Global Land and Ocean

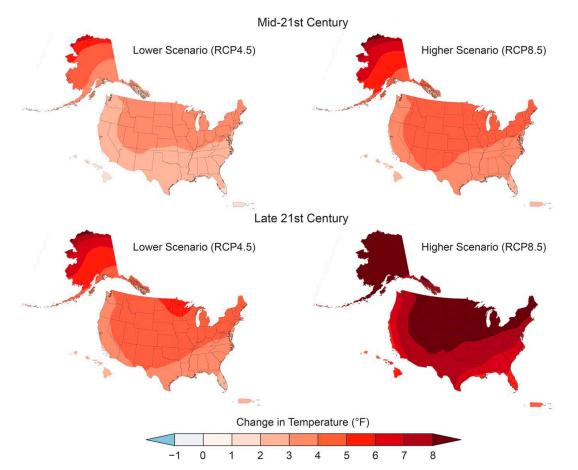
January-December Temperature Anomalies



### Historical Temperature and Precipitation Changes

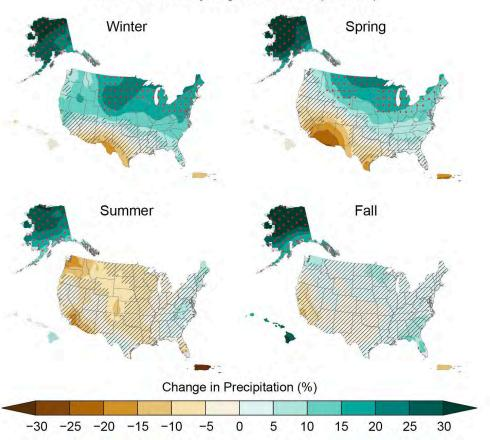


# Future Temperature Change

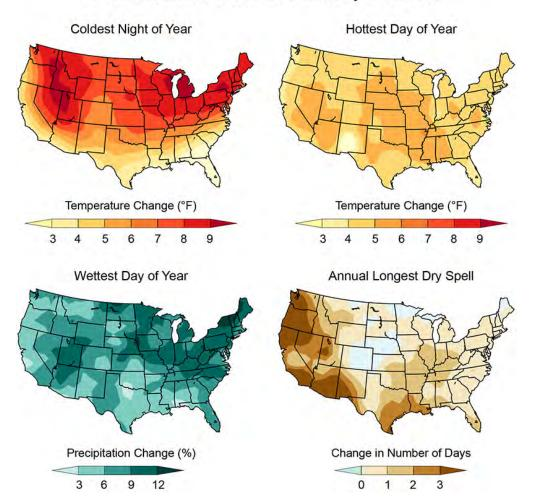


## Future Precipitation Change

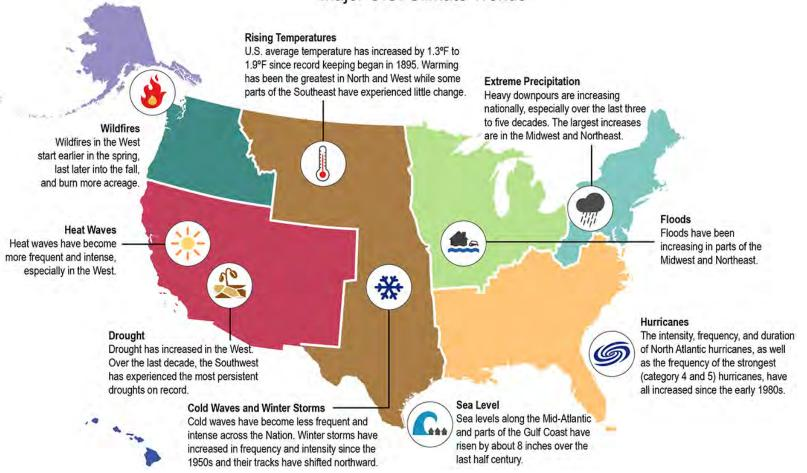
Late 21st Century, Higher Scenario (RCP8.5)



#### Projected Changes in the Hottest/Coldest and Wettest/Driest Day of the Year



#### Major U.S. Climate Trends




# Some Extremes are Changing in a Warmer World

Strongest scientific evidence shows human-caused climate change is increasing heat waves and coastal flooding



# Will changes in our climate impact our health?

## health2016.globalchange.gov







### **Executive Summary**

Climate change is a significant threat to the health of the American people.

Every American is vulnerable to the health impacts associated with climate change



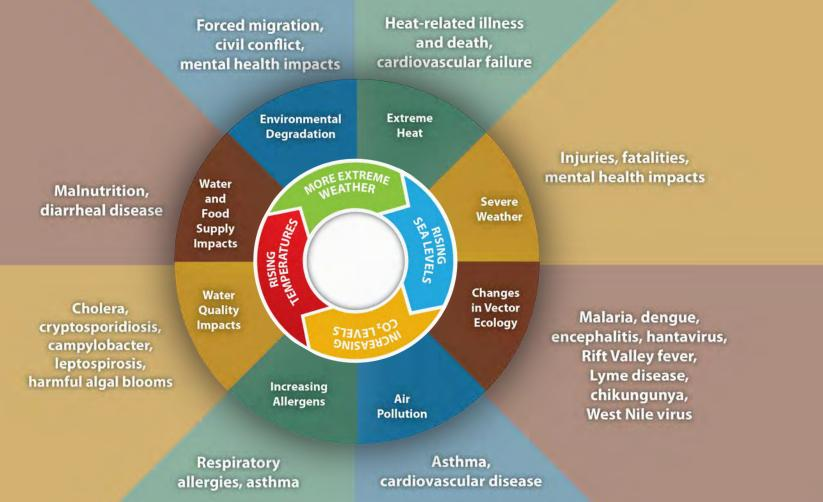


Figure from CDC's Climate and Health Progra

### Climate Change and Health

#### CLIMATE DRIVERS

- Increased temperatures
- · Precipitation extremes
- Extreme weather events
- Sea level rise

#### ENVIRONMENTAL & INSTITUTIONAL CONTEXT

- · Land-use change
- Ecosystem change
- Infrastructure condition
- Geography
- Agricultural production
   & livestock use

#### **EXPOSURE PATHWAYS**

- · Extreme heat
- · Poor air quality
- Reduced food & water quality
- Changes in infectious agents
- · Population displacement

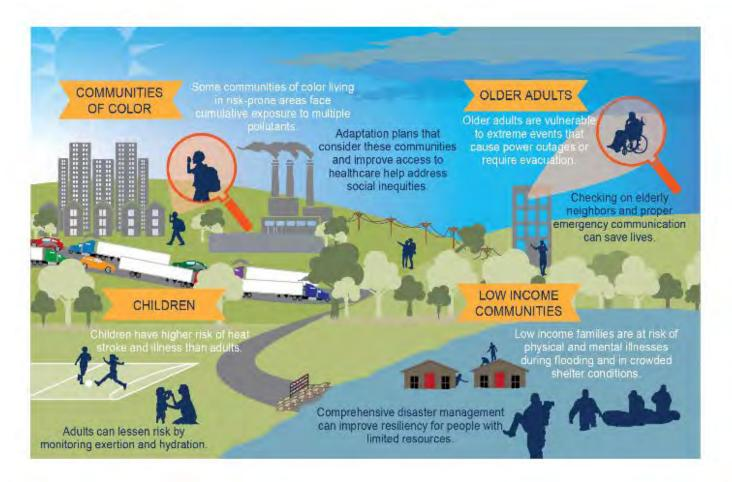
#### HEALTH OUTCOMES

- · Heat-related illness
- · Cardiopulmonary illness
- Food-, water-, & vector-borne disease
- Mental health consequences
   & stress

#### SOCIAL & BEHAVIORAL CONTEXT

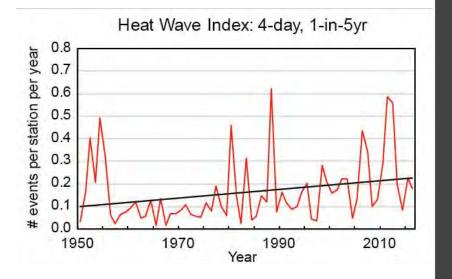
- · Age & gender
- · Race & ethnicity
- Poverty
- · Housing & infrastructure
- Education
- Discrimination
- Access to care & community health infrastructure
- Preexisting health conditions

#### **Populations of Concern**



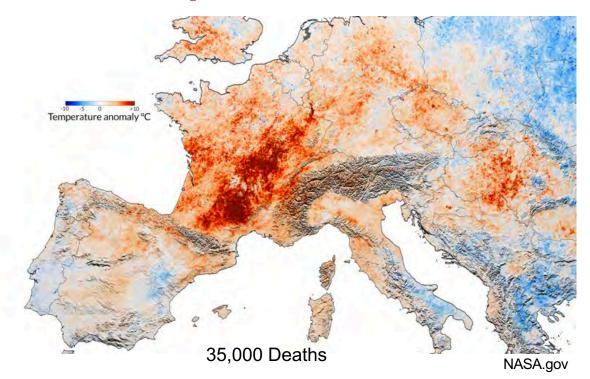
# The Impacts of Climate Change are Now

### **Extreme Heat**



- Increased temperatures, higher humidity, longer and more frequent heat waves
- > Heat stroke, dehydration, and heat-related illness
- Vulnerable populations: Outdoor workers, student athletes, people in cities, people without air conditioning, people with chronic diseases, pregnant women, older adults, and young children

# 2003 European Heatwave

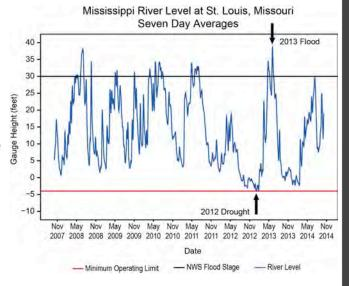


70% Deaths in Paris and 20% Deaths in London

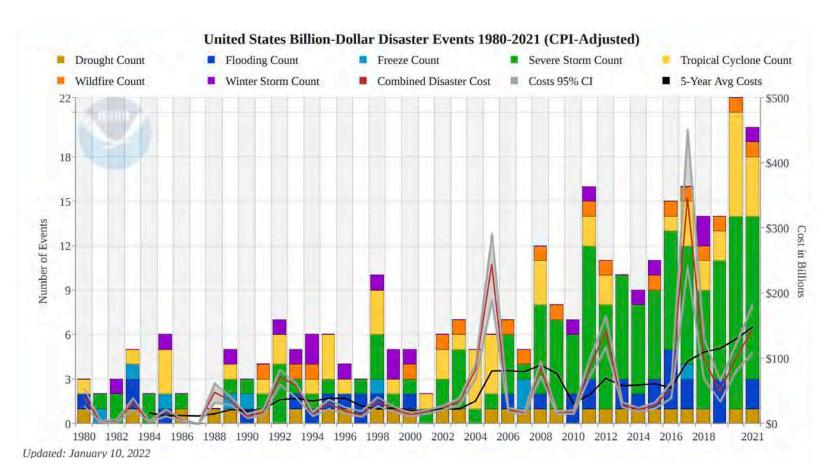
### **Extreme Weather**

- Increased frequency and severity of heavy downpours, floods, droughts, and major storms
- Injury, illness, displacement, and death
- Vulnerable populations: People who lack access to evacuation routes and people who can't use stairs when elevators are out of service, people in wheelchairs, older adults, the poor, and people with disabilities, particularly if they are unable to access elevators and evacuation routes





### Billion-Dollar Disasters are Increasing



### 2019 March Flooding

- At least 2 hospitals sustained damage
- At least a dozen long term care facilities were evacuated
- Lack of access to care
  - Flooded roads
  - Damaged infrastructure

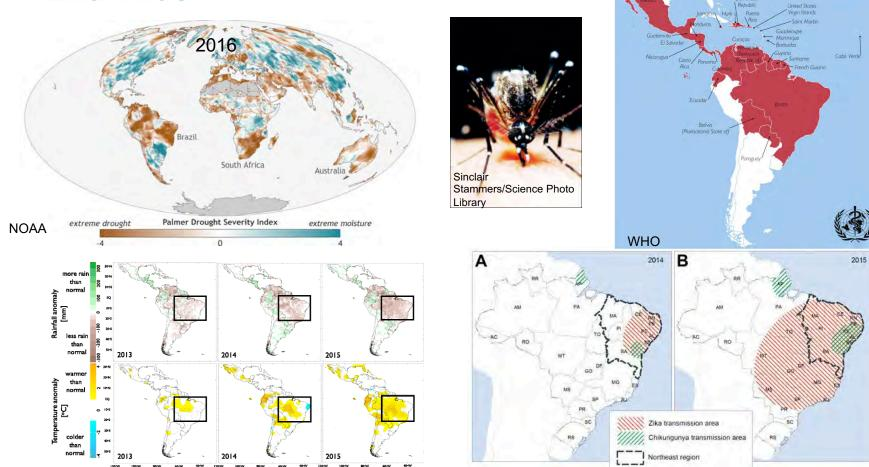


## Spreading Disease: INSECTS, TICKS, AND RODENTS



- Higher temperatures, changes in rain patterns, and disrupted ecosystems
- Lyme disease, West Nile disease, etc.
- Vulnerable populations: People who spend more time outdoors in places where these insects and other disease-carriers live

#### **Zika Virus**



Barcellos et al. 2016

Munoz et al. 2016

## **Spreading Disease:**Contaminated Food and Water



- Higher water temperatures, heavier downpours, rising sea levels, more flooding, increasing temperatures, humidity, and extreme weather events
- Gastrointestinal illness, diseases from toxins in swimming areas and drinking
- Vulnerable populations: Children, the elderly, people with weakened immune systems, people in remote or low-income communities with inadequate water systems, and people in communities that are dependent on fish and shellfish

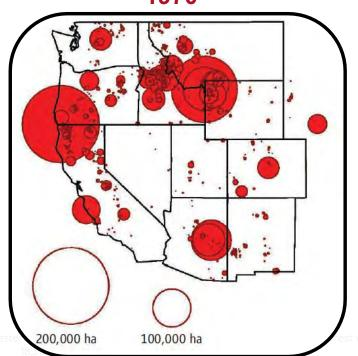
## **Air Quality**



- Increased wildfires, smog, pollen, and mold
- > Asthma, respiratory, and allergy issues
- Vulnerable populations: People with heart and respiratory conditions such as heart disease, asthma, or chronic lung disease

## Climate Change Impacts Air Quality: Wildfire Smoke

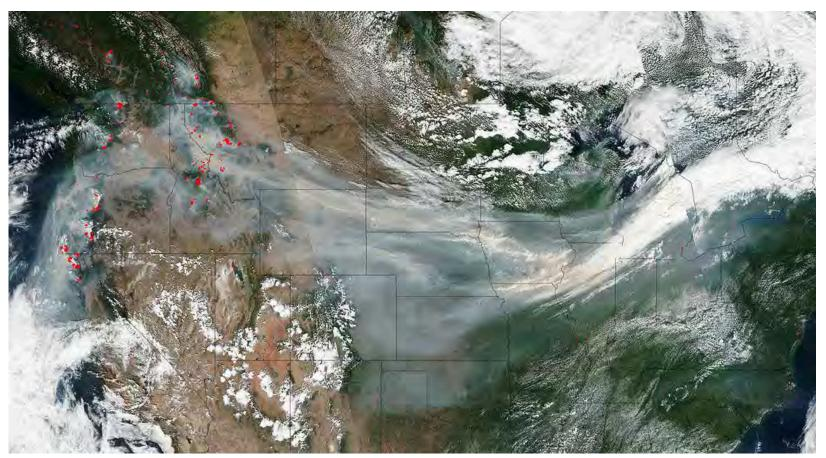
Wildfire Activity Since 1970



#### □ Since 1970

- Western US wildfire season increased by 78 days
- Average duration of fires increased five-fold

st wildfire activity *Science*. 2006 Aug



NASA image courtesy Jeff Schmaltz LANCE/EOSDIS MODIS Rapid Response Team, GSFC

## Mental and Behavioral Health



- Increased frequency and severity of extreme weather events
- Stress, depression, anxiety, PTSD, and suicidal thoughts
- Vulnerable populations: Children, older adults, pregnant and postpartum women, people with mental illnesses, the poor, homeless people, first responders, and people who rely on the environment for their livelihood



Local

Kansas farmer on alarming suicide rate: 'Nothing gets farmers more down than a drought'







nsw act

JACK MORPHET

### Farmer's recovery from depression which led to two suicide attempts shows cost of drought at family level

STEVE Germon left a suicide note on the porch and set about putting down calves he couldn't feed before turning the gun on himself. Then a ute screamed towards him, his 17-year-old daughter at the wheel.

The Sunday Telegraph @ JULY 1, 2018 1:00AM

Farmers are sowing crops into barren land in hope of rain.

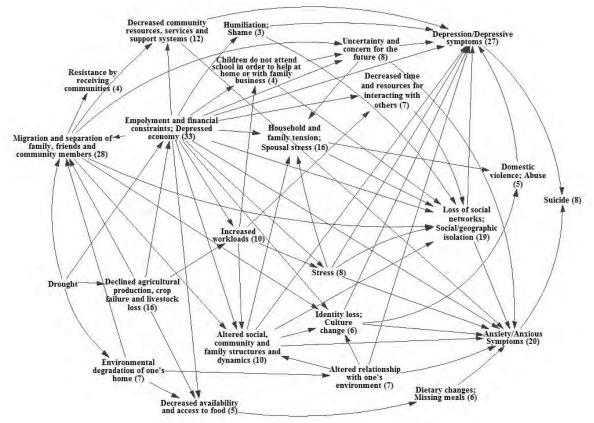
Travel Entertainment Technology

NSW stricken by severe drought

DAIRY farmer Steve Germon knows what it's like to be on the brink of suicide. He has been there twice in the past three years.

jat saved him in 2015, but those lonely moments last year

## Causal Process Diagram




Vins, H., Bell, J., Saha, S., & Hess, J. J. (2015). The mental health outcomes of drought: a systematic review and causal process diagram. *International journal of environmental research and public health*, 12(10), 13251-13275.



Contents lists available at ScienceDirect

#### Science of the Total Environment





The association between drought conditions and increased occupational psychosocial stress among U.S. farmers: An occupational cohort study



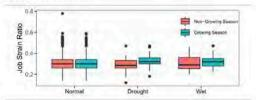
Jesse D. Berman a. Marizen R. Ramirez a. Jesse E. Bell b. Rocky Bilotta F. Fredric Gerr d. Nathan B. Fethke d

- \* Division of Environmental Health Sciences, University of Minuscia School of Public Health, 420 Delaware Street SE, Minuscipilis, MN 55455. USA
- \* Environmental, Agricultural, and Oxcupational Health, College of Public Health or the Unitersity of Nebrosko Medical Center, 394/38 Behavior Medical Center, Image, NE 60390, USA-Ricences, LLE, and the National Oxcupational Medical Center, Administration's National Centers for Environmental Information 151 Patient Avenue, Asheritle, NC 28907, USA
- Desartment of Occupational and Environmental Health, University of Boart College of Palable Health, 145 N November Drive, Issue City, 18 32-262, USA

#### HIGHLIGHTS

- Drought risk for farmer occupational psychosocial stress is unknown.
- Farmers are a vulperable population to extreme weather events.
- · A linear mixed effects longitudinal model
- evaluated farmer job strain.
- Growing season drought increased farmers occupational psychosocial stress.
- Drought planning should consider occupational psychosocial stress effects.

#### GRAPHICAL ABSTRACT



#### ARTICLE INFO

Article hissory: Received 3 3 April 2021 Reserved in created form 5 July 2021 Accepted 20 July 2021 Available online 24 July 2021

Editor: SCOTT SHERIDAN

Grywndi. Driught Occupational psychologial dress Farmin Occupational health

#### ABSTRACT

Background: Drought represents a globally relevant natural disaster linked to adverse health. Evidence has shown agricultural communities to be particularly associatible to drought, but there is a limited understanding of howdrought may impact occurrencians) stress in farmers.

Methiod: We used repeated measures data collected in the Misculativited Symptoms among Agricultural Workers. Labort study, including 498 Midwestern U.S. Earmers surveyed with a Job Content Questionnaire (ICQ) at assmonth intervals in \$12 contents from 2012 hrough 2015. A longitudinal linear mixed effects model was used to estimate the change in job strain ratio, a continuous metric of occupational psycholoscical stees during drough conditions measured with a 12-month standardized perceptration index. We further evaluated associations between drought and psychological job demand and job decision latitude, the job strain components, and applied a stratified analysis to evaluate differences by carticipant sex, ask, and acceptantly.

Results: During the growing exacon, the job strain ratio increased by 0.031 (553.°C. 0.012, 0.05) during drought conditions, an amount equivalent to a one-half standard deviation change (Cohen's D = 0.5), compared to non-drought conditions. The association between drought and the job strain ratio was driven mortly by noceases in the psychological job demand (2.09; 95% Ct. 0.94, 3.24). No risk differences were observed by sex, age group, or neartraftic ratio.

Conclusions: Our results suggest a previously unidentified association between drought and interested occupational psychosoical stress among farmers. With North American clinical anticipated to become botted driver, these findings could provide important health effects data for federal drought early warning systems and militization bulks.

© 2021 Published by Elsevier B.V.

https://doi.org/10.1016/j.scholenv.2021.149245-0048-9697-0-2001 Published by Elsevier B.V.

#### **Drought Causes Stress in Farmers**

The effect estimate for drought was 4x greater magnitude than people reporting pain in multiple body parts.

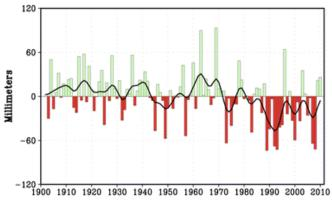
<sup>\*</sup> Forresponding author at: Dission of Environmental Hallett Science University of Minnesota School of Public Health, 420 Delaware Street SE, Minneapolis, MN 55495, USA E-scall authors: Derma 1809/annia edu (LD, Berman).

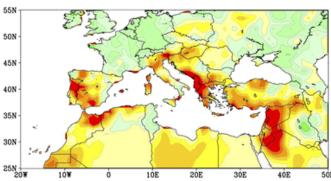
## Displacement and Conflict



- Increased frequency and severity of extreme weather events
- Stress, depression, anxiety, PTSD, and suicidal thoughts
- Vulnerable populations: Children, older adults, pregnant and postpartum women, people with mental illnesses, the poor, homeless people, first responders, and people who rely on the environment for their livelihood

## Syrian Conflict > Estimated that over 400,000 people killed (UN) Over 5.5 million refugees (UNHCR)





Millimeters

Gleick 2014





## Climate Change is Local

# Why Should Healthcare and Public Health Care?

### "Do no harm"

- Hospitals can lead America's effort to transform the energy system
  - Transitioning to renewable energy can improve the health of our communities
- Health and health-related sectors should invest in preparedness for climate change
  - Protect vulnerable communities
- Educating and training the next generation of health professionals
  - Invest in continuing education

### **Prepare Public Health Agencies**



Inform stakeholders about climate-related health harms and how those harms will be experienced locally Use research to better understand health harms and effective responses


## Closing thoughts

- Climate Change is a Significant Health Threat
- All people are vulnerable... some more at risk than others
- Costs are Increasing
- Multiple relationships between climate and health
- Lots to be gained by combining expertise
- Multiple opportunities to address this issue





## health2016.globalchange.gov











#### References

- Berman, J. D., Ramirez, M. R., Bell, J. E., Bilotta, R., Gerr, F., & Fethke, N. B. (2021). The association between drought conditions and increased occupational psychosocial stress among US farmers: An occupational cohort study. Science of The Total Environment, 149245.
- Ebi, K. L., Vanos, J., Baldwin, J. W., Bell, J. E., Hondula, D. M., Errett, N. A., ... & Berry, P. (2021). Extreme weather and climate change: population health and health system implications. *Annual review of public health*, 42, 293-315.
- Rennie, J., Bell, J. E., Kunkel, K. E., Herring, S., Cullen, H., & Abadi, A. M. (2019). Development of a Submonthly Temperature Product to Monitor Near-Real-Time Climate Conditions and Assess Long-Term Heat Events in the United States. Journal of Applied Meteorology and Climatology, 58(12), 2653-2674.
- Bell, J.E., Brown, C.L., Conlon, K., Herring, S., Kunkel, K.E., Lawrimore, J., Luber, G., Schreck, C., Smith, A. and Uejio, C., 2018. Changes in extreme events and the potential impacts on human health. Journal of the Air & Waste Management Association, 68(4), pp.265-287.
- Vins, H., Bell, J.E., Saha, S., & Hess, J. J. (2015). The Mental Health Outcomes of Drought: A Systematic Review and Causal Process Diagram. *International journal of environmental research and public health*, 12(10), 13251-13275.
- Crimmins, A., J. Balbus, J.L. Gamble, C.B. Beard, J.E. Bell, D. Dodgen, R.J. Eisen, N. Fann, M.D. Hawkins, S.C. Herring, L. Jantarasami, D.M. Mills, S. Saha, M.C. Sarofim, J. Trtanj, and L. Ziska, Eds. USGCRP, 2016: The Impacts of Climate Change on Human Health in the United States: A Scientific Assessment. U.S. Global Change Research Program, Washington, DC, 312 pp. http://dx.doi.org/10.7930/J0R49NQX
- Bell, J.E., S.C. Herring, L. Jantarasami, C. Adrianopoli, K. Benedict, K. Conlon, V. Escobar, J. Hess, J. Luvall, C.P. Garcia-Pando, D. Quattrochi, J. Runkle, and C. Schreck, (2016). Ch. 4: Impacts of Extreme Events on Human Health. The Impacts of Climate Change on Human Health in the United States: A Scientific Assessment. U.S. Global Change Research Program, Washington, DC, 99-128. http://dx.doi.org/doi:10.7930/JOBZ63ZV
- Gleick, P. H. (2014). Water, drought, climate change, and conflict in Syria. *Weather, climate, and society*, 6(3), 331-340.

#### **Disclosure Information**

No disclosure