UNIVERSAL PRIMARY PREVENTION IMPERATIVE:

The evidence for Primary Prevention worldwide





ACKNOWLEDGEMENTS

This study was funded by The Rockefeller Foundation and conducted by the Department of Epidemiology in the Mailman School of Public Health, Columbia University.

WRITING: Abdulrahman M El-Sayed, Sabrina Hermosilla, Megha Kilaru, Elizabeth Wartella, Sandro Galea

TECHNICAL SUPPORT: Stephanie Kujawski, Catherine Richards

DATA COLLECTION: Suvekshya Aryal, Melanie Askari, Teena Cherian, Leslie Golden, Muxing Guo, Cynthia Law, Maria Eugenia Lopez, Katherine Roberts, Rebecca Schneider, Elizabeth Szeto

Table of Contents

Executive Summary.	2
WHO Region 1, Asia Pacific, High Income	8
WHO Region 2, Asia, Central	. 11
WHO Region 3, Asia, East	. 12
WHO Region 4, Asia, South	. 15
WHO Region 5, Asia, Southeast	. 18
WHO Region 6, Australasia	. 21
WHO Region 7, Caribbean	. 24
WHO Region 8, Europe, Central	. 26
WHO Region 9, Europe, Eastern	. 28
WHO Region 10, Europe, Western	. 30
WHO Region 11, Latin America, Andean	. 33
WHO Region 12, Latin America, Central	. 35
WHO Region 13, Latin America, Southern	. 37
WHO Region 14, Latin America, Tropical	. 39
WHO Region 15, North Africa / Middle East	. 41
WHO Region 16, North America, High Income	. 44
WHO Region 17, Oceania	. 47
WHO Region 18, Sub-Saharan Africa, Central	. 48
WHO Region 19, Sub-Saharan Africa, Eastern	. 50
WHO Region 20, Sub-Saharan Africa, Southern	. 53
WHO Region 21, Sub-Saharan Africa, Western	. 55
Appendix A — Detailed Methods Description	. 57
Appendix B — Quality Score Description	. 59
Appendix C — Abbreviations	. 60
References	. 62

Executive Summary

Background Primary prevention—the prevention of disease prior to onset—if implemented broadly, has the potential to reap global public health, economic and social benefits. Toward this end, conversation about universal health coverage has leaned toward a broader investment in primary prevention as a mainstay of population health improvement. The World Health Organization ("best-buy" package¹¹) and the recent global health 2035 Lancet commission report¹² both strongly emphasized the inclusion of population-wide interventions to all universal health coverage plans.

Despite the growing emphasis on primary prevention as an important means of population health improvement in principle, the literature about primary prevention across diseases and contexts remains limited, disparate, and disorganized. For example, there is limited consensus on which population-wide primary prevention services should be included in a baseline level of services in the context of universal health coverage.

There have been several notable efforts to systematically articulate the potential benefits of a broad array of primary prevention approaches including: the Disease Control Priorities in Developing Countries (DCPDC) project⁷; the WHO-CHOosing Interventions that are Cost-Effective (WHO-CHOICE) project⁹; and the Harvard Lifesaving Study. However, these projects have been limited by both poor methodological rigor around estimates of intervention efficacy, and incomplete methodologies.

Here we reviewed the global primary prevention literature to identify evidence-based, efficacious primary prevention packages toward the prevention of top 10 causes of death and their risk factors across each of the World Health Organization's 21 global regions.

We identified the proximal modifiable risk factors; systematically reviewed and evaluated the peer-reviewed scientific literature for efficacious primary prevention interventions; and identified primary prevention packages based on the literature for the top ten causes of death by WHO region. Methods are described in detail in appendix A).

В \boldsymbol{C} \boldsymbol{A} TASK 1 TASK 2 TASK 3 Causes of Primary Primary Modifiable Risk morbidity Efficacy evaluation Risk Factors Factors & mortality methods methods WIDELY IMPLEMENTED NOT NO SUPPORTING EVIDENCE FEFICACIOUS 3 WIDELY IMPLEMENTED SUPPORTING EVIDENCE **FFFICACIOUS** 4 Ш NOT WIDELY IMPLEMENTED NOT WIDELY IMPLEMENTED NO SUPPORTING EVIDENCE NOT EFFICACIOUS

FIGURE 1. Literature review work-plan

= modifiable = not-modifiable

The above figure details the overall methods employed in this literature review.

TABLE 1. Top 10 causes of c	death	by glo	bal re	gion,	Globa	al Bur	den of	Disea	se 20	13
REGION	CAU	SES								
	1	2	3	4	5	6	7	8	9	10
North America, High Income	Α	С	Е	K	G	F	D	В	Н	ı
Asia Pacific, High Income	А	F	D	В	Е	С	G	ı	L	М
Australasia	А	N	С	Е	G	K	F	D	В	0
Europe, Central	Α	С	D	Е	F	K	G	ı	N	Р
Europe, Western	А	С	Е	D	K	F	G	В	ı	0
Europe, Eastern	А	С	D	L	Е	Н	В	K	F	ı
Oceania	0	N	В	Α	G	С	F	Н	Е	Q
Asia, East	А	D	Е	С	ı	F	Н	G	В	R
Asia, Central	Α	С	D	В	N	F	ı	Н	Е	G
Asia, Southeast	Α	В	D	С	G	F	0	Н	ı	Е
Asia, South	В	Α	F	С	Е	S	D	Н	G	J
Latin America, Andean	В	А	N	F	Н	G	С	Т	D	Е
Latin America, Central	Α	G	В	С	Н	U	F	Т	L	D
Latin America, Tropical	Α	В	С	G	F	D	Н	U	Е	L
Latin America, Southern	Α	F	С	В	N	G	Е	D	Н	K
Caribbean	А	В	N	С	G	D	F	Н	1	Е
North Africa and Middle East	А	В	С	G	D	F	Н	Е	ı	٧
Sub-Saharan Africa, Central	В	F	W	Α	N	J	Q	S	V	G
Sub-Saharan Africa, Eastern	В	J	А	W	F	S	Q	N	Н	Х
Sub-Saharan Africa, Southern	В	J	А	N	F	G	D	Н	S	Х
Sub-Saharan Africa, Western	В	W	S	Н	F	J	А	N	V	G
Global	Α	В	С	D	Е	F	G	Н	1	J

Notes. Causes of death are ranked by WHO regional income. Color key: non-communicable diseases in blue, infectious diseases are in red, human-made disease in orange, and maternal and child related in green

After identifying the top ten causes of death per region, risk factors for each of these main twenty-four causes of death were searched and identified from UpToDate, a medical information database for clinicians of prevention protocols Twenty-five modifiable proximal risk factors were thus documented.

Interventions were selected for inclusion into packages based on their individual quality scores, effect estimates, and applicability of intervention. Interventions were prioritized as more applicable if they targeted the main cause of death (as opposed to a proximal risk factor), addressed the population at risk for the cause of death, and uniqueness (for implementation methodological breadth, multiple interventions with similar methods were not included in the same package). Table 2 shows a brief description of the interventions included and related citations.

А	Cardiovascular Disease
В	Prematurity and low birth weight
С	Ischemic heart disease
D	Cerebrovascular disease
Е	Trachea, bronchus, lung cancers
F	Chronic obstructive pulmonary disease
G	Diabetes
Н	Road traffic accidents
I	Hypertensive heart disease
J	HIV/AIDS
K	Neurodegenera- tive disorder
L	Self-inflicted injuries
М	Stomach cancer
N	Birth asphyxia and birth trauma
0	Colon and rectum cancers
Р	Inflammatory heart disease
Q	Diarrheal diseases
R	Hepatitis
S	Neonatal infections
Т	Renal disease
U	Violence
V	Congenital disease
W	Malaria
X	Tuberculosis

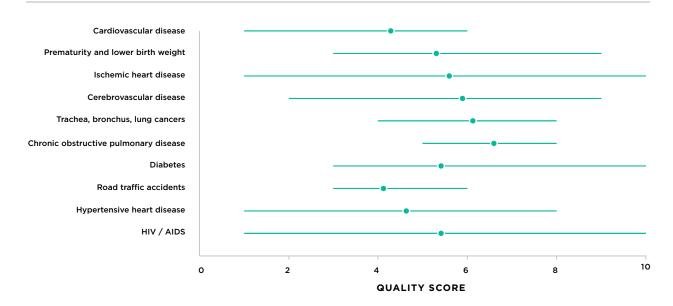


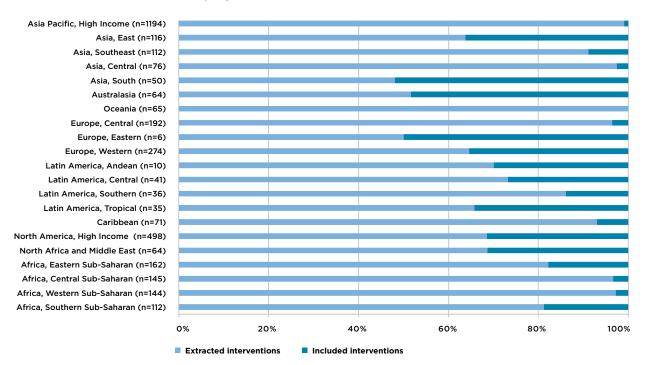
FIGURE 3. Mean intervention quality score for top 10 causes of death, globally

The above figure shows the mean quality score for selected interventions as a dot with the lines representing the range of quality scores included in the prevention packages addressing the top 10 causes of death, globally.

TABLE 2. Select Interventions per the	top 10 causes of death glo	obally	
TOP 10 CAUSES OF DEATH	INTERVENTIONS		
1. Cardiovascular disease	Metformin or intensive lifestyle change ¹⁴	Diet program (protein) ¹⁵	Lifestyle counseling ¹⁶
2. Prematurity and lower birth weight	Multiple micronutrient supplementation ¹⁷	Micronutrient supplementation, daily in healthy women ¹⁸	Mebendazole ¹⁹
3. Ischemic heart disease	Clopidogrel ²⁰	Exercise promotional campaign ²¹	Rehabilitation with family support ²²
4. Cerebrovascular disease	Weight-bearing exercise program ²³	Health belief model based motivation ²⁴	Tailored dietary advice and education ²⁵
5. Trachea, bronchus, lung cancers	Nurse consultation and self-help manual ²⁶	Motivational interviewing ²⁷	State cigarette taxes ²⁸
6. Chronic obstructive pulmonary disease	Azithromycin ²⁹	Tiotropium ³⁰	Smoking cessation, doctor consultation ³¹
7. Diabetes	Metformin ³²	Tailored dietary advice and education ³³	Pioglitazone ³⁴
8. Road traffic accidents	Driving education session ³⁵	Helmet promotion, cyclists ³⁶	Designated driver program ³⁷
9. Hypertensive heart disease	Familial risk assessment ³⁸	Nurse care management ³⁹	Losartan-based hypertensive treatment ⁴⁰
10. HIV/AIDS	Motivational interviewing ⁴¹	Motivational incentives ⁴²	Familial HIV risk reduction in adolescents ⁴³

The above table shows select interventions that were included in prevention packages along with their corresponding original citations. Interventions were selected based on their individual quality score, effect estimate, and applicability of intervention.





The above figure presents the percentage of interventions included in the final regional prevention protocol packages out of the total interventions, in that region, that were extracted and thoroughly reviewed.

The final primary prevention packages were created, by region, based on published interventions that addressed one of the top ten causes of death in that region. Table 3 presents the percentages of deaths without locally published intervention evidence by WHO region and main cause of death. In the final packages, interventions were included that were not studied within the region, when necessary, giving first priority to high quality interventions that were studied within the same WHO super-region, and if that was not possible, then identifying the most rigorous intervention for that cause of death that has been published, irrespective of the study sample region. Table 3 shows that 100% of the deaths attributed to the top ten causes of death in Central Asia (region 2) and Oceania (region 17) had no locally studied interventions identified in our process. Conversely Western Europe's primary prevention package included at least one intervention studied locally in each of the top ten causes of death except for trachea, bronchus, and lung disease, which accounted for 9% of the top ten causes of death.

	WF	IO RE	GIO	N																	
	1	2	3	4	5	6	7	8	9	10	11	12	13	14	15	16	17	18	19	20	2
Birth (newborn)		7%				20%	13%	3%			14%						9%			7%	59
CVD		32%	28%	19%	23%	25%	23%				15%	18%	24%	24%	26%		3%	7%	7%	9%	5
Cerebrovascular		10%		6%	12%				13%		5%	5%	8%							3%	
COPD		6%		13%	7%	7%	6%	6%	3%		11%	8%	13%	9%	8%		1%	8%	7%	7%	6
Colon & rectum					7%	3%											76%				
Congenital															5%			4%			5
Diabetes		3%				7%	9%	4%			9%	18%	8%	11%			3%	3%		6%	4
Diarrheal																		7%			
Renal											6%	6%					1%				
Hypertensive heart		5%					4%														
HIV/AIDS																		7%			6
Ischemic heart		20%			9%		11%	17%	25%		8%						2%				
Malaria																					14
Neurodegenerative						7%		4%	3%				5%			10%					
Neonatal infections				6%									9%								
Prematurity	10%	9%					16%					12%	5%				5%				
Road accidents		5%	7%	5%			5%		3%		9%	8%		9%			1%			3%	
Self-inflicted									4%			6%		5%							
Stomach cancer	4%																				
Trachea, bronchus, lung	9%	3%			5%	8%	4%	7%	3%	9%	4%		8%	6%	5%		1%				
Total missing	23%	100%	35%	50%	63%	77%	91%	41%	51%	9%	81%	81%	80%	64%	46%	10%	100%	36%	14%	36%	4

The above table shows the percentage of regional top ten deaths for which no published rigorous interventions were identified and thus included in the primary prevention packages. Specific notes on abbreviations: CVD = cardiovascular disease; COPD = chronic obstructive pulmonary disease; Prematurity includes low birth weight; WHO regional codes 1 = Asia Pacific, High Income; 2 = Asia, Central; 3 = Asia, East; 4 = Asia, South; 5 = Asia, Southeast; 6 = Australasia; 7 = Caribbean; 8 = Europe, Central; 9 = Europe, Eastern; 10 = Europe, Western; 11 = Latin America, Andean; 12 = Latin America, Central; 13 = Latin America, Southern; 14 = Latin America, Tropical; 15 = North Africa and Middle East; 16 = North America, High Income; 17 = Oceania; 18 = Sub-Saharan Africa, Central; 19 = Sub-Saharan Africa, Eastern; 20 = Sub-Saharan Africa, Southern; 21 = Sub-Saharan Africa, Western. Many regions were not missing any locally published interventions, for those, there will be a blank, thus each region will not necessarily have 10 entries.

Emerging from this work are calls to researchers and policymakers alike. For researchers, there were several important limitations to the primary prevention literature. First, as shown in Table 3, there are many common causes of death for which the research regarding primary prevention is thin. Further, we were unable to identify any interventions against top 10 causes of death in Oceania (651,368) or Central Asia (962,653). Second, the quality of existing prevention science literature is poor. Based on our quality scale rating (with a high score of 17), no identified studies scored higher than 10, meaning that most studies failed to meet even half of the quality benchmarks on which our scores were based. Third, in addition to the poor general quality of the literature, there was substantial heterogeneity in quality across disease and context.

The paucity of research about primary prevention in various contexts and for various causes of disease suggests a potential research equity challenge. The paucity of research in low-income contexts limits our capacity to intervene decisively in these contexts, where disease and death are more prevalent. This suggests that particular attention ought be paid to these contexts in the future. Furthermore, the substantial heterogeneity we observed reflects a poor penetration of rigorous research methods, particularly in low-income contexts. Finally, as prevention science is generally of limited quality, the rigor of prevention policy based thereon is limited. Therefore, prevention scientists would benefit from agreed upon, established, standards of rigor as well as consistent funding to support high quality research in this area.

For policymakers, nevertheless, this work does suggest that, although of limited quality in many contexts, there are important primary prevention interventions that have not penetrated adequately that stand to improve population health tremendously. For example, trachea, bronchus, and lung cancers remain an important cause of death globally, and in most of the WHO regions, specifically. Among the most efficacious interventions we found was a state cigarette tax. However, despite this, achieving cigarette taxes in low- and middle-income countries remains illusive. Hence, the limitations of the literature about primary prevention notwithstanding, there remain tremendous opportunities to reduce morbidity and mortality and to reap the social and economic consequences thereof through investment in efficacious primary prevention.

Digging deeper: A regional perspective | This document is organized by WHO region. Each subsequent chapter presents the specific details of the prevention packages identified for each region, based on their top ten causes of mortality. The chapters start with a brief regional overview identifying the countries within the region, specifies the top ten causes of death (including WHO mortality estimates), lists the top three interventions per cause of death, provides a graphic summary of the quality scores of those included interventions, and provides a succinct narrative description of each of the interventions that was published within the region. To be thorough, interventions without published data are at times presented in the regional package, however the specific descriptions of each intervention will only be detailed in the region for which it was studied.

Asia Pacific, High Income

WHO Region 1, High Income Asia Pacific, is part of the WHO super region High Income and consists of four countries: Brunei Darussalam, Japan, the Republic of Korea, and Singapore. We identified 12 unique efficacious locally-studied interventions in this prevention package, of which seven were conducted in Japan, 44-50 three in Republic of Korea, 51-53 and two were regional interventions. 54; 55 Quality scores ranged from 4 to 8 within this region.

Top 10 causes of death in 2013 (n= deaths)

- 1. Cardiovascular disease (n= 489,607)
- 2. Chronic obstructive pulmonary disease (n= 282,716)
- 3. Cerebrovascular disease (n= 238,605)
- 4. Prematurity and low birth weight (n=195,587)
- 5. Trachea, bronchus, lung cancers (n= 179,057)
- 6. Ischemic heart disease (n=159,312)
- 7. Diabetes (n=133,934)
- 8. Hypertensive heart disease (n= 97,205)
- 9. Self-inflicted injuries (n= 94624)
- 10. Stomach cancer (n= 81951)

TOP 10 CAUSES OF DEATH	INTERVENTIONS		
TOP TO CAUSES OF BEATH	INTERVENTIONS		
1. Cardiovascular disease	Lifestyle counseling and modification ⁴⁴	Metformin or intensive lifestyle change ¹⁴	Diet program (protein) ¹⁵
2. Chronic obstructive pulmonary disease	Proton pump inhibitor therapy ⁴⁵	Azithromycin ⁵⁶	Tiotropium ³⁰
3. Cerebrovascular disease	Lifestyle counseling and modification ⁴⁶	Health belief model based motivation ²⁴	Tailored dietary advice and education ²⁵
4. Prematurity and low birth weight	Micronutrient supplementation, daily in healthy women ¹⁸	Maternal tailored counseling sessions ⁵⁷	Cervical Pessary in short cervix cases 58
5. Trachea, bronchus, and lung cancers	Motivational interviewing ²⁷	Communities That Care program ⁵⁹	State cigarette taxes ²⁸
6. Ischemic heart disease	Cilostazol after DES implantation ⁵¹	Distal protection device ⁵²	Celecoxib ⁵³
7. Diabetes	Lifestyle intervention to prevent type II diabetes mellitus ⁴⁷	Metformin in obese children ³²	Tailored dietary advice and education ³³
8. Hypertensive heart disease	Proactive multifactorial intervention on CVD risk ⁵⁴	Proactive multifactorial intervention on CVD risk ⁵⁵	Familial risk assessment ³⁶
9. Self-inflicted injuries	Health education and depression screening ⁴⁹	Postcard message intervention after hospital-treated self- poisoning ⁶⁰	Psychotherapy after self- poisoning ⁶¹
10. Stomach Cancer	Early treatment of helicobacter pylori ⁶²	Counseling and medicinal eradication regimen ⁶³	Daily alltridum and selenium supplement ⁶⁴

ASIA PACIFIC, HIGH INCOME WHO REGION 1

CAUSES OF DEATH	INTERVENTION QUALITY SCORE											
	1	2	3	4	5	6	7	8	9	10		
Chronic obstructive pulmonary disease							1					
Cerebrovascular Disease							/	1				
Prematurity and low birth weight												
Trachea, bronchus, and lung cancers												
Ischemic Heart Disease						/	/					
Diabetes				/								
Hypertensive Heart Disease				1	✓							
Self-Inflicted Injuries					/							

Notes. Intervention color key: behavioral interventions are in orange, structural interventions in black, and therapeutic/medicinal are in green

Select efficacious intervention descriptions evaluated and published within region

Cardiovascular disease | One local protocol was effective at improving cardiovascular disease outcomes. It aimed to prevent new vascular events using a lifestyle intervention in patients with noncardioembolic mild ischemic stroke. The intervention group increased physical activity (p<0.001), decreased systolic blood pressure (p<0.001), and decreased salt intake (p = 0.018) by significantly more than the control group.

Chronic obstructive pulmonary disease I One protocol was effective in improving COPD related outcomes. In this randomized controlled trial, the intervention of proton pump inhibitor therapy in addition to conventional therapies among older, ex-smoker patients with COPD resulted in lower number of COPD exacerbations 0.34 ± 0.72 , compared to control group, 1.18 ± 1.40 (p<0.001) and the adjusted odds ratio (aOR) for having greater than or equal to one exacerbation a year in the PPI group was 0.23 (p = 0.004) compared to the control group. In the property of the control group.

Cerebrovascular disease | One protocol focused on the prevention of cerebrovascular disease through an educational and lifestyle intervention on physical activity. 46 Physical activity after 5 years of intervention was significantly higher in the intervention group than in the control group (p = 0.028), and the intervention group was associated with an approximately 40% significant risk reduction for stroke when adjusting for significant univariate correlates (p = 0.04). 46

Ischemic heart disease Three protocols were found efficacious in ischemic heart disease outcomes. $^{51-53}$ They assessed triple (aspirin, clopidogrel, and cilostazol) or dual (aspirin and clopidogrel) antiplatelet therapy in patients undergoing successful drug-eluting stent implantation, 51 primary angioplasty with distal protection (DP) group or angioplasty alone in acute myocardial infarction patients, 52 and celecoxib regimen with paclitaxel-eluting stent intervention in patients with angina pectoris or positive stress test and native coronary artery lesions. 53 Studies found 12 month myocardial infarction (hazard ratio (HR): 0.233, p = 0.0097) and stent thrombosis (HR = 0.136, p = 0.0036) significantly lower in triple therapy group, 51 after-angioplasty achievement of final thrombolysis in mycoardial infarction (TIMI) grade 3 and TIMI myocardial perfusion Grade 3 more frequent in DP group (p = 0.016), baseline and hyperemic average peak velocities significantly higher (p = 0.029 and p = 0.014) and hyperemic microvascular resistance indices significantly lower (p = 0.036) in DP group, and patients in DP group with more favorable phasic flow pattern (p = 0.035), 52 and mean in-stent late luminal loss lower in celecoxib group (0.26 mm, 95% confident interval (CI): 0.12-0.40) and frequency of secondary outcomes lower at 6 months in celecoxib group. 53

Diabetes | One efficacious protocol focused on alleviating the onset of diabetes through a lifestyle intervention among individuals in Japan with impaired glucose tolerance.⁴⁷ The study found that the incidence of the development of type II diabetes mellitus was significantly lower in the intervention group that in the usual care group (p = 0.04).⁴⁷

ASIA PACIFIC, HIGH INCOME WHO REGION 1

Hypertensive heart disease One protocol was effective in reducing risk of hypertensive heart disease. This randomized trial included an intervention that was a proactive multifactorial intervention (PMI) using single-pill amlodipine/atorvastatin among hypertensive patients. At week 52, mean absolute Framingham 10-year coronary heart disease risk was 12.5% in PMI group and 16.3% in the usual care group (p<0.001). Compared to the usual care group, the PMI group had greater change from baseline at week 52 for systolic blood pressure (-10% vs. -19.8%; p<0.001), diastolic blood pressure (-5.3% vs. -10.5%; p<0.001), total cholesterol (0.7% vs. -17.4%; p<0.001), and LDL cholesterol (2.7% vs. -25.6%; p<0.001). A sub-analysis of this protocol showed that PMI was more effective in reducing calculated coronary heart disease risk compared with usual care in individuals living in both Pacific Asian (-37.1% vs. -3.5%%, p<0.001) and non-Pacific Asian regions (-31.1% vs. -4.2%; p<0.001).

Self-inflicted injuries | One protocol was efficacious in preventing suicide amongst a population of elderly in rural Japan through depression screening, follow-up and health education. ⁴⁹ The intervention reduced the female risk of completing suicide by 70% (0.14-0.67; p = 0.003) with no change in risk for males. ⁴⁹

Prematurity and low birth weight, trachea, bronchus, and lung cancers, and stomach cancer had no rigorous and effective interventions published within this region.

Asia, Central

WHO Region 2, Central Asia, is part of the WHO super region Eastern Europe and Central Asia and consists of nine countries: Albania, Armenia, Azerbaijan, Georgia, Kyrgyzstan, Mongolia, Tajikistan, Turkmenistan, and Uzbekistan. There were no rigorous and effective interventions published within this region.

Top 10 causes of death in 2013 (deaths)

- 1. Cardiovascular disease (n= 310,827)
- 2. Ischemic heart disease (n= 187,984)
- 3. Cerebrovascular disease (n= 97,435)
- 4. Prematurity and low birth weight (n= 84,669)
- 5. Birth asphyxia and birth trauma (n= 64,432)
 6. Chronic obstructive pulmonary disease (n= 59,391)
- 7. Hypertensive heart disease (n= 50,354)
- 8. Road traffic accidents (n= 43,460)
- 9. Trachea, bronchus, lung cancers (n= 32,325)
- 10. Diabetes (n= 31,776)

TABLE 1. Top Three Interventions	per the Top 10 Causes of D	eath in Central Asia	
TOP 10 CAUSES OF DEATH	INTERVENTIONS		
1. Cardiovascular disease	Metformin and Intensive lifestyle change ¹⁴	Protein and glycemic control diet ¹⁵	Lifestyle counseling to obese groups ¹⁶
2. Ischemic heart disease	Oral antiplatelet therapy post percutaneous coronary intervention ²⁰	Promotional stair-climbing program ²¹	Rehabilitation with family support ²²
3. Cerebrovascular disease	Exercise to Enhance Mobility Post-stroke ²³	Health Belief Model Telephonic Intervention ²⁴	Tailored dietary advice and education ²⁵
4. Prematurity and low birth weight	Maternal Micronutrient Supplementation ⁶⁵	Maternal micronutrient supplementation, daily for healthy women ¹⁸	Mebendazole supplementation ¹⁹
5. Birth asphyxia and birth trauma	Performance-based payment of health care providers ⁶⁶	WHO Essential Newborn Care program ⁶⁷	Tranexamic Acid on Clopidogrel ⁶⁸
6. Chronic obstructive pulmonary disease	Azithromycin ⁵⁶	Tiotropium ³⁰	Smoking behavior intervention ³¹
7. Hypertensive heart disease	Family Healthware web- based tool ³⁸	Nurse care management ³⁹	Losartan ⁴⁰
8. Road traffic accidents	The Checkpoints Program ³⁵	"Skipper" Designated Driver Program ³⁷	Road safety education ⁶⁹
9. Trachea, bronchus, lung cancers	Motivational interviewing ²⁷	Communities That Care program ⁵⁹	State cigarette taxes ²⁸
10. Diabetes	Metformin in obese children ³²	Tailored dietary advice and education ³³	Diabetic smoking cessation program ⁷⁰

Notes. green = intervention was studied within WHO region; red = intervention was studied outside of region

There were no rigorous and effective interventions published within this region.

Asia, East

WHO Region 3, East Asia, is part of the WHO super region East Asia and Pacific and consists of the following countries: China (including Taiwan) and Democratic People's Republic of Korea. There were 17 locally studied efficacious interventions included in our package, of which nine were conducted in China, 31:68; 70-76 77; 78 two were conducted in Taiwan, 79; 80 two were conducted in multiple countries in the region. 54; 55 Quality scores ranged from 4 to 7 within this region.

Top 10 causes of death in 2013 (deaths)

- 1. Cardiovascular disease (n= 3,853,266)
- 2. Cerebrovascular disease (n=1,979,965)
- 3. Trachea, bronchus, lung cancers (n=1,524,945)
- 4. Ischemic heart disease (n=1,442,662)
- 5. Hypertensive heart disease (n=1,267,557)
- 6. Chronic obstructive pulmonary disease (n= 1,127,733)
- 7. Road traffic accidents (n= 925,426)
- 8. Diabetes (n= 539,603)
- Prematurity and low birth weight (n= 534,959)
- 10. Hepatitis (n= 492,521)

TABLE 1. Top Three Interventions per t	the Top 10 Causes of Dea	th in East Asia	
TOP 10 CAUSES OF DEATH	INTERVENTIONS		
1. Cardiovascular disease	Metformin and Intensive lifestyle change ¹⁴	Protein and glycemic control diet ¹⁵	Lifestyle counseling to obese groups ¹⁶
2. Cerebrovascular disease	Cardiac Rehabilitation Program ⁷²	Remote Ischemic Post- conditioning ⁷³	Pharmacist Drug education ⁷⁴
3. Trachea, bronchus, lung cancers	Smoking behavior intervention ³¹	Motivational interviewing ²⁷	Communities That Care program ⁵⁹
4. Ischemic heart disease	Xuezhikang ⁷⁹	Pharmacist Drug education ⁷⁴	Tranexamic Acid on Clopidogrel ⁶⁸
5. Hypertensive heart disease	Electronic follow-up system ⁷⁵	Proactive multifactorial intervention on CVD risk ⁵⁴	Proactive multifactorial intervention on CVD risk ⁵⁵
6. Chronic obstructive pulmonary disease	Practitioner education and smoking behavior ³¹	Integrated education, treatment and rehabilitation ⁷⁶	Azithromycin ⁵⁶
7. Road traffic accidents	Road safety and helmet promotion ⁸¹	The Checkpoints Program ³⁵	"Skipper" Designated Driver Program ³⁷
8. Diabetes	Diabetic smoking cessation program ⁷⁰	Integrated community management of diabetes ⁷⁷	Metformin in obese children ³²
9. Prematurity and low birth weight	In-hospital developmental care ⁸⁰	Maternal Micronutrient Supplementation ⁶⁵	Maternal micronutrient supplementation ¹⁸
10. Hepatitis	Intravenous HBIG administration ⁷⁸	Hepatitis B vaccination ⁷¹	Protein supplementation in Hepatitis-C patients ⁸²

ASIA, EAST WHO REGION 3

CAUSES OF DEATH	INTERVENTION QUALITY SCORE											
	1	2	3	4	5	6	7	8	9	10		
Cardiovascular disease												
Cerebrovascular disease					1		//					
Trachea, bronchus, lung cancers						1						
Ischemic heart disease				/			11					
Hypertensive heart disease				/	√ ✓							
Chronic obstructive pulmonary disease							/ /					
Road traffic accidents												
Diabetes					1		/					
Prematurity and low birth weight						1						
Hepatitis				1	/							

Notes. Intervention color key: behavioral interventions are in orange, structural interventions in black, and therapeutic/medicinal are in green

Select efficacious intervention descriptions evaluated and published within region

Cerebrovascular disease | Three protocols focused on the prevention of cerebrovascular disease through improvement of risk factors such as blood pressure and serum lipids.⁷²⁻⁷⁴ The first protocol examined the effect of a nurse-led cardiac rehabilitation program on health behaviors and cardiac physiological risk parameters and found that compared to the control group, the intervention group performed significantly better in walking (p<0.001), step II diet adherence (p<0.001), and medication adherence (p=0.029); experienced a greater reduction in serum lipids including triglyceride (p=0.029)= 0.008), total cholesterol (p<0.001), and low-density lipoprotein (p<0.001); and had significantly better control of systolic (p = 0.021) and diastolic blood pressure (p = 0.030) at three months, with the majority of these impacts maintained at 6 months. 72 A second protocol determined the cardio-protective effect of remote ischemic post-conditioning on children undergoing cardiac surgery.73 Compared with the control group, the postoperative levels of cTnI (p = 0.037) and CK-MB (p = 0.046) were significantly reduced in the intervention group. The MAP was higher (p = 0.008) and intensive care unit stay (36.87 hours vs. 60.57 hours, p = 0.006) and postoperative hospital stay (8.56 days vs. 10.06 days, p = 0.048) were significantly shorter in the intervention group than in the control group.73 The third protocol examined the effect of a pharmacist intervention on the control of modifiable risk factors in ischemic stroke outpatients.74 At baseline, 43% of the control group and 40% of the intervention group had adequate blood pressure control (p = 0.64), 27% and 13% respectively had adequate lipid control (p = 0.09), and 36% and 21% respectively had adequate glucose control (p = 0.15). ⁷⁴ Post-intervention, the corresponding proportions were for BP 43% vs. 83% (P < 0.001), lipid 27% vs. 40% (p = 0.16) and glucose 46% vs. 35% (p = 0.40).⁷⁴

Trachea, bronchus, lung cancers One intervention efficaciously reduced smoking prevalence in order to prevent trachea, bronchus, and lung cancers. This protocol focused on behavioral smoking-cessation counseling. Study participants were Chinese COPD patients who identified as smokers during the start of the study period. This protocol was a randomized control trial with one group receiving a behavioral intervention and another group receiving usual care. Self-reported smoking abstinence prevalence was significantly higher from 24 to 30 months of study follow-up in the intervention group as compared to the control group (p<0.001).

Ischemic heart disease | Three protocols were found efficacious in ischemic heart disease related outcomes. ^{68; 74;} Studies examined lipid-lowering therapy with xuezhikang in patients with coronary heart disease aged 65 and older through randomized, double-blind, placebo-controlled trial, ⁷⁹ management of modifiable risk factors in a group of ischemic stroke outpatients in a randomized controlled study, ⁷⁴ and clopidogrel bisulfate and tranexamic acid in patients

ASIA, EAST WHO REGION 3

receiving coronary artery bypass grafting (CABG) especially exposed to antiplatelet agents in a multicenter randomized and blinded trial. Results found xuezhikang therapy reduced incidence of coronary events 36.9% (p = 0.001), death from coronary heart disease 31.0% (p = 0.04), all-cause mortality 31.9% (p = 0.01), stroke 44.1% (p = 0.04) and need for percutaneous coronary intervention or coronary artery bypass graft 48.6% (p = 0.07) and malignancies (p = 0.03)⁷⁹, increased proportion of adequate control of BP (p = 0.00), lipid (p = 0.16) and flucose (p = 0.40)⁷⁴, and transexamic acid to reduce blood loss (-278 mL, 95% CI: -380 to -176; p<0.001), major bleeding (RD=-19.5, 95% CI: -27.7 to -11.4; p<0.001), volume of red blood cells transfused (mean difference (MD) = -2.58 U, 95% CI: -3.61 to -1.55; p<0.001) and red blood cell transfusion exposure (risk difference (RD) = -18.9, 95% CI: -26.4 to -11.4; p<0.001).

Hypertensive heart disease Three randomized trial protocols were effective in reducing risk of hypertensive heart disease. Interventions included a proactive multifactorial intervention (PMI) using single-pill amlodipine/atorvastatin among hypertensive patients $^{54;55}$ and an electronic follow-up system to promote secondary prevention of coronary heart disease among individuals who underwent percutaneous coronary intervention. Fesults include mean absolute Framingham 10-year coronary heart disease risk at week 52 of 12.5% in PMI group and 16.3% in the usual care group (p<0.001), greater reduction in calculated coronary heart disease risk compared with usual care in both hypertensive patients living in Pacific Asian (-37.1% vs. -3.5%, p<0.001) and non-Pacific Asian regions (-31.1% vs. -4.2%; p<0.001), are change from baseline at week 52 in PMI group compared to the usual care group for systolic blood pressure (-19.8% vs. -10%; p<0.001), and an intervention group fairing better than the control group in total cholesterol (-25.6% vs. 2.7%; p<0.001), and the intervention group fairing better than the control group in total cholesterol levels (3.76 vs. 3.99; p=0.002), systolic blood pressure (135.71 vs. 142.41; p=0.0001), and low-density lipoprotein cholesterol (2.42 vs. 2.72; p=0.0001) at 1 year of follow-up.

Chronic obstructive pulmonary disease (COPD) Two protocols, both randomized controlled trials, were effective in improving COPD related outcomes. The interventions included a behavioral intervention in which general practitioners oversaw and advised patients with COPD registering in their healthcare centers to quit smoking and a community based integrated intervention that included systematic health education, intensive and individualized intervention, treatment, and rehabilitation for early prevention and management of COPD. Results included higher rates of abstinence from smoking (46.4% vs. 3.4%, p<0.001) and higher rates of smoking cessation (21% vs. 8%, p<0.004) in intervention group compared to control group, lower annual rate of decline in forced expiratory rate in one second (FEV1) in the intervention group compared to the control group, with an adjusted difference of 19 ml/year and 0.9% of predicted values (all p<0.05), and lower cumulative death rates from all causes (1% vs. 3%, p<0.009) in the intervention community than in the control community.

Diabetes | There were two efficacious protocols aimed at the prevention of diabetes. $^{70:77}$ One study focused on a culturally sensitive, diabetic specific smoking cessation intervention which resulted in significantly higher odds for quitting smoking as compared to an intervention group that only received a regular smoking intervention (odds ratio (OR) = 8.4, 95% CI = 4.1-17.1; p<0.001). On Another study displayed the effectiveness of a CCM framework (Chronic Care Model) in terms of glycemic control and diabetes management for adults over the age of 20 in a low-to-middle income country (OR for HbAlc = 6.0, 95% CI = 2.4-15.1; p<0.001).

Prematurity and low birth weight | There was one protocol that had an effect on neonatal morbidity, growth, and development. 80 The intervention aimed to see how effective in-hospital developmental care was among preterm infants with very low birth weight and found that the intervention groups had lower incidences of stage II-III retinopathy (OR = 0.34, p = 0.01) and feeding desaturation (OR = 0.32, p = 0.05). 80

Hepatitis | There were two efficacious interventions that focused on the prevention of hepatitis. $^{71;78}$ One intervention administered an intravenous Hepatitis B immune globulin (HBIG) to pregnant women, which resulted in newborns in the intervention group having significantly lower rates of Hepatitis B in umbilical cord blood (21.4%, p<0.01). Another intervention administered a neonatal hepatitis B vaccination in order to measure the efficacy on liver cancer and other liver diseases. In this study, newborns in China were given the vaccination, and the incidence rate of infant fulminant hepatitis was significantly lower in the intervention group as compared to the control group with efficacies of 69% (95% CI for hepatitis: 34%-85%; p = 0.0024).

Cardiovascular disease and road traffic accidents had no rigorous and effective interventions published within this region.

Asia, South

WHO Region 4, South Asia, is part of the WHO super region South Asia and consists of the following six countries: Afghanistan, Bangladesh, Bhutan, India, Nepal, and Pakistan. There were 13 efficacious interventions included in our package, of which nine were conducted in India, 70; 83-90 one in Bangladesh, 91 one in Nepal, 92 and two in Pakistan. 93; 94 Quality scores ranged from 4 to 7 within this region.

Top 10 causes of death in 2013 (deaths)

- 1. Prematurity and low birth weight (n= 4,370,233)
- 2. Cardiovascular disease (n= 3,495,478)
- 3. Chronic obstructive pulmonary disease (n= 2,375,455)
- 4. Ischemic heart disease (n=1,883,212)
- 5. Trachea, bronchus, lung cancers (n= 1,165,681)
- 6. Neonatal infections (n=1,108,918)
- 7. Cerebrovascular disease (n=1,027,755)
- 8. Road traffic accidents (n= 983,736)
- 9. Diabetes (n= 928,676)
- 10. HIV/AIDS (n=712,589)

TABLE 1. Top Three Interventions per t	he Top 10 Causes of Deat	th in South Asia	
TOP 10 CAUSES OF DEATH	INTERVENTIONS		
Prematurity and low birth weight	Labetalol or methyldopa, standard care ⁸³	Maternal micronutrient supplementation ⁸⁴	Home -based neonatal care ⁸⁵
2. Cardiovascular disease	Metformin and Intensive lifestyle change ¹⁴	Protein and glycemic control diet ¹⁵	Lifestyle counseling to obese groups ¹⁶
3. Chronic obstructive pulmonary disease	Azithromycin ⁵⁶	Tiotropium ³⁰	Smoking behavior intervention ³¹
4. Ischemic heart disease	Polypill to reduce Cardiovascular Disease ⁸⁶	Oral antiplatelet therapy post percutaneous coronary intervention ²⁰	Promotional stair- climbing program ²¹
5. Trachea, bronchus, lung cancers	Rural community-based smoking cessation ⁸⁷	Motivational interviewing ²⁷	Communities That Care program ⁵⁹
6. Neonatal infections	Trained birthing assistant-based intervention ⁹³	Chlorhexidine or soap and sanitary education ⁹²	Sunflower seed oil or Aquaphor on nosocomial infections in newborns ⁹¹
7. Cerebrovascular disease	Community-based lifestyle intervention ⁹⁴	Exercise to Enhance Mobility Post-stroke ²³	Health Belief Model Telephonic Intervention ²⁴
8. Road traffic accidents	The Checkpoints Program ³⁵	"Skipper" Designated Driver Program ³⁷	Road safety education
9. Diabetes	Diabetic smoking cessation program ⁷⁰	Metformin in obese children ³²	Tailored dietary advice and education ³³
10. HIV/AIDS	Frontiers Prevention Project ⁸⁸	HIV prevention in truck drivers ⁸⁹	HIV prevention education in RHANI wives ⁹⁰

ASIA, SOUTH WHO REGION 4

TABLE 2. Intervention quality score	aistribt	ation by	causes	oi ueati	ı, Joulii	Asia						
CAUSES OF DEATH	INTERVENTION QUALITY SCORE											
	1	2	3	4	5	6	7	8	9	10		
Prematurity and low birth weight				✓		11						
Cardiovascular disease												
Chronic obstructive pulmonary disease												
Ischemic heart disease						1						
Trachea, bronchus, lung cancers						/						
Neonatal infections								///				
Cerebrovascular disease							1					
Road traffic accidents												
Diabetes							/					
HIV/AIDS					/							

Notes. Intervention color key: behavioral interventions are in orange, structural interventions in black, and therapeutic/medicinal are in green

Select efficacious intervention descriptions evaluated and published within region

Prematurity and low birth weight There were three efficacious protocols aimed at alleviating prematurity and low birth weight. Sa-85 In one study, pregnant women were given either labetalol or methyldopa as well as standard care in order to reduce pregnancy-induced hypertension, which is associated with adverse fetal outcomes. The antihypertensive therapy proved to be significantly effective in reducing rates of severe pregnancy-induced hypertension (p = 0.005) and having lower incidence of adverse perinatal events (p = 0.016). Another efficacious intervention gave undernourished pregnant women a multi-micronutrient supplement in a randomized, double-blind experiment, which resulted in heavier infants in the intervention group as well as a decline in the incidence of low birth weight compared to the control group (p = 0.006). A home-based neonatal care intervention was also found effective among villages in India where the incidence and burden of both infectious and care-related neonatal morbidities were reduced by almost half as compared to a historical control group (p < 0.001). For the prematurity and low birth weight compared to a historical control group (p < 0.001).

Ischemic heart disease One protocol was efficacious in reducing systolic blood pressure and LDL-cholesterol as risk factors for cardiovascular disease⁸⁶. A randomized, double-blind placebo-controlled trial of a polypill (aspirin 75mg, lisinopril 10mg, hydrochlorothiazide 12.5mg, and simvastatin 20mg) in patients with an estimated 5-year cardiovascular disease risk over 7.5% found polypill treatment to reduce systolic blood pressure by 9.9 (95% CI: 7.7-12.1) mmHG and LDL-cholesterol by 0.8 (95% CI: 0.6-0.9) mmol/L, but with an excess of side effects known to component medicines (58% vs. 42%, p = 0.001).⁸⁶

Trachea, bronchus, lung cancers One intervention efficaciously reduced smoking prevalence in order to prevent trachea, bronchus, and lung cancers. The protocol focused on in-person interviews and phone counseling with the goal of smoking cessation. Study participants were middle-aged male community residents in India. The protocol was a randomized control trial. Self-reported smoking abstinence prevalence was significantly higher in the intervention group as compared to the control group (relative risk (RR): 1.85 with 95% CI of 1.05 to 3.25; p<0.05).

Neonatal infections Three protocols focused on the prevention of neonatal infections through topical treatments. Two of the interventions aimed to successfully prevent omphalitis and neonatal mortality through providing chlorhexidine as an umbilical cord-care regimen. $^{92;\,93}$ In newborn babies delivered in Pakistan, there was a significant reduction in risk of omphalitis (RR = 0.58, p = 0.002) and in infants enrolled within 24 hours of birth in a study in Nepal, mortality was significantly reduced by 34% (95% CI: 0.46-0.95) in those that received the chlorhexidine intervention. $^{92;\,93}$ A third successful intervention included a daily massage of sunflower seed oil for infants born before week 33 of gestation, which resulted in infants that were 41% less likely to develop nosocomial infections (p = 0.032). 91

ASIA, SOUTH WHO REGION 4

Cerebrovascular disease One protocol focused on the prevention of cerebrovascular disease through using a community based lifestyle intervention for blood pressure. Participants were children and young adults aged 5-39 in a developing country setting. The intervention consisted of three monthly family based home health education sessions developed by lay health workers and was found to ameliorate the usual increase in blood pressure with age. The systolic pressure increased by 1.5 mmHg in the control group and by 0.1 mmHg in the home health education group (p = 0.02). The diastolic blood pressure increased by 1.5 mmHg more in the control group than in the intervention group (p = 0.002).

Diabetes | One efficacious study focused on a culturally sensitive, diabetic specific smoking cessation intervention which resulted in significantly higher odds for quitting smoking as compared to an intervention group that only received a regular smoking intervention (OR=8.4, 95% CI = 4.1-17.1; p<0.001).

HIV/AIDS Three protocols focused on the prevention of HIV by improvement in HIV risk factors. $^{88-90}$ Interventions ranged from safe sex motivational counseling $^{89;90}$ to a community-focused behavioral intervention (including condom programs and structural interventions). 88 Study participants included men who have sex with men, 88 female sex workers, 89 and wives at risk for HIV. 90 Two out of the three interventions used an RCT study design $^{89;90}$ while one intervention employed a two-point cross-sectional study design using a historic control group. 88 As compared to the control group, intervention participants reported more frequent condom use (p<0.05 for female sex workers 88 ; p<0.001 89 ; p=0.01 90), lower STI sero-positivity (syphilis among MSM: p<0.001 89), and fewer total non-marital sexual partners (p<0.001).

Cardiovascular disease, chronic obstructive pulmonary disease, and road traffic accidents had no rigorous and effective interventions published within this region.

Asia, Southeast

WHO Region 5, Southeast Asia, is part of the WHO super region East Asia and Pacific and consists of the following 11 countries: Cambodia, Indonesia, Lao People's Democratic Republic, Malaysia, Maldives, Myanmar, Philippines, Sri Lanka, Thailand, and Timor-Leste. There were seven unique local efficacious interventions included in our package, of which two were conducted in Vietnam, 95; two in the Asia Pacific region, 54;55 one in Indonesia, 65 one in Philippines, 77 and one in Lao People's Democratic Republic. 81 Quality scores ranged from 3 to 9 within this region.

Top 10 causes of death in 2013 (deaths)

- 1. Cardiovascular disease (n=1,338,972)
- 2. Prematurity and low birth weight (n= 941,120)
- 3. Cerebrovascular disease (n= 666,750)
- 4. Ischemic heart disease (n= 509,097)
- 5. Diabetes (n= 495,065)
- 6. Chronic obstructive pulmonary disease (n= 404,074)
- 7. Colon and rectum cancers (n= 373,106)
- 8. Road traffic accidents (n= 350,406)
- 9. Hypertensive heart disease (n= 340,969)
- 10. Trachea, bronchus, lung cancers (n=279,800)

TOP 10 CAUSES OF DEATH	INTERVENTIONS		
1. Cardiovascular disease	Metformin and Intensive lifestyle change ¹⁴	Protein and glycemic control diet ¹⁵	Lifestyle counseling to obese groups ¹⁶
2. Prematurity and low birth weight	Maternal Nutrient Supplementation ⁶⁵	Pregnancy Deworming and iron-folate supplementation ⁹⁵	Micronutrient Supplementation ⁹⁶
3. Cerebrovascular disease	Proactive multifactorial intervention on CVD risk ⁵⁴	Proactive multifactorial intervention on CVD risk ⁵⁵	Exercise to Enhance Mobility Post-stroke ²³
4. Ischemic heart disease	Distal Protection Device ⁵²	Celecoxib ⁵³	Oral antiplatelet therapy post percutaneous coronary intervention ²⁰
5. Diabetes	Integrated community management of diabetes ⁷⁷	Metformin in obese children ³²	Tailored dietary advice and education ³³
6. Chronic obstructive pulmonary disease	Practitioner education and smoking behavior ³¹	Integrated education, treatment and rehabilitation ⁷⁶	Azithromycin ⁵⁶
7. Colon and rectum cancers	Flexible sigmoidoscopy screening ⁹⁷	Aspirin in cancer prevention ⁹⁸	Telephone counseling and screening ⁹⁹
8. Road traffic accidents	Road safety and helmet promotion ⁸¹	The Checkpoints Program ³⁵	"Skipper" Designated Driver Program ³⁷
9. Hypertensive heart disease	Proactive multifactorial intervention on CVD risk ⁵⁴	Proactive multifactorial intervention on CVD risk ⁵⁵	Electronic follow-up nursing care system for coronary patients ⁷⁵
10. Trachea, bronchus, lung cancers	Smoking behavior intervention ³¹	Motivational interviewing ²⁷	Communities That Care program ¹⁰⁸

ASIA, SOUTHEAST WHO REGION 5

TABLE 2. Intervention quality score distribution by causes of death; Southeast Asia											
CAUSES OF DEATH	INTERVENTION QUALITY SCORE										
	1	2	3	4	5	6	7	8	9	10	
Cardiovascular disease											
Prematurity and low birth weight				1					11		
Cerebrovascular disease				1	✓						
Ischemic heart disease											
Diabetes					1						
Chronic obstructive pulmonary disease											
Colon and rectum cancers											
Road traffic accidents			/								
Hypertensive heart disease				1	1						
Trachea, bronchus, lung cancers											

Notes. Intervention color key: behavioral interventions are in orange, structural interventions in black, and therapeutic/medicinal are in green

Select efficacious intervention descriptions evaluated and published within region

Prematurity and low birth weight Three protocols focused primarily on nutrient supplementation for pregnant women in order to alleviate prematurity and low birth weight. $^{65; 95; 96}$ In one study, a double-blind cluster-randomized trial was conducted where Indonesian pregnant women were given nutrient supplementation and resulted in an 18% reduction in early infant mortality in the intervention group (p = 0.010). Another study showed that infants had a higher birth weight (p < 0.001) after women of reproductive age in Vietnam were given a monthly deworming and weekly iron-folic acid supplementation. An efficacious intervention in Vietnam also showed the effectiveness of multiple micronutrient supplementation during pregnancy. In this study, the mean birth weight of infants was significantly higher in the intervention group, which received multiple micronutrients, as compared to the control group, which only received iron-folic acid supplements (p < 0.05). 96

Cerebrovascular disease | Two randomized trial protocols focused on the prevention of cerebrovascular disease, addressing cardiovascular risk factors. $^{54;55}$ Intervention subjects were hypertensive patients. Interventions included a proactive multifactorial intervention (PMI) using single-pill amlodipine/atorvastatin among hypertensive patients. $^{54;55}$ Results include mean absolute Framingham 10-year coronary heart disease risk at week 52 of 12.5% in PMI group and 16.3% in the usual care group (p<0.001), 55 greater reduction in calculated coronary heart disease risk compared with usual care in both hypertensive patients living in Pacific Asian (-37.1% vs. -3.5%%, p<0.001) and non-Pacific Asian regions (-31.1% vs. -4.2%; p<0.001), 54 greater change from baseline at week 52 in PMI group compared to the usual care group for systolic blood pressure (-19.8% vs. -10%; p<0.001), 55 diastolic blood pressure (-10.5% vs. -5.3%; p<0.001), 55 total cholesterol (-17.4% vs. 0,7%; p<0.001), 55 as well as LDL cholesterol (-25.6% vs. 2.7%; p<0.001).

Diabetes One efficacious study displayed the effectiveness of a Chronic Care Model framework in terms of glycemic control and diabetes management for adults over the age of 20 in a low-to-middle income country (OR for HbA1c = 6.0, 95% CI = 2.4-15.1; p<0.001).

Road traffic accidents One protocol was efficacious in increasing preventive measures to decrease road traffic injuries. The intervention focused on road safety days promoting helmet usage, including safety videos, speeches, paper educational materials, a coconut helmet safety demonstration, and a street march. The study population was Northwest Laos hospital staff, traffic police, and general road traffic users. This protocol used observational longitudinal design with a historic control group from before the implementation of the road safety days. Results ranged from reductions in severe road traffic injuries (p = 0.0001) to increased motorcycle helmet usage (p = 0.0001).

ASIA, SOUTHEAST WHO REGION 5

Hypertensive heart disease Two randomized trial protocols were effective in reducing risk of hypertensive heart disease. Interventions included a proactive multifactorial intervention (PMI) using single-pill amlodipine/atorvastatin among hypertensive patients. ^{54,55} Results include mean absolute Framingham 10-year coronary heart disease risk at week 52 of 12.5% in PMI group and 16.3% in the usual care group (p<0.001), ⁵⁵ greater reduction in calculated coronary heart disease risk compared with usual care in both hypertensive patients living in Pacific Asian (-37.1% vs. -3.5%%, p<0.001) and non-Pacific Asian regions (-31.1% vs. -4.2%; p<0.001), ⁵⁴ greater change from baseline at week 52 in PMI group compared to the usual care group for systolic blood pressure (-19.8% vs. -10%; p<0.001), ⁵⁵ diastolic blood pressure (-10.5% vs. -5.3%; p<0.001), ⁵⁵ total cholesterol (-17.4% vs. 0,7%; p<0.001), ⁵⁵ as well as LDL cholesterol (-25.6% vs. 2.7%; p<0.001).

Cardiovascular disease, ischemic heart disease, chronic obstructive pulmonary disease, colon and rectum cancers, and trachea, bronchus, and lung cancers had no rigorous and effective interventions published within this region.

Australasia

WHO Region 6, Australasia, is part of the WHO super region High Income and consists of the following two countries: Australia and New Zealand. There were seven unique local efficacious interventions included in our package, of which six were conducted in Australia $^{23;100\cdot104}$ and three in New Zealand. $^{100;101;105}$ Quality scores ranged from 4 to 9 within this region.

Top 10 causes of death in 2013 (deaths)

- . Cardiovascular disease (n= 66,371)
- 2. Birth asphyxia and birth trauma (n= 52,676)
- 3. Ischemic heart disease (n= 35,608)
- 4. Trachea, bronchus, lung cancers (n= 21,400)
- 5. Diabetes (n= 19,321)
- 6. Neurodegenerative disorder (n= 18,393)
- 7. Chronic obstructive pulmonary disease (n= 18,372)
- 8. Cerebrovascular disease (n=17,534)
- 9. Prematurity and low birth weight (n= 8,007)
- 10. Colon and rectum cancers (n=7,791)

TABLE 1. Top Three Interventions per t	he Top 10 Causes of Dea	th in Australasia	
TOP 10 CAUSES OF DEATH	INTERVENTIONS		
1. Cardiovascular disease	Metformin and Intensive lifestyle change ¹⁴	Protein and glycemic control diet ¹⁵	Lifestyle counseling to obese groups ¹⁶
2. Birth asphyxia and birth trauma	Performance-based payment of health care providers ⁶⁶	WHO Essential Newborn Care program ⁶⁷	Tranexamic Acid on Clopidogrel ⁶⁸
3. Ischemic heart disease	Pravastatin Therapy ¹⁰¹	CHOICE ¹⁰²	Polypill to reduce Cardiovascular Disease ⁸⁶
4. Trachea, bronchus, lung cancers	Motivational interviewing ²⁷	Communities That Care program ⁵⁹	State cigarette taxes ²⁸
5. Diabetes	Metformin in obese children ³²	Tailored dietary advice and education ³³	Diabetes lifestyle prevention program ¹⁰⁶
6. Neurodegenerative disorder	Liquid flavanol consumption ¹⁰⁷		
7. Chronic obstructive pulmonary disease	Azithromycin ⁵⁶	Tiotropium ³⁰	Individually-tailored integrated care ¹⁰⁸
8. Cerebrovascular disease	Exercise to Enhance Mobility Post-stroke ²³	8-week exercise program ¹⁰⁵	Health Belief Model Telephonic Intervention ²⁴
9. Prematurity and low birth weight	Long-term Preterm intervention ¹⁰³	Heparin and aspirin ¹⁰⁴	Maternal micronutrient supplementation ¹⁸
10. Colon and rectum cancers	Flexible sigmoidoscopy screening ⁹⁷	Aspirin in cancer prevention ⁹⁸	Telephone counseling and screening ⁹⁹

AUSTRALASIA WHO REGION 6

TABLE 2. Intervention quality score	distribut	ion by o	auses c	f death;	Austra	lasia					
CAUSES OF DEATH	INTERVENTION QUALITY SCORE										
	1	2	3	4	5	6	7	8	9	10	
Cardiovascular disease											
Birth asphyxia and birth trauma											
Ischemic heart disease						1	/		1		
Trachea, bronchus, lung cancers											
Diabetes											
Neurodegenerative disorder											
Chronic obstructive pulmonary disease											
Cerebrovascular disease				/					1		
Prematurity and low birth weight						✓✓					
Colon and rectum cancers											

Notes. Intervention color key: behavioral interventions are in orange, structural interventions in black, and therapeutic/medicinal are in green

Select efficacious intervention descriptions evaluated and published within region

Ischemic heart disease Three protocols were efficacious in reducing ischemic heart disease events and/or risk factor outcomes. $^{86;101;102}$ Studies examined the Long-Term Intervention with Pravastatin in Ischemic Disease (LIPID) and effects of pravastatin therapy through controlled-trial in LIPID patients with diabetes and patients with impaired fasting glucose (IFG), 101 a randomized controlled trial of the Choice of Health Options In prevention of Cardiovascular Events (CHOICE) program on cardiovascular risk factors (clinic visit plus telephone support, mandatory cholesterol lowering and tailored preferential risk modification) in acute coronary syndrome survivors, 102 and a randomized, double-blind placebo-controlled trial of a polypill (aspirin 75mg, lisinopril 10mg, hydrochlorothiazide 12.5mg, and simvastatin 20mg) in patients with an estimated 5-year cardiovascular disease risk over 7.5%. 86 Studies found pravastatin therapy reduced risk of major CHD event from 15.9 to 12.3% (p<0.001) and 19% in diabetic group (p = 0.11), reduced risk of any cardiovascular event by 21% (p<0.008) in diabetes group and 26% (p = 0.003) in the IFG group, reduced risk of stroke by 39% (p = 0.02) and by 42% (p = 0.09) in IFG group, 101 12 month significantly better risk factor levels in CHOICE group vs. controls for total cholesterol (4.0 vs. 4.7 mmol/L, p<0.001), systolic blood pressure (131.6 vs. 143.9 mmHg, p<0.001), body mass index (28.9 vs. 31.2 kg/ 20 m², 20 = 0.025) and physical activity and better knowledge of risk factor targets, 102 and found polypill treatment to reduce systolic blood pressure by 9.9 (95% CI: 7.7-12.1) mmHG and LDL-cholesterol by 0.8 (95% CI: 0.6-0.9) mmol/L, but with an excess of side effects known to component medicines (58% vs. 42%, p = 0.001) 86 .

Cerebrovascular disease Two protocols used exercise programs to target risk factors related to cerebrovascular disease and to enhance mobility and prevent falls after stroke. $^{23;105}$ Subjects for the first intervention were transient ischemic attack patients. 105 After an 8-week exercise program, individuals randomized to the exercise condition experienced a significantly greater reduction in resting heart rate (-5.4), systolic blood pressure (-6.7), and diastolic blood pressure (-2.8) (all p<0.05). 105 Subjects for the second intervention were community-dwelling people who had suffered one or more strokes. 23 The experimental group (EG) received a program aimed to improve walking, prevent falls, and increase physical activity. 23 At 12 months, the EG walked 34 m further in 6 minutes (p<0.001) and 0.07 m/s faster over 10 m (p = 0.03) than the control group. 23

AUSTRALASIA WHO REGION 6

Prematurity and low birth weight | Two protocols were effective in reducing prematurity and low birth weight outcomes. $^{103;104}$ One protocol focused on the benefits of home-based preventive care for infants that were born prematurely as well as their caregivers. 103 The study showed that long-term, caregivers have less anxiety from the intervention group (p = 0.01) and the pre-term infants in the intervention group also show reduced internalizing behaviors (p = 0.02). 103 Another study indicated that giving low-molecular-weight heparin and aspirin to pregnant women at less than 12 weeks gestation reduced recurrent hypertensive disorders (p = 0.012). 104

Cardiovascular disease, birth asphyxia and birth trauma, trachea, bronchus, and lung cancers, diabetes, neurodegenerative disorder, chronic obstructive pulmonary disease, and colon and rectum cancers had no rigorous and effective interventions published within this region.

Caribbean

WHO Region 7, Caribbean, is part of the WHO super region Latin America and Caribbean and consists of the following countries: Antiguea and Barbuda, Bahamas, Barbados, Belize, Cuba, Dominica, Dominican Republic, Grenada, Guyana, Haiti, Jamaica, Saint Lucia, Saint Vincent and the Grenadine, Suriname, and Trinidad and Tobago. There were two local efficacious interventions included in our package, all of which were regional interventions. ^{61,62} Quality scores ranged from 4 to 5 within this region.

Top 10 causes of death in 2013 (deaths)

- 1. Cardiovascular disease (n= 101,014)
- 2. Prematurity and low birth weight (n= 71,309)
- 3. Birth asphyxia and birth trauma (n= 56,673)
- 4. Ischemic heart disease (n= 48,806)
- 5. Diabetes (n= 40,268)
- 6. Cerebrovascular disease (n= 35,605)
- 7. Chronic obstructive pulmonary disease (n= 27,413)
- 8. Road traffic accidents (n= 22,438)
- 9. Hypertensive heart disease (n=16,834)
- 10. Trachea, bronchus, lung cancers (n=15,400)

TABLE 1. Top Three Interventions per t	he Top 10 Causes of Deat	h in Caribbean	
TOP 10 CAUSES OF DEATH	INTERVENTIONS		
1. Cardiovascular disease	Metformin and Intensive lifestyle change ¹⁴	Protein and glycemic control diet ¹⁵	Lifestyle counseling to obese groups ¹⁶
2. Prematurity and low birth weight	Mebendazole supplementation ¹⁹	Maternal Micronutrient Supplementation ⁶⁵	Maternal micronutrient supplementation, daily in healthy women ¹⁸
3. Birth asphyxia and birth trauma	Performance-based payment of health care providers ⁶⁶	WHO Essential Newborn Care program ⁶⁷	Tranexamic Acid on Clopidogrel ⁶⁸
4. Ischemic heart disease	Cardiopulmonary rehabilitation ¹⁰⁹	Comprehensive smoking ban ¹¹⁰	Oral antiplatelet therapy post percutaneous coronary intervention ²⁰
5. Diabetes	Metformin in obese children ³²	Tailored dietary advice and education ³³	Diabetic smoking cessation program ⁷⁰
6. Cerebrovascular disease	Proactive multifactorial intervention on CVD risk ⁵⁴	Proactive multifactorial intervention on CVD risk ⁵⁵	Exercise to Enhance Mobility Post-stroke ²³
7. Chronic obstructive pulmonary disease	Azithromycin ⁵⁶	Tiotropium ³⁰	Smoking behavior intervention 31
8. Road traffic accidents	The Checkpoints Program ³⁵	"Skipper" Designated Driver Program ³⁷	Road safety education ⁶⁹
9. Hypertensive heart disease	Proactive multifactorial intervention on CVD risk ⁵⁴	Proactive multifactorial intervention on CVD risk ⁵⁵	Losartan ⁴⁰
10. Trachea, bronchus, lung cancers	Motivational interviewing ²⁷	Communities That Care program ¹⁰⁸	State cigarette taxes ²⁸

CARIBBEAN WHO REGION 7

TABLE 2. Intervention quality score distribution by causes of death; Caribbean										
CAUSES OF DEATH	INTER	VENTIO	N QUALI	TY SCOP	RE					
	1	2	3	4	5	6	7	8	9	10
Cardiovascular Disease										
Prematurity and low birth weight										
Birth asphyxia and birth trauma										
Ischemic heart disease										
Diabetes										
Cerebrovascular disease				1	✓					
Chronic obstructive pulmonary disease										
Road traffic accidents										
Hypertensive Heart Disease				1	✓					
Trachea, bronchus, lung cancers										

Notes. Intervention color key: behavioral interventions are in orange, structural interventions in black, and therapeutic/medicinal are in green

Select efficacious intervention descriptions evaluated and published within region

Cerebrovascular disease | Two randomized trial protocols focused on the prevention of cerebrovascular disease, addressing cardiovascular risk factors. $^{54;55}$ Intervention subjects were hypertensive patients. Interventions included a proactive multifactorial intervention (PMI) using single-pill amlodipine/atorvastatin among hypertensive patients. $^{54;55}$ Results include mean absolute Framingham 10-year coronary heart disease risk at week 52 of 12.5% in PMI group and 16.3% in the usual care group (p<0.001), 55 greater reduction in calculated coronary heart disease risk compared with usual care in both hypertensive patients living in Pacific Asian (-37.1% vs. -3.5%%, p<0.001) and non-Pacific Asian regions (-31.1% vs. -4.2%; p<0.001), 54 greater change from baseline at week 52 in PMI group compared to the usual care group for systolic blood pressure (-19.8% vs. -10%; p<0.001), 55 diastolic blood pressure (-10.5% vs. -5.3%; p<0.001), 55 total cholesterol (-17.4% vs. 0,7%; p<0.001), 55 as well as LDL cholesterol (-25.6% vs. 2.7%; p<0.001).

Hypertensive heart disease Two randomized trial protocols were effective in reducing risk of hypertensive heart disease. Interventions included a proactive multifactorial intervention (PMI) using single-pill amlodipine/atorvastatin among hypertensive patients. ^{54;55}Results include mean absolute Framingham 10-year coronary heart disease risk at week 52 of 12.5% in PMI group and 16.3% in the usual care group (p<0.001), ⁵⁵ greater reduction in calculated coronary heart disease risk compared with usual care in both hypertensive patients living in Pacific Asian (-37.1% vs. -3.5%%, p<0.001) and non-Pacific Asian regions (-31.1% vs. -4.2%; p<0.001), ⁵⁵ greater change from baseline at week 52 in PMI group compared to the usual care group for systolic blood pressure (-19.8% vs. -10%; p<0.001), ⁵⁵ diastolic blood pressure (-10.5% vs. -5.3%; p<0.001), ⁵⁵ total cholesterol (-17.4% vs. 0.7%; p<0.001), ⁵⁵ as well as LDL cholesterol (-25.6% vs. 2.7%; p<0.001).

Cardiovascular disease, prematurity and low birth weight, birth asphyxia and birth trauma, ischemic heart disease, diabetes, chronic obstructive pulmonary disease, road traffic accidents, trachea, bronchus, and lung cancers had no rigorous and effective interventions published within this region.

Europe, Central

WHO Region 8, Central Europe, is part of the WHO super region Eastern Europe and Central Asia and consists of the following ten countries: Croatia, Czech Republic, Hungary, Macedonia, Montenegro, Poland, Romania, Serbia, Slovakia, and Slovenia. There were 5 unique local efficacious interventions included in our package, of which one was conducted in Poland, 111 two regional interventions, 61,62 and one in the Czech Republic. 21 Quality scores ranged from 4 to 5 within this region.

Top 10 causes of death in 2013 (deaths)

- 1. Cardiovascular disease (n= 653,535)
- 2. Ischemic heart disease (n= 288,255)
- 3. Cerebrovascular disease (n= 242,412)
- 4. Trachea, bronchus, lung cancers (n= 123,799)
- 5. Chronic obstructive pulmonary disease (n= 95,169)
- 6. Neurodegenerative disorder (n= 71,938)
- 7. Diabetes (n= 69,183)
- 8. Hypertensive heart disease (n= 65,023)
- 9. Birth asphyxia and birth trauma (n= 53,117)
- 10. Inflammatory heart disease (n= 48,794)

TOP 10 CAUSES OF DEATH	INTERVENTIONS	INTERVENTIONS								
1. Cardiovascular disease	Protein and glycemic control diet ¹⁵	Metformin and Intensive lifestyle change ¹⁴	Lifestyle counseling to obese groups ¹⁶							
2. Ischemic heart disease	Oral antiplatelet therapy post percutaneous coronary intervention ²⁰	Promotional stair- climbing program ²¹	Rehabilitation with family support ²²							
3. Cerebrovascular disease	Proactive multifactorial intervention on CVD risk ⁵⁴	Proactive multifactorial intervention on CVD risk ⁵⁵	Tailored dietary advice and education ²⁵							
4. Trachea, bronchus, lung cancers	Motivational interviewing ²⁷	Communities That Care program ¹⁰⁸	State cigarette taxes ²⁸							
5. Chronic obstructive pulmonary disease	Azithromycin ⁵⁶	Tiotropium ³⁰	Smoking behavior intervention ³¹							
6. Neurodegenerative disorder	Liquid flavanol consumption ¹⁰⁷									
7. Diabetes	Metformin in obese children ³²	Tailored dietary advice and education ³³	Diabetic smoking cessation program ⁷⁰							
8. Hypertensive heart disease	Proactive multifactorial intervention on CVD risk ⁵⁴	Proactive multifactorial intervention on CVD risk ⁵⁵								
9. Birth asphyxia and birth trauma	Performance-based payment of health care providers ⁶⁶	WHO Essential Newborn Care program ⁶⁷	Tranexamic Acid on Clopidogrel ⁶⁸							
10. Inflammatory heart disease	Laser illumination during percutaneous coronary intervention ¹¹¹	Atorvastatin for myocardial injury protection during angioplasty ¹¹²	Nurse-led intervention ¹¹³							

EUROPE, CENTRAL WHO REGION 8

TABLE 2. Intervention quality score	distribu	ition by	causes	of death	; Centra	l Europe	9			
CAUSES OF DEATH	INTER	VENTIO	N QUALI	TY SCOI	RE					
	1	2	3	4	5	6	7	8	9	10
Cardiovascular disease					1					
Ischemic heart disease										
Cerebrovascular disease				/	/					
Trachea, bronchus, lung cancers										
Chronic obstructive pulmonary disease										
Neurodegenerative disorder										
Diabetes										
Hypertensive heart disease				1	/					
Birth asphyxia and birth trauma										
Inflammatory heart disease					/					

Notes. Intervention color key: behavioral interventions are in orange, structural interventions in black, and therapeutic/medicinal are in green

Select efficacious intervention descriptions evaluated and published within region

Cardiovascular disease | One protocol was efficacious in reducing cardiovascular biomarkers in order to prevent cardiovascular disease. ¹⁵ The intervention focused on heart-healthy diets to enhance child cardiovascular biomarker outcomes. ¹⁵ Study participants were European children of overweight or obese parents. The intervention was a randomized control trial with five groups: high protein diet, low protein diet combined with high glycemic index, low glycemic index, or a control diet. ¹⁵ Results included decreased mean waist circumference (p<0.007), decreased LDL-c (p<0.007), and decreased blood pressure (p<0.01). ¹⁵

Cerebrovascular disease Two protocols focused on the prevention of cerebrovascular disease by a proactive multifactorial intervention (PMI) approach, based on single-pill amlodipine/atorvastatin, addressing cardiovascular risk factors. Intervention subjects were hypertensive patients. One protocol found that PMI reduced coronary heart disease risk compared to usual care (UC) in Pacific Asian populations (-37.1% vs. -3.5%, *p*<0.001). The other found that despite mean baseline blood pressure and Framingham CHD risk being higher in the proactive intervention group compared to the UC group, the mean CHD risk post-intervention was 12.5% in the PMI group compared to 16.3% in the UC group (*p*<0.001).

Hypertensive heart disease Two randomized trial protocols were effective in reducing risk of hypertensive heart disease. Interventions included a proactive multifactorial intervention (PMI) using single-pill amlodipine / atorvastatin among hypertensive patients. ^{54,55}Results include mean absolute Framingham 10-year coronary heart disease risk at week 52 of 12.5% in PMI group and 16.3% in the usual care group (p<0.001), ⁵⁵greater reduction in calculated coronary heart disease risk compared with usual care in both hypertensive patients living in Pacific Asian (-37.1% vs. -3.5%%, p<0.001) and non-Pacific Asian regions (-31.1% vs. -4.2%; p<0.001), ⁵⁴greater change from baseline at week 52 in PMI group compared to the usual care group for systolic blood pressure (-19.8% vs. -10%; p<0.001), ⁵⁵ diastolic blood pressure (-10.5% vs. -5.3%; p<0.001), ⁵⁵ total cholesterol (-17.4% vs. 0,7%; p<0.001), ⁵⁵ as well as LDL cholesterol (-25.6% vs. 2.7%; p<0.001).

Inflammatory heart disease One protocol was effective in reducing inflammatory reaction among participants treated with percutaneous coronary intervention (PCI). This randomized controlled trial included intravascular low-energy laser irradiation (= 808 nm) of dilated lesion during the PCI resulted in lower levels of IL 1 β (p<0.05) as well as IL 6 (p<0.05) in the irradiated group during each analysis after the procedure were observed in addition and lower IL 10 level in irradiated group within 6 (p<0.001) and 12 hours (p<0.001) after PCI was observed.

Ischemic heart disease, trachea, bronchus, and lung cancers, chronic obstructive pulmonary disease, neurodegenerative disorder, diabetes, and birth asphyxia and birth trauma had no rigorous and effective interventions published within this region.

Europe, Eastern

WHO Region 9, Eastern Europe, is part of the WHO super region Eastern Europe and Central Asia and consists of the following seven countries: Belarus, Estonia, Latvia, Lithuania, Moldova, the Russian Federation, and Ukraine. There were three unique local efficacious interventions included in our package, of which one was conducted in Russia¹¹⁴ and two were regional interventions.^{54;55} Quality scores ranged from 4 to 6 within this region.

Top 10 causes of death in 2013 (deaths)

- 1. Cardiovascular disease (n=1,662,100)
- 2. Ischemic heart disease (n= 996,589)
- 3. Cerebrovascular disease (n= 511,299)
- 4. Self-inflicted injuries (n= 165,465)
- 5. Trachea, bronchus, lung cancers (n=133,522)
- 6. Road traffic accidents (n=122,998)
- 7. Prematurity and low birth weight (n=111,277)
- 8. Neurodegenerative disorder (n= 109,672)
- 9. Chronic obstructive pulmonary disease (n= 104,166)
- 10. Hypertensive heart disease (n= 98,417)

TABLE 1. Top Three Interventions per	the Top 10 Causes of Dea	th in Eastern Europe	
TOP 10 CAUSES OF DEATH	INTERVENTIONS		
1. Cardiovascular disease	Metformin and Intensive lifestyle change ¹⁴	Protein and glycemic control diet ¹⁵	Lifestyle counseling to obese groups ¹⁶
2. Ischemic heart disease	Oral antiplatelet therapy post percutaneous coronary intervention ²⁰	Promotional stair- climbing program ²¹	Rehabilitation with family support ²²
3. Cerebrovascular disease	Proactive multifactorial intervention on CVD risk ⁵⁴	Proactive multifactorial intervention on CVD risk ⁵⁵	Health Belief Model Telephonic Intervention ²⁴
4. Self-inflicted injuries	Depression management education program ¹¹⁵	Postcard message intervention after hospital-treated self- poisoning ⁶⁰	Psychotherapy after self- poisoning ⁶¹
5. Trachea, bronchus, lung cancers	Motivational interviewing ²⁷	Communities That Care program ⁵⁹	State cigarette taxes ²⁸
6. Road traffic accidents	The Checkpoints Program ³⁵	"Skipper" Designated Driver Program ³⁷	Road safety education ⁶⁹
7. Prematurity and low birth weight	Fish oil supplementation ¹¹⁴	Maternal Micronutrient Supplementation ⁶⁵	Maternal micronutrient supplementation ¹⁸
8. Neurodegenerative disorder	Liquid flavanol consumption ¹⁰⁷		
9. Chronic obstructive pulmonary disease	Azithromycin ⁵⁶	Tiotropium ³⁰	Smoking behavior intervention ³¹
10. Hypertensive heart disease	Proactive multifactorial intervention on CVD risk ⁵⁴	Proactive multifactorial intervention on CVD risk ⁵⁵	Family Healthware web- based tool ³⁸

EUROPE, EASTERN WHO REGION 9

CAUSES OF DEATH	INTER	INTERVENTION QUALITY SCORE											
	1	2	3	4	5	6	7	8	9	10			
Cardiovascular disease													
Ischemic heart disease													
Cerebrovascular disease				✓	✓								
Self-inflicted injuries													
Trachea, bronchus, lung cancers													
Road traffic accidents													
Prematurity and low birth weight						1							
Neurodegenerative disorder													
Chronic obstructive pulmonary disease													
Hypertensive heart disease				/	/								

Notes. Intervention color key: behavioral interventions are in orange, structural interventions in black, and therapeutic/medicinal are in green

Select efficacious intervention descriptions evaluated and published within region

Cerebrovascular disease Two randomized trial protocols focused on the prevention of cerebrovascular disease, addressing cardiovascular risk factors. $^{54;55}$ Intervention subjects were hypertensive patients. Interventions included a proactive multifactorial intervention (PMI) using single-pill amlodipine/atorvastatin among hypertensive patients. $^{54;}$ 55 Results include mean absolute Framingham 10-year coronary heart disease risk at week 52 of 12.5% in PMI group and 16.3% in the usual care group (p<0.001), 55 greater reduction in calculated coronary heart disease risk compared with usual care in both hypertensive patients living in Pacific Asian (-37.1% vs. -3.5%%, p<0.001) and non-Pacific Asian regions (-31.1% vs. -4.2%; p<0.001), 54 greater change from baseline at week 52 in PMI group compared to the usual care group for systolic blood pressure (-19.8% vs. -10%; p<0.001), 55 diastolic blood pressure (-10.5% vs. -5.3%; p<0.001), 55 total cholesterol (-17.4% vs. 0,7%; p<0.001), 55 as well as LDL cholesterol (-25.6% vs. 2.7%; p<0.001).

Prematurity and low birth weight One efficacious protocol focused on administering fish oil capsules to highrisk pregnant women, which resulted in a reduced hazard rate of spontaneous delivery by 44% as compared to olive oil capsules (95% CI = 14%-64%). Among those with previous problems, the hazard of low gestational age was significantly lower in the fish oil group as compared to the olive oil group (adjust HR: 0.67, 95% CI: 0.67-0.93). 114

Hypertensive heart disease Two randomized trial protocols were effective in reducing risk of hypertensive heart disease. Interventions included a proactive multifactorial intervention (PMI) using single-pill amlodipine/atorvastatin among hypertensive patients. ^{54,55}Results include mean absolute Framingham 10-year coronary heart disease risk at week 52 of 12.5% in PMI group and 16.3% in the usual care group (p<0.001), ⁵⁵greater reduction in calculated coronary heart disease risk compared with usual care in both hypertensive patients living in Pacific Asian (-37.1% vs. -3.5%%, p<0.001) and non-Pacific Asian regions (-31.1% vs. -4.2%; p<0.001), ⁵⁴greater change from baseline at week 52 in PMI group compared to the usual care group for systolic blood pressure (-19.8% vs. -10%; p<0.001), ⁵⁵ diastolic blood pressure (-10.5% vs. -5.3%; p<0.001), ⁵⁵ total cholesterol (-17.4% vs. 0,7%; p<0.001), ⁵⁵ as well as LDL cholesterol (-25.6% vs. 2.7%; p<0.001). ⁵⁵

Cardiovascular disease, ischemic heart disease, self-inflicted injuries, trachea, bronchus, lung cancers, road traffic accidents, neurodegenerative disorder, and chronic obstructive pulmonary disease had no rigorous and effective interventions published within this region.

Europe, Western

WHO Region 10, Western Europe, is part of the WHO super region High Income and consists of the following countries: Andorra, Austria, Belgium, Cyprus, Denmark, Finland, France, Germany, Greece, Iceland, Ireland, Israel, Italy, Luxembourg, Malta, Netherlands, Norway, Portugal, Spain, Sweden, Switzerland, and United Kingdom. There were 21 unique local efficacious interventions included in our package, of which three were conducted in Finland, 33; 116; 117 three in the Netherlands, 56; 118; 119 four in multiple countries within the region, 15; 21; 40; 120 two in Denmark, 121; 122 two in Italy, 39; 107 one in France, 123 one in the Greece, 124 one in Switzerland, 21 three in Spain, 58; 108; 125 and one in Sweden. 126 Quality scores ranged from 2 to 9 within this region.

Top 10 causes of death in 2013 (deaths)

- 1. Cardiovascular disease (n=1,473,663)
- 2. Ischemic heart disease (n= 740,051)
- 3. Trachea, bronchus, lung cancers (n= 436,282)
- 4. Cerebrovascular disease (n= 410,318)
- 5. Neurodegenerative disorder (n= 399,991)
- 6. Chronic obstructive pulmonary disease (n= 399,916)
- 7. Diabetes (n= 338,635)
- 8. Prematurity and low birth weight (n= 246,653)
- 9. Hypertensive heart disease (n= 188,050)
- 10. Colon and rectum cancers (n=162,340)

TOP 10 CAUSES OF DEATH	INTERVENTIONS		
1. Cardiovascular disease	Protein and glycemic control diet ¹⁵	Targeted multifactorial intervention in patients with type II diabetes and microalbuminuria ¹²²	Fortified milk and lifestyle intervention ¹²⁴
2. Ischemic heart disease	Promotional stair- climbing program ²¹	Sirolimus-eluting stent ¹²¹	Pravastatin therapy ¹¹⁸
3. Trachea, bronchus, lung cancers	Motivational interviewing ²⁷	Communities That Care program ⁵⁹	State cigarette taxes ²⁸
4. Cerebrovascular disease	Exercise intervention ¹²⁶	Statin therapy ¹²⁵	Internet based nurse risk management ¹¹⁹
5. Neurodegenerative disorder	Liquid flavanol consumption ¹⁰⁷		
6. Chronic obstructive pulmonary disease	Azithromycin ²⁹	Individually-tailored integrated care ¹⁰⁸	Tiotropium ³⁰
7. Diabetes	Tailored dietary advice and education ³³	Lifestyle intervention to prevent diabetes, through weight loss ¹¹⁶	Lifestyle intervention to prevent diabetes ¹¹⁷
8. Prematurity and low birth weight	Maternal micronutrient supplementation ¹⁸	Cervical Pessary in short cervix cases ⁵⁸	Infant insultin treatment ¹²
9. Hypertensive heart disease	Nurse care management ³⁹	Losartan ⁴⁰	Losartan for left ventricular atrophy ¹²⁰
10. Colon and rectum cancers	Flexible sigmoidoscopy screening ⁹⁷	Aspirin in cancer	Telephone counseling and screening

EUROPE, WESTERN WHO REGION 10

CAUSES OF DEATH	INTERVENTION QUALITY SCORE											
	1	2	3	4	5	6	7	8	9	10		
Cardiovascular disease			1	✓	1							
Ischemic heart disease									///			
Trachea, bronchus, lung cancers												
Cerebrovascular disease		/				/	✓					
Neurodegenerative disorders					1							
Chronic obstructive pulmonary disease							✓	1				
Diabetes				11					✓			
Prematurity and low birth weight							11	1				
Hypertensive heart disease					/		1	/				

Notes. Intervention color key: behavioral interventions are in orange, structural interventions in black, and therapeutic/medicinal are in green

Select efficacious intervention descriptions evaluated and published within region

Cardiovascular disease | Three protocols were efficacious in reducing cardiovascular biomarkers in order to prevent cardiovascular disease. $^{15;122;124}$ Interventions ranged from heart-healthy diets to a multi-component behavioral and pharmacologic intervention 122 to fortified milk supplementation. 124 Study participants included European children of overweight/obese parents, 15 type II diabetes and microalbuminuria patients, 122 and hyper-cholesterolemic adults. 124 All interventions employed randomized control trials. Results included decreased mean waist circumference ($p < 0.007^{15}$), decreased LDL-c ($p < 0.007^{15}$), decreased blood pressure ($p < 0.01^{15}$; $p < 0.001^{122}$), overall decreased risk of cardiovascular disease (HR: 0.47 with 95% CI of 0.24 to 0.73 122), and decreased total fat intake ($p < 0.037^{124}$).

Ischemic heart disease Three protocols that examined cardiovascular disease risk factor and ischemic heart disease outcomes were found efficacious. $^{21;118;121}$ One assessed a promotional campaign for stair use on employees at a university hospital 21 , another tested a zotarolimus-eluting stent versus the sirolimus-eluting stent in a single-blind superiority trial with adult patients with chronic stable coronary artery disease or acute coronary symptoms 121 , and a third used a placebo-controlled trial of pravastatin therapy in children with familial hypercholesterolemia 118 . Results found significant declines in waist circumference (p<0.001), weight (p = 0.022), fat mass (p = 0.035), diastolic blood pressure (p = 0.028), and low-density lipoprotein cholesterol (p = 0.026) in intervention group 21 , a regression in carotid intima-media thickness (IMT) in pravastatin group (p = 0.049) and reduced mean low-density lipoprotein cholesterol levels in pravastatin group compared with placebo (p<0.001) 121 , and at both 9- and 18-month follow-ups composite of major cardiac events occurred in higher proportion in patients with zotarolimus-eluting stent (p = 0.0002) and all-cause mortality was significantly different at 18-month follow-up (p = 0.035) 118 .

Cerebrovascular disease Three protocols focused on prevention of cerebrovascular disease through a lifestyle intervention program, a statin-based medical intervention, and an internet based, nurse led risk factor management program. $^{119;125;126}$ The first protocol evaluated the effect of a lifestyle intervention program in primary healthcare on cardiovascular risk factors. 126 Subjects were patients with moderate to high risk of cardiovascular disease. 126 At one year post-intervention, subjects in the intervention group significantly increased maximal oxygen uptake, physical activity, and quality of life and significantly decreased body weight (p<0.001), waist and hip circumference (p<0.001), body mass index (p<0.001), waist—hip ratio (p<0.01), systolic and diastolic blood pressure (p<0.001), triglycerides (p<0.05), and glycosylated haemoglobin (p<0.01). 126 Another protocol examined the effect of a statin-based medical intervention on the prevention of stroke recurrence and all-cause mortality. 125 Subjects were an aging Mediterranean population without known coronary heart disease. 125 Subjects who received statins had lower fatal/non-fatal recurrent stroke (p = 0.001) and mortality rate (p = 0.007). 125 The third protocol investigated the effect of an internet based, nurse led vascular risk factor

EUROPE, WESTERN WHO REGION 10

management program in reducing vascular risk factors in patients with clinically manifest vascular disease. ¹¹⁹ After 1 year, the relative change in Framingham heart risk score of the intervention group compared with the usual care group was -14% (95% CI, -25% to -2%). ¹¹⁹ A difference between groups was observed in low-density lipoprotein cholesterol (-0.3, -0.5 to 0.1, mmol/L; p<0.001) and smoking (-7.7%, -14.9% to -0.4%; p = 0.038). ¹¹⁹

Neurodegenerative disorder One protocol, in which individuals were randomized to receive a drink containing 990 mg (high flavanols), 520 mg (intermediate flavanols), or 45 mg (low flavanols) of cocoa flavanols once daily for eight weeks, was effective in improving cognitive function among elderly individuals with mild cognitive impairment. The time required to complete Trail Making Test A and Trail Making Test B was lower in subjects receiving high flavanols (38.10 \pm 10.94 and 104.10 \pm 28.73 seconds, respectively) and intermediate flavanols (40.20 \pm 11.35 and 115.97 \pm 28.35 seconds, respectively) (p<0.05) compared to those receiving low flavanols (52.60 \pm 17.97 and 139.23 \pm 43.02 seconds, respectively).

Chronic obstructive pulmonary disease (COPD) Two protocols, both randomized controlled trials, were effective in improving COPD related outcomes. 29,108 Interventions included a regimen of Azithromycin 250 mg three times a week among COPD-patients with chronic productive cough 29 and an integrated care (IC) intervention that included individually tailored care plan for exacerbated COPD patients upon discharge shared with the primary care team plus accessibility to a specialized nurse case manager through a web-based call center. 108 Results included greater mean increase in the Leicester Cough Questionnaire $(1.3 \pm 0.5; p = 0.01)$ as well as the St. George's Respiratory Questionnaire $(7.4 \pm 2.5; p = 0.004)$ total score after 12 weeks among the intervention group compared with placebo, 29 lower re-hospitalization rate during follow-up in the IC group than usual care (HR= 0.55; p = 0.01), 108 and greater percentage of IC group (49%) without admissions among survivors compared to the usual care group (31%; p = 0.03). 108

Diabetes I There were three efficacious protocols that focused on alleviating diabetes in this region through lifestyle interventions. $^{33;116;117}$ One study looked at the effects of a lifestyle intervention in impaired glucose-tolerant individuals, which resulted in higher insulin secretion levels in the intervention group (p = 0.02). Another study was geared towards a lifestyle intervention (an intensive diet-exercise program) in impaired glucose-tolerant individuals and found that weight reduction was greater in the intervention group (p < 0.0001), thus resulting in a prevention or delaying of type II diabetes. A third lifestyle intervention was shown to be efficacious in reducing weight in the intervention group (p < 0.001), which was geared towards individuals with impaired glucose tolerance, and ultimately led to a reduction in the risk of diabetes (p < 0.001). The intervention is the risk of diabetes (p < 0.001).

Prematurity and low birth weight Three protocols were efficacious in alleviating prematurity and low birth weight. ^{18,58,127} One study focused on micronutrient supplementation being administered to seemingly healthy pregnant women, and resulted in infant birth weights increasing by 10% in the intervention group (p = 0.03). ¹⁸ Another intervention focused on cervical pessary and its effects on spontaneous delivery in pregnant mothers. ⁵⁸ This study randomly assigned pregnant women with a short cervix (25 mm or less) to cervical pessary or expectant management and resulted in significantly less frequent spontaneous delivery in the pessary group (OR = 0.18, p < 0.0001). ⁵⁸ As low levels of insulin-like growth factor I in a newborn can cause neonatal morbidity, one study focused on the administration of an early insulin treatment in infants. ¹²⁷ The study showed that early insulin treatment in infants was significantly effective in increasing IGF-I levels, which could improve health outcomes of low birth weight infants (p = 0.028). ¹²⁷

Hypertensive heart disease Three randomized trial protocols were effective in reducing hypertensive heart disease related risk factors and/or outcomes. $^{39;40;120}$ Interventions included a nurse-led reminder program through email among hypertensive adults 39 as well as once-daily losartan- or atenolol-based antihypertensive therapy to hypertensive patients 40 and hypertensive patients with left ventricular atrophy. 120 Compared to the usual care group, the intervention group had a greater change in mean systolic blood pressure (10.0 vs. 14.9; p<0.001), had a lower percentage of participants with uncontrolled hypertension (45.9% vs. 14.0%; p<0.001), and had a greater change in mean LDL cholesterol (39.6 vs. 44.2; p<0.001) from baseline to 6 months of follow-up. 39 Lower risk of new on-set atrial fibrillation (RR= 0.67; p<0.001), 40 fewer composite end points (hazard ratio=0.60, p=0.03) and strokes (HR=0.49, p=0.01) in patients who developed new-onset atrial fibrillation, 40 and lower risk of fatal (HR=0.65; 95% CI 0.43-0.96; p=0.032) 120 as well as atherothrombotic stroke (HR=0.72; 95%CI 0.59-0.88; p=0.001) 120 were found in those treated with losartan compared to those treated with atenolol.

Trachea, bronchus, and lung cancers and colon and rectum cancers had no rigorous and effective interventions published within this region.

Latin America, Andean

WHO Region 11, Andean Latin America, is part of the WHO super region Latin America and Caribbean and consists of the following countries: Bolivia, Ecuador, and Peru. There was one local efficacious intervention included in our package, which was conducted in Peru. ²⁵ The only recorded quality score was 8 within this region.

Top 10 causes of death in 2013 (deaths)

- 1. Prematurity and low birth weight (n= 78,362)
- 2. Cardiovascular disease (n= 61,107)
- 3. Birth asphyxia and birth trauma (n= 57,926)
- 4. Chronic obstructive pulmonary disease (n= 47,132)
- 5. Road traffic accidents (n= 38,662)
- 6. Diabetes (n= 38,350)
- 7. Ischemic heart disease (n=32,588)
- 8. Renal disease (n= 25,742)
- 9. Cerebrovascular disease (n=18,728)
- 10. Trachea, bronchus, lung cancers (n=15,084)

TABLE 1. Top Three Interventions per the Top 10 Causes of Death in Andean Latin America								
TOP 10 CAUSES OF DEATH 1. Prematurity and low birth weight	INTERVENTIONS							
	Mebendazole supplementation ¹⁹	Maternal Micronutrient Supplementation ⁶⁵	Maternal micronutrient supplementation, daily to healthy women ¹⁸					
2. Cardiovascular disease	Metformin and Intensive lifestyle change ¹⁴	Protein and glycemic control diet ¹⁵	Lifestyle counseling to obese groups ¹⁶					
3. Birth asphyxia and birth trauma	Performance-based payment of health care providers ⁶⁶	WHO Essential Newborn Care program ⁶⁷	Tranexamic Acid on Clopidogrel ⁶⁸					
4. Chronic obstructive pulmonary disease	Azithromycin ⁵⁶	Tiotropium ³⁰	Smoking behavior intervention ³¹					
5. Road traffic accidents	The Checkpoints Program ³⁵	"Skipper" Designated Driver Program ³⁷	Road safety education ⁶⁹					
6. Diabetes	Metformin in obese children ³²	Tailored dietary advice and education ³³	Diabetic smoking cessation program ⁷⁰					
7. Ischemic heart disease	Cardiopulmonary rehabilitation ¹⁰⁹	Comprehensive smoking ban ¹¹⁰	Oral antiplatelet therapy post percutaneous coronary intervention ²⁰					
8. Renal disease	Modified fat and protein diet in stage 4 chronic kidney disease patients ¹²⁸	HBV vaccination in formerly nonresponsive HBV vaccination patients ¹²⁹						
9. Cerebrovascular disease	Exercise to Enhance Mobility Post-stroke ²³	Health Belief Model Telephonic Intervention ²⁴	Tailored dietary advice and education ²⁵					
10. Trachea, bronchus, lung cancers	Motivational interviewing ²⁷	Communities That Care program ⁵⁹	State cigarette taxes ²⁸					

LATIN AMERICA, ANDEAN WHO REGION 11

CAUSES OF DEATH	INTERVENTION QUALITY SCORE									
	Prematurity and low birth weight								✓	
Cardiovascular Disease										
Birth asphyxia and birth trauma										
Chronic obstructive pulmonary disease										
Road traffic accidents										
Diabetes										
Ischemic heart disease										
Renal disease										
Cerebrovascular disease										

Notes. Intervention color key: behavioral interventions are in orange, structural interventions in black, and therapeutic/medicinal are in green

Select efficacious intervention descriptions evaluated and published within region

Prematurity and low birth weight 1 One protocol was efficacious in reducing low birth weight in infants. ¹⁹ Pregnant women in their second trimester were given a combination of mebendazole and iron supplements, which resulted in the proportion of very low birth weight infants to be much lower in the intervention group as compared to the control (p = 0.007). ¹⁹

Cardiovascular disease, birth asphyxia and birth trauma, chronic obstructive pulmonary disease, road traffic accidents, diabetes, ischemic heart disease, renal disease, cerebrovascular disease, and trachea, bronchus, and lung cancers had no rigorous and effective interventions published within this region.

Latin America, Central

WHO Region 12, Central Latin America, is part of the WHO super region Latin America and Caribbean and consists of the following countries: Colombia, Costa Rica, El Salvador, Guatemala, Honduras, Mexico, Nicaragua, Panama, and Venezuela. There were seven local efficacious interventions included in our package, of which two were conducted in Colombia, 130; 131 two in Mexico, 132; 133 one in Panama, 110 one in Honduras, 133 and one regional intervention. 54 Quality scores ranged from 5 to 8 within this region.

Top 10 causes of death in 2013 (deaths)

- 1. Cardiovascular disease (n= 322,522)
- 2. Diabetes (n= 311,237)
- 3. Prematurity and low birth weight (n= 216,730)
- 4. Ischemic heart disease (n= 186,234)
- 5. Road traffic accidents (n= 146,817)
- 6. Violence (n=139,847)
- 7. Chronic obstructive pulmonary disease (n= 135,268)
- 8. Renal disease (n= 104,731)
- 9. Self-inflicted injuries (n=102,631)
- 10. Cerebrovascular disease (n= 89,243)

TOP 10 CAUSES OF DEATH	INTERVENTIONS							
1. Cardiovascular disease	Metformin and Intensive lifestyle change ¹⁴	Protein and glycemic control diet ¹⁵	Lifestyle counseling to obese groups ¹⁶					
2. Diabetes	Metformin in obese children ³²	Tailored dietary advice and education ³³	Diabetic smoking cessation program ⁷⁰					
3. Prematurity and low birth weight	Mebendazole supplementation ¹⁹	Maternal Micronutrient Supplementation ⁶⁵	Maternal micronutrient supplementation ¹⁸					
4. Ischemic heart disease	Comprehensive smoking ban ¹¹⁰	Cardiopulmonary rehabilitation ¹⁰⁹	Oral antiplatelet therapy post percutaneous coronary intervention ²⁰					
5. Road traffic accidents	The Checkpoints Program ³⁵	"Skipper" Designated Driver Program ³⁷	Road safety education ⁶⁹					
6. Violence	Public transit development ¹³⁰	Ban on carrying firearms ¹³¹	Thai Family Matters education program ¹³⁴					
7. Chronic obstructive pulmonary disease	Azithromycin ⁵⁶	Tiotropium ³⁰	Smoking behavior intervention ³¹					
8. Renal disease	Modified fat and protein diet in stage 4 chronic kidney disease patients ¹²⁸	HBV vaccination in formerly nonresponsive HBV vaccination patients ¹²⁹						
9. Self-inflicted injuries	Postcard message intervention after hospital-treated self- poisoning ⁶⁰	Psychotherapy after self- poisoning ⁶¹	Depression survey and screening ⁴⁸					
10. Cerebrovascular disease	Proactive multifactorial intervention on CVD risk ⁵⁴	Energy restricted diet ¹³²	Mobile blood pressure monitoring ¹³³					

LATIN AMERICA, CENTRAL WHO REGION 12

CAUSES OF DEATH	INTERVENTION QUALITY SCORE									
	1	2	3	4	5	6	7	8	9	10
Cardiovascular disease										
Diabetes										
Prematurity and low birth weight										
Ischemic heart disease					1					
Road traffic accidents										
Violence						1		1		
Chronic obstructive pulmonary disease										
Renal disease										
Self-inflicted injuries										
Cerebrovascular disease					/	11				

Notes. Intervention color key: behavioral interventions are in orange, structural interventions in black, and therapeutic/medicinal are in green

Select efficacious intervention descriptions evaluated and published within region

Ischemic heart disease One protocol evaluated the effect of a nationwide comprehensive smoking ban (CSB) and tobacco tax increase (TTI) on the risk of acute myocardial infarction (AMI) in Panama by use of AMI case data analysis¹¹⁰. Relative Risk of AMI reduced, using pre-CSB as a reference point, through first CSB period (p = 0.023), second CSB period (p = 0.000) and post-TTI (p = 0.041)¹¹⁰.

Violence Two protocols, a large-scale natural experiment 130 and an interrupted time-series study with multiple replications, 131 were effective in reducing homicide rates. A public transit system that was built to connect isolated low-income neighborhoods to the city's urban center reduced homicide rates by 66% greater in intervention neighborhoods than in control neighborhoods (rate ratio = 0.33, 95% CI: 0.18-0.61) and resident reports of violence decreased 75% more in intervention neighborhoods (OR = 0.25, 95% CI: 0.11-0.67). 130 A ban on carrying fire arms on weekends after pay days, on holidays, and on election days in two urban cities resulted in the incidence of homicide being lower during periods when the firearm-carrying ban was in effect compared with other periods (multivariate-adjusted rate ratio, 0.86, 95% CI: 0.76-0.97 for one city and 0.87, 95% CI, 0.77-0.98 for the other. 131

Cerebrovascular disease | Three protocols focused on the prevention of cerebrovascular disease through improvement of cardiovascular risk factors. $^{54;132;133}$ The first protocol compared the effect of two energy-restricted diets, a low-fructose diet versus a moderate natural fructose diet, on weight loss and metabolic syndrome parameters and found that while both diets were associated with significant weight loss and improvements in secondary outcomes (including blood pressure, lipid profile, serum glucose, insulin resistance, uric acid, soluble intercellular adhesion molecule-1, and quality of life scores) compared with baseline, weight loss was higher in the moderate natural fructose group (4.19 kg) than the low-fructose group (2.83 kg) (p = 0.0016). The second protocol examined the effect of using mobile technology and home blood pressure monitoring for hypertension management and found that compared with controls, intervention patients at follow-up reported fewer depressive symptoms (p = 0.004), fewer medication problems (p < 0.0001), better general health (p < 0.0001), and greater satisfaction with care (p = 0.004). A third protocol focused on the prevention of cerebrovascular disease by a proactive multifactorial intervention (PMI) approach, based on single-pill amlodipine/atorvastatin, addressing cardiovascular risk factors. Intervention subjects were hypertensive patients. PMI was found to reduce coronary heart disease risk compared to usual care (UC) in Pacific Asian populations (-37.1% vs. -3.5%, p < 0.001).

Cardiovascular disease, diabetes, prematurity and low birth weight, road traffic accidents, chronic obstructive pulmonary disease, renal disease, and self-inflicted injuries had no rigorous and effective interventions published within this region.

Latin America, Southern

WHO Region 13, Southern Latin America, is part of the WHO super region High Income and consists of the following three countries: Argentina, Chile, and Uruguay. There were two unique local efficacious interventions included in our package, of which one was conducted in Argentina and Chile¹³⁵ and one in Uruguay.¹³⁶ Quality scores ranged from 3 to 5 within this region.

Top 10 causes of death in 2013 (deaths)

- 1. Cardiovascular disease (n= 145,355)
- 2. Chronic obstructive pulmonary disease (n= 77,729)
- 3. Ischemic heart disease (n= 65,936)
- 4. Prematurity and low birth weight (n= 57,886)
- 5. Birth asphyxia and birth trauma (n= 53,940)
- 6. Diabetes (n= 51,685)
- 7. Trachea, bronchus, lung cancers (n= 50,796)
- 8. Cerebrovascular disease (n= 45,748)
- 9. Road traffic accidents (n= 31,523)
- 10. Neurodegenerative disorder (n= 29,210)

TABLE 1. Top Three Interventions per	TABLE 1. Top Three Interventions per the Top 10 Causes of Death in Southern Latin America							
TOP 10 CAUSES OF DEATH	INTERVENTIONS	ERVENTIONS						
1. Cardiovascular disease	Metformin and Intensive lifestyle change ¹⁴	Protein and glycemic control diet ¹⁵	Lifestyle counseling to obese groups ¹⁶					
2. Chronic obstructive pulmonary disease	Azithromycin ⁵⁶	Tiotropium ³⁰	Individually-tailored integrated care ¹⁰⁸					
3. Ischemic heart disease	Balloon angioplasty vs. coronary stenting ¹³⁵	Oral antiplatelet therapy post percutaneous coronary intervention ²⁰	Promotional stair- climbing program ²¹					
4. Prematurity and low birth weight	Maternal micronutrient supplementation ¹⁸	Maternal tailored counseling sessions ⁵⁷	Cervical Pessary in short cervix cases ⁵⁸					
5. Birth asphyxia and birth trauma	Tocolysis and delayed delivery ¹³⁶	Performance-based payment of health care providers ⁶⁶	WHO Essential Newborn Care program ⁶⁷					
6. Diabetes	Metformin in obese children ³²	Tailored dietary advice and education ³³	Diabetic smoking cessation program ⁷⁰					
7. Trachea, bronchus, lung cancers	Motivational interviewing ²⁷	Communities That Care program ⁵⁹	State cigarette taxes ²⁸					
8. Cerebrovascular disease	Exercise to Enhance Mobility Post-stroke ²³	Health Belief Model Telephonic Intervention ²⁴	Tailored dietary advice and education ²⁵					
9. Road traffic accidents	The Checkpoints Program ³⁵	"Skipper" Designated Driver Program ³⁷	Road safety education for adolescents ¹³⁷					
10. Neurodegenerative disorder	Liquid flavanol consumption ¹⁰⁷							

LATIN AMERICA, SOUTHERN WHO REGION 13

CAUSES OF DEATH	INTERVENTION QUALITY SCORE									
	1	2	3	4	5	6	7	8	9	10
Cardiovascular disease										
Chronic obstructive pulmonary disease										
Ischemic heart disease					1					
Prematurity and low birth weight										
Birth asphyxia			1							
Diabetes										
Trachea, bronchus, lung cancers										
Cerebrovascular disease										
Road traffic accidents										

Notes. Intervention color key: behavioral interventions are in orange, structural interventions in black, and therapeutic/medicinal are in green

Select efficacious intervention descriptions evaluated and published within region

Ischemic heart disease One protocol was found efficacious in analyzing the incidence of angiographic restenosis between percutaneous transluminal coronary angioplasty (PTCA) and stent in diabetic patients undergoing percutaneous coronary interventions (PCIs) for lesions in small reference diameter. The randomized control trial found angiographic binary restenosis (45% with PTCA and 28% with stents, p = 0.047), net gain (0.74 mm with POBA and 0.94 mm with stents, p = 0.008) and freedom from target vessel failure (66% with POBA and 81.2% with stents (p = 0.013) significantly improved in patients initially treated with stent therapy, through comparison of incidence of angiographic restenosis.

Birth asphyxia and birth trauma | One protocol found fetal intrauterine resuscitation using tocolysis and delayed delivery to have efficacious immediate neonatal results amongst fetuses with diagnosed intrauterine distress when compared to emergency delivery¹³⁶. This prospective randomized study found a relative risk of base deficit in the emergency group higher than in the resuscitation group (RR= 1.48, p = 0.04), and relative risk of need for admission to the neonatal care unit was higher in the emergency delivery group than in the resuscitation group (RR=2.13, p = 0.005). ¹³⁶

Cardiovascular disease, chronic obstructive pulmonary disease, prematurity and low birth weight, diabetes, trachea, bronchus, and lung cancers, cerebrovascular disease, road traffic accidents, and neurodegenerative disorders had no rigorous and effective interventions published within this region.

Latin America, Tropical

WHO Region 14, Tropical Latin America, is part of the WHO super region Latin America and Caribbean and consists of the following two countries: Brazil and Paraguay. There were four local efficacious interventions included in our package, all of which were conducted in Brazil. 109; 138-140 Quality scores ranged from 7 to 8 within this region.

Top 10 causes of death in 2013 (deaths)

- . Cardiovascular disease (n= 416,041)
- 2. Prematurity and low birth weight (n=193,804)
- 3. Ischemic heart disease (n= 188,290)
- 4. Diabetes (n= 186,935)
- 5. Chronic obstructive pulmonary disease (n= 150,685)
- 6. Cerebrovascular disease (n= 148,060)
- 7. Road traffic accidents (n=146,043)
- 8. Violence (n=102,6013)
- 9. Trachea, bronchus, lung cancers (n= 95,814)
- 10. Self-inflicted injuries (n= 85,528)

TABLE 1. Top Three Interventions per t	he Top 10 Causes of Deat	h in Tropical Latin Ameri	са					
TOP 10 CAUSES OF DEATH	INTERVENTIONS							
1. Cardiovascular disease	Metformin and Intensive lifestyle change ¹⁴	Protein and glycemic control diet ¹⁵	Lifestyle counseling to obese groups ¹⁶					
2. Prematurity and low birth weight	Mebendazole supplementation ¹⁹	Maternal Micronutrient Supplementation ⁶⁵	Maternal micronutrient supplementation ¹⁸					
3. Ischemic heart disease	Statin intervention ¹³⁸	Cardiopulmonary rehabilitation ¹⁰⁹	Fluvastatin ¹⁴⁰					
4. Diabetes	Metformin in obese children ³²	Tailored dietary advice and education ³³	Diabetic smoking cessation program ⁷⁰					
5. Chronic obstructive pulmonary disease	Azithromycin ⁵⁶	Tiotropium ³⁰	Smoking behavior intervention 31					
6. Cerebrovascular disease	Pharmaceutical care program ¹³⁹	Health Belief Model Telephonic Intervention ²⁴	Tailored dietary advice and education ²⁵					
7. Road traffic accidents	The Checkpoints Program ³⁵	"Skipper" Designated Driver Program ³⁷	Road safety education ⁶⁹					
8. Violence	Public transit development ¹³⁰	Ban on carrying firearms ¹³¹	Thai Family Matters education program ¹³⁴					
9. Trachea, bronchus, lung cancers	Motivational interviewing ²⁷	Communities That Care program ⁵⁹	State cigarette taxes ²⁸					
10. Self-inflicted injuries	Postcard message intervention after hospital-treated self- poisoning ⁶⁰	Psychotherapy after self- poisoning ⁶¹	Depression survey and screening ⁴⁸					

LATIN AMERICA, TROPICAL WHO REGION 14

TABLE 2. Intervention quality score distribution by causes of death; Tropical Latin America										
CAUSES OF DEATH	INTERVENTION QUALITY SCORE									
	1	2	3	4	5	6	7	8	9	10
Cardiovascular disease										
Prematurity and low birth weight										
Ischemic heart disease							11	1		
Diabetes										
Chronic obstructive pulmonary disease										
Cerebrovascular disease							1			
Road traffic accidents										
Violence										
Trachea, bronchus, lung cancers										
Self-inflicted injuries										

Notes. Intervention color key: behavioral interventions are in orange, structural interventions in black, and therapeutic/medicinal are in green

Select efficacious intervention descriptions evaluated and published within region

Ischemic heart disease Three protocols focused on patient outcomes after coronary artery bypass surgery (CABG)¹⁰⁹, following successful first (Percutaneous Coronary Intervention) PCI with stable or unstable angina or silent ischemia¹³⁸, and after successful PCI in diabetic patients¹⁴⁰ through randomized double-blind placebo controlled design¹³⁸; and randomized rehabilitation intervention¹⁰⁹. Studies found major adverse cardiac events (MACE)-free survival time was significantly longer in fluvastatin group (p = 0.01) and 21.4% in fluvastatin group and 26.7% in placebo group had at least one MACE (RR= 0.78, p = 0.01)¹³⁸, fluvastatin reduced risk of MACE in diabetic patients by 51% (p = 0.0088)¹⁴⁰, and cardiac rehab patients presented shorter time to endotracheal intubation (p = 0.05), reduction in incidence of pleural effusion (RR = 0.2, 95% CI: 0.5-0.8; p = 0.03), at elecstasis (RR = 0.15, 95% CI: 0.03-0.8; p = 0.03), pneumonia (p = 0.01), and other outcomes¹⁰⁹.

Cerebrovascular disease | One protocol focused on the prevention of cerebrovascular disease through examining the effect of a 36-month pharmaceutical care program on coronary heart disease risk. ¹³⁹ Subjects were elderly diabetic and hypertensive patients. ¹³⁹ While no significant changes were observed in the control group, subjects in the intervention group experienced significant reductions in the mean values of systolic blood pressure (156.7 mmHg vs. 133.7 mmHg; p<0.001), diastolic blood pressure (106.6 mmHg vs. 91.6 mmHg; p<0.001), fasting glucose (135.1 mg/dL vs. 107.9 mg/dL; p<0.001), hemoglobin A1C (7.7% vs. 7.0%; p<0.001), triglycerides (206.0 mg/dL vs. 152.5 mg/dL; p<0.001), low-density lipoprotein (LDL) cholesterol (112.4 mg/dL vs. 102.0 mg/dL; p<0.001), high-density lipoprotein cholesterol (55.5 mg/dL vs. 65.5 mg/dL; p<0.001), total cholesterol (202.5 mg/dL vs. 185.9 mg/dL; p<0.001), body mass index (26.2 kg/m2 vs. 26.1 kg/m2; p<0.001), and abdominal circumference (103.2 cm vs. 102.5 cm; p = 0.001) 36 months post-intervention compared to baseline. ¹³⁹ The mean Framingham risk prediction score was unchanged in the control group but decreased from 6.8% at baseline to 4.5% after 36 months in the intervention group (p<0.001). ¹³⁹

Cardiovascular disease, prematurity and low birth weight, diabetes, chronic obstructive pulmonary disease, road traffic accidents, violence, trachea, bronchus, and lung cancers, and self-inflicted injuries had no rigorous and effective interventions published within this region.

North Africa / Middle East

WHO Region 15, North Africa and Middle East, is part of the WHO super region North Africa and Middle East and consists of the following countries: Algeria, Bahrain, Egypt, Iran, Iraq, Jordan, Kuwait, Lebanon, Libyan Arab Jamahiriya, Morocco, Occupied Palestinian Territory, Oman, Qatar, Saudi Arabia, Syrian Arab Republic, Tunisia, Turkey, United Arab Emirates, and Yemen. There were ten unique efficacious interventions included in our package, of which six were conducted in Iran, ^{22;141-146} two regional interventions, ^{54;55} and one in Turkey ¹⁴³. Quality scores ranged from 5 to 9 within this region.

Top 10 causes of death in 2013 (deaths)

- . Cardiovascular disease (n= 995,241)
- 2. Prematurity and low birth weight (n= 545,700)
- 3. Ischemic heart disease (n= 493,213)
- 4. Diabetes (n= 326,678)
- 5. Cerebrovascular disease (n= 312,984)
- 6. Chronic obstructive pulmonary disease (n= 306,723)
- 7. Road traffic accidents (n= 296,146)
- 8. Trachea, bronchus, lung cancers (n= 190,598)
- 9. Hypertensive heart disease (n= 189,321)
- 10. Congenital disease (n=183,580)

TABLE 1. Top Three Interventions per the Top 10 Causes of Death in North Africa, Middle East									
TOP 10 CAUSES OF DEATH	INTERVENTIONS	INTERVENTIONS							
1. Cardiovascular disease	Metformin and Intensive lifestyle change ¹⁴	Protein and glycemic control diet ¹⁵	Lifestyle counseling to obese groups ¹⁶						
2. Prematurity and low birth weight	Magnesium sulfate treatment ¹⁴¹	Nurse-led relaxation sessions ¹⁴²	Erythromycin vs. ursodeoxycholic ¹⁴³						
3. Ischemic heart disease	Rehabilitation with family support ²²	Vaccinium arctostaphylos L. fruit extract ¹⁴⁴	Isfahan Healthy Heart Programme ¹⁴⁵						
4. Diabetes	Vitamin D supplementation on gestational diabetes ¹⁴⁶	Metformin in obese children ³²	Tailored dietary advice and education ³³						
5. Cerebrovascular disease	Isfahan Healthy Heart Programme ¹⁴⁵	Proactive multifactorial intervention on CVD risk ⁵⁴	Proactive multifactorial intervention on CVD risk ⁵⁵						
6. Chronic obstructive pulmonary disease	Azithromycin ⁵⁶	Tiotropium ³⁰	Smoking behavior intervention ³¹						
7. Road traffic accidents	The Checkpoints Program ³⁵	"Skipper" Designated Driver Program ³⁷	Road safety education ⁶⁹						
8. Trachea, bronchus, lung cancers	Motivational interviewing ²⁷	Communities That Care program ⁵⁹	State cigarette taxes ²⁸						
9. Hypertensive heart disease	Proactive multifactorial intervention on CVD risk ⁵⁴	Proactive multifactorial intervention on CVD risk ⁵⁵	Losartan for left ventricular atrophy ¹²⁰						
10. Congenital disease	Prenatal alcohol use intervention ¹⁴⁷	Multi-component physician intervention 148	Folic acid post first trimester ¹⁴⁹						

TABLE 2. Intervention quality score	distribu	tion by	causes	of death	; North	Africa, N	diddle E	ast		
CAUSES OF DEATH	INTERVENTION QUALITY SCORE									
	1	2	3	4	5	6	7	8	9	10
Cardiovascular disease										
Prematurity and low birth weight						11	1			
Ischemic heart disease						1	1		/	
Diabetes						1				
Cerebrovascular disease				✓	1	1				
Chronic obstructive pulmonary disease										
Road traffic accidents										
Trachea, bronchus, lung cancers										
Hypertensive heart disease					1	1				
Congenital disease										

Notes. Intervention color key: behavioral interventions are in orange, structural interventions in black, and therapeutic/medicinal are in green

Select efficacious intervention descriptions evaluated and published within region

Prematurity and low birth weight Three RCT study design protocols were efficacious in reducing low birth weight in premature infants. $^{141-143}$ One study investigated the effects of administering magnesium sulfate to pregnant women and discovered that it increased the active phase of labor up to 77% and also reduced the risk of respiratory distress syndrome significantly (p = 0.002) as compared to a control group. 141 Another successful intervention focused on administering routine prenatal care along with applied relaxation training sessions to high anxiety level pregnant women and resulted in significant reductions in low birth weight in comparison with the control group, who just received routine prenatal care (p = 0.009). 142 A third study looked at the effectiveness of erythromycin and ursodeoxycholic acid in preterm infants and showed that the time it took to reach full feeding was significantly shorter in infants in the erythromycin group as compared to that of infants from the placebo group (p = 0.014). 143

Ischemic heart disease Three protocols were efficacious in reducing risk factors for coronary artery disease. One study examined improving lifestyle behaviors in an at-risk population 145, another physical activity coupled with familial support in patients with coronary heart disease post-discharge 22, and the effects of fruit extract of *Vaccinium arctosta-pylos L*. (a plant rich in anthocyanins) in hyperlipidemic adult patients 144. Methods included controlled trials. 22; 144; 145 Protocols found increased physical activity in the intervention group $(p < 0.001)^{22}$, Varctostaphylos fruit extract to significantly reduce total cholesterol (p < 0.001) compared to placebo 144, and prevalence of major risk factors for coronary artery disease (CAD) decreased in both intervention and reference groups, while nutritional habits and smoking behaviors decreased more significantly in the intervention group as compared to the reference group (p < 0.05) and (p < 0.03) respectively). 145

Diabetes One efficacious study focused on how vitamin D supplementation would have an effect on metabolic status of gestational diabetes. He from the study resulted in a significant decrease in concentrations of fasting plasma glucose in the intervention group (p<0.001) as well as in serum insulin (p = 0.01).

Cerebrovascular disease | Three protocols focused on the prevention of cerebrovascular disease by prevention of cardiovascular disease risk factors. $^{54;55;145}$ The first examined the efficacy of the Isfahan Healthy Heart Programme in improving lifestyle behaviors in a population at risk for developing cardiovascular diseases. 145 After 5 years of intervention, members in the intervention group improved their nutritional habits with respect to fruit and vegetable consumption and used more unsaturated fat and less salt in their diets (all p < 0.05). 145 Two additional protocols focused on the prevention of cerebrovascular disease by a proactive multifactorial intervention (PMI) approach, based on single-pill amlodipine/atorvastatin, addressing cardiovascular risk factors. $^{54;55}$ Intervention subjects were hypertensive patients. One protocol found that PMI reduced coronary heart disease risk compared to usual care (UC) in Pacific Asian populations (-37.1% vs. -3.5%, p < 0.001). 54 The other found that despite mean baseline blood pressure and Framingham CHD risk being higher in the proactive intervention group compared to the UC group, the mean CHD risk post-intervention was 12.5% in the PMI group compared to 16.3% in the UC group (p < 0.001). 55

Hypertensive heart disease Two randomized trial protocols focused on the prevention of hypertensive heart disease, addressing cardiovascular risk factors. $^{54;55}$ Intervention subjects were hypertensive patients. Interventions included a proactive multifactorial intervention (PMI) using single-pill amlodipine/atorvastatin among hypertensive patients. $^{54:}$ 55 Results include mean absolute Framingham 10-year coronary heart disease risk at week 52 of 12.5% in PMI group and 16.3% in the usual care group (p<0.001), 55 greater reduction in calculated coronary heart disease risk compared with usual care in both hypertensive patients living in Pacific Asian (-37.1% vs. -3.5%%, p<0.001) and non-Pacific Asian regions (-31.1% vs. -4.2%; p<0.001), 54 greater change from baseline at week 52 in PMI group compared to the usual care group for systolic blood pressure (-19.8% vs. -10%; p<0.001), 55 diastolic blood pressure (-10.5% vs. -5.3%; p<0.001), 55 total cholesterol (-17.4% vs. 0,7%; p<0.001), 55 as well as LDL cholesterol (-25.6% vs. 2.7%; p<0.001).

Cardiovascular disease, chronic obstructive pulmonary disease, road traffic accidents, trachea, bronchus, lung cancers, and congenital disease had no rigorous and effective interventions published within this region.

North America, High Income

WHO Region 16, North America High Income, is part of the WHO super region High Income and consists of the following countries: Canada and the United States. There were 23 unique efficacious interventions included in our package, of which 19 were conducted in the United States^{14, 16; 20, 24; 27; 28; 30; 35; 38; 40; 57; 59; 106; 120; 150-157 and 2 in Canada. ^{20; 138; 154} Quality scores ranged from 4 to 10 within this region.}

Top 10 causes of death in 2013 (deaths)

- 1. Cardiovascular disease (n= 958,837)
- 2. Ischemic heart disease (n= 598,941)
- 3. Trachea, bronchus, lung cancers (n= 367,207)
- 4. Neurodegenerative disorder (n= 343,422)
- 5. Diabetes (n= 304,169)
- 6. Chronic obstructive pulmonary disease (n= 297,530)
- 7. Cerebrovascular disease (n= 181,761)
- 8. Prematurity and low birth weight (n= 174,471)
- 9. Road traffic accidents (n= 148,035)
- 10. Hypertensive heart disease (n=116,810)

TOP 10 CAUSES OF DEATH	INTERVENTIONS		
1. Cardiovascular disease	Metformin and Intensive lifestyle change ¹⁴	Lifestyle counseling to obese groups ¹⁶	Exercise program for overweight children ¹⁵⁰
2. Ischemic heart disease	Oral antiplatelet therapy post percutaneous coronary intervention ²⁰	B-blockade and nurse management ¹⁵¹	Statin intervention ¹³⁸
3. Trachea, bronchus, lung cancers	Motivational interviewing ²⁷	Communities That Care program ¹⁵⁸	State cigarette taxes ²⁸
4. Neurodegenerative disorder	Liquid flavanol consumption ¹⁰⁷		
5. Diabetes	Diabetes lifestyle prevention program ¹⁰⁶	Lifestyle behavior education program ¹⁵²	Lifestyle intervention and/or statins in type II diabetes ¹⁵³
6. Chronic obstructive pulmonary disease	Tiotropium ³⁰	Smoking cessation program ¹⁵⁴	Azithromycin ⁵⁶
7. Cerebrovascular disease	Health Belief Model Telephonic Intervention ²⁴	Multicomponent warfarin management program ¹⁵⁵	Gemfibrozil ¹⁵⁶
8. Prematurity and low birth weight	Maternal tailored counseling sessions ⁵⁷	Maternal behavioral intervention ¹⁵⁷	Maternal micronutrien supplementation ¹⁸
9. Road traffic accidents	The Checkpoints Program ³⁵	"Skipper" Designated Driver Program ³⁷	Road safety education for adolescents ¹³⁷
10. Hypertensive heart disease	Family Healthware web- based tool ³⁸	Losartan ⁴⁰	Losartan ¹²⁰

TABLE 2. Intervention quality score	a.st. ibut			- acatii	,						
CAUSES OF DEATH	INTERVENTION QUALITY SCORE										
	1	2	3	4	5	6	7	8	9	10	
Cardiovascular disease				✓	✓	1					
Ischemic heart disease								1	✓	1	
Trachea, bronchus, and lung cancers						1	1	1			
Neurodegenerative disorders											
Diabetes					1		//				
Chronic obstructive pulmonary disorder						/	1				
Cerebrovascular disease								/ //			
Prematurity and low birth weight						/	/				
Road traffic accidents						✓					
Hypertensive heart disease							11	1			

Notes. Intervention color key: behavioral interventions are in orange, structural interventions in black, and therapeutic/medicinal are in green

Select efficacious intervention descriptions evaluated and published within region

Cardiovascular disease Three protocols were efficacious in reducing cardiovascular biomarkers in order to prevent cardiovascular disease. $^{14;16;150}$ Interventions ranged from metformin supplementation 14 to meal replacements and weight loss medications 16 to child exercise programs examining oxidative stress. 150 Study participants included individuals with impaired glucose tolerance, 14 obese adults, 16 and overweight/obese children. 150 All interventions employed randomized control trials. Results included decreased triglycerides ($p < 0.01^{14}$; $p < 0.05^{16}$), increased HDL-C ($p < 0.01^{14}$; $p < 0.05^{16}$), increased weight loss ($p < 0.05^{16}$) decreased BMI ($p < 0.01^{14}$; $p < 0.001^{150}$), and decreased mean waist circumference ($p = 0.001^{150}$).

Ischemic heart disease Three protocols focused on cardiac outcomes by intervention of low-dose carvedilol coupled with nurse management in hospitalized patients with heart failure ¹⁵¹, fluvastatin regimen following successful first (Percutaneous Coronary Intervention) PCI with stable or unstable angina or silent ischemia ¹³⁸, and clopidogrel regimen in patients undergoing PCI or deemed high likelihood of undergoing PCI ²⁰ by randomized double-blind placebo controlled design ^{20; 138} and randomized trial design ¹⁵¹. Studies found major adverse cardiac events (MACE)-free survival time was significantly longer in fluvastatin group (p = 0.01) and 21.4% in fluvastatin group and 26.7% in placebo group to have at least one MACE (RR= 0.78, p = 0.01) ¹³⁸, New York Heart Association class improved (p = 0.01) and total heart failure re-hospitalizations were reduced (p = 0.02). ¹⁵¹ and clopidogrel therapy associated with 26.9% reduced in the combined risk of death, myocardial infarction or stroke (p = 0.02). ²⁰

Trachea, bronchus, and lung cancers Three interventions efficaciously reduced smoking prevalence in order to prevent trachea, bronchus, and lung cancers. $^{27;28;158}$ Protocols included motivational interviewing, 27 a community-based substance use prevention, 158 and a tax increase. 28 Studies drew participants from Baltimore City Head Start caregivers, 27 public school fifth-grade students, 158 and recent mothers. 28 One study found that self-reported smoking abstinence prevalence was significantly higher in the intervention group as compared to the control group (adjusted RR: 1.13 with 95% CI of 1.01-1.27; p<0.05). 158 Another found that household air nicotine levels were significantly lower in the motivational interviewing intervention group as compared to the control group (p<0.05). 27 The last study found that for each \$1.00 increase in cigarette tax, the lowest educated women decreased their smoking by 14 to 22 cigarettes per month. 28

Diabetes | There were three efficacious protocols that were focused on the prevention of diabetes. One study focused on a peer-led lifestyle intervention for overweight, prediabetic adults and resulted in a significant weight loss in the intervention group compared to a control group (p<0.01). One Another study also focused on a lifestyle behavior intervention led by community health workers, which led to statistically significant differences between the intervention and control groups in regards to dietary habits (p=0.009) and waist circumference (p=0.04) in low-income Latina women. Another intensive lifestyle intervention resulted in a significant change in C-reactive protein levels in the lifestyle intervention group (p<0.001) (regardless of statin status) as compared to the standard care.

Chronic obstructive pulmonary disease (COPD) Two protocols, both randomized controlled trials, were effective in improving COPD related outcomes. 30,154 Interventions included a regimen of once-daily tiotropium (18 g) for 6 months for COPD patients 30 and a 10-week smoking cessation program for patients with asymptomatic airway obstruction that included a strong physician message and 12 group sessions using behavior modification and nicotine gum, plus either ipratropium or a placebo inhaler. 154

Results included lower number of COPD exacerbations in intervention group compared to control group (27.9% vs. 32.3%, p = 0.037)³⁰ and higher mortality rate in the usual care group compared with the special intervention group (hazard ratio = 1.18; 95% CI, 1.02-1.37; p = 0.03).¹⁵⁴

Cerebrovascular disease Three protocols focused on the prevention of cerebrovascular disease with interventions ranging from a behavioral telephonic intervention 24 , to the use of gemfibrozil 156 , to a warfarin management program 155 . The first protocol tested the effectiveness of a brief behavioral telephonic intervention in an ongoing community stroke prevention screening program on health care seeking for stroke risk. 24 Subjects in the intervention arm were 1.85 times more likely to visit a primary care physician than controls (p = 0.02) and were also more likely to discuss stroke screening results (p < 0.01). 24 Another protocol examined the effect of gemfibrozil on reduction in stroke. 156 Subjects were men with coronary heart disease and low HDL cholesterol. 156 Subjects in the gemfibrozil group were less likely to have stroke compared to subjects in the placebo group, with a relative risk reduction, adjusted for baseline variables, of 31% (p = 0.036). 156 A third protocol compared the effect of a multicomponent warfarin management program 155 to the standard care protocol and achieved a significant decrease (p < 0.05) in major bleeding, after six months, among the intervention group as compared to the standard of care. 155

Prematurity and low birth weight | There were two efficacious protocols in reducing low birth weight in premature infants. 57,157 One study utilized a cognitive-behavioral intervention aimed at reducing environmental tobacco smoke exposure and improving pregnancy outcomes for African-American women. 57 The intervention was successful in significantly improving the rates of very low birth weight (OR = 0.11 and 95% CI = 0.01-0.86; p = 0.07) and very preterm birth (OR = 0.22 and 95% CI = 0.07-0.68; p = 0.01). 57 Another study focused on an integrated behavioral intervention aimed at reducing psycho-behavioral risks in African-American women and resulted in a significant reduction of very preterm births in the intervention compared to the control group (OR = 0.42 and 95% CI = 0.19-0.93). 157

Road traffic accidents | One protocol was efficacious in increasing preventive measures to decrease road traffic injuries. The study population was made up of parent-teen American dyads. The intervention involved class sessions focused on exposing parent-teen dyads to a video and lesson on a parent-teen driving agreement to aid in safe driving during the first year of driving as a teen. This protocol used a group-randomized trial design. The protocol resulted in increased likelihood of reporting driving restrictions during bad weather (heavy rain: p<0.001; snow or ice: p<0.05; fog: p<0.01).

Hypertensive heart disease Three randomized trial protocols were effective in reducing hypertensive heart disease related risk factors and/or outcomes. $^{38;40;120}$ Interventions included a web-based tool that assessed familial risk for diseases and provided personalized risk-tailored messages 38 as well as once-daily losartan- or atenolol-based antihypertensive therapy to hypertensive patients 40 and hypertensive patients with left ventricular atrophy. 120 Individuals in the intervention group were more likely to increase daily fruit and vegetable consumption from 5 or fewer servings a day to 5 or more servings a day (OR=1.29; 95% CI, 1.05-1.58), increase physical activity to 5-6 times a week for 30 minutes or more a week (OR=1.47, 95% CI: 1.08-1.98), and less likely to move from not having cholesterol screening in the last 5 years to having their cholesterol measured within 5 years (OR= 0.34, 95% CI: 0.17-0.67). Lower risk of new on-set atrial fibrillation (relative risk= 0.67; p<0.001), 40 fewer composite end points (hazard ratio=0.60, p=0.03) and strokes (hazard ratio=0.49, p = 0.01) in patients who developed new-onset atrial fibrillation, 40 and lower risk of fatal (hazard ratio=0.65; 95%CI 0.43-0.96; p = 0.032) 120 as well as atherothrombotic stroke (hazard ratio=0.72; 95%CI 0.59-0.88; p = 0.001) 120 were found in those treated with losartan compared to those treated with atenolol.

Neurodegenerative disorders had no rigorous and effective interventions published within this region.

Oceania

WHO Region 17, Oceania, is part of the WHO super region East Asia and Pacific and consists of the following countries: Fiji, Kiribati, Marshall Islands, Micronesia, Samoa, Solomon Islands, Tonga, and Vanuatu. There were no rigorous and effective interventions published within this region.

Top 10 causes of death in 2013 (deaths)

- . Colon and rectum cancers (n= 494,095)
- 2. Birth asphyxia and birth trauma (n= 55,451)
- 3. Prematurity and low birth weight (n= 32,983)
- 4. Cardiovascular disease (n= 18,456)
- 5. Diabetes (n=16,891)
- 6. Ischemic heart disease (n= 10,675)
- 7. Chronic obstructive pulmonary disease (n= 9,651)
- 8. Road traffic accidents (n= 4,899)
- 9. Trachea, bronchus, lung cancers (n= 4,381)
- 10. Diarrheal diseases (n= 3,886)

TABLE 1. Top Three Interventions per t	he Top 10 Causes of Deat	h in Oceania	
TOP 10 CAUSES OF DEATH	INTERVENTIONS		
1. Colon and rectum cancers	Flexible sigmoidoscopy screening ⁹⁷	Aspirin in cancer prevention98	Telephone counseling and screening ⁹⁹
2. Birth asphyxia and birth trauma	Performance-based payment of health care providers ⁶⁶	WHO Essential Newborn Care program ⁶⁷	Tranexamic Acid on Clopidogrel ⁶⁸
3. Prematurity and low birth weight	Maternal Micronutrient Supplementation ⁶⁵	Pregnancy Deworming and iron-folate supplementation ⁹⁵	Micronutrient Supplementation ⁹⁶
4. Cardiovascular disease	Metformin and Intensive lifestyle change ¹⁴	Protein and glycemic control diet ¹⁵	Lifestyle counseling to obese groups ¹⁶
5. Diabetes	Integrated community management of diabetes ⁷⁷	Metformin in obese children ³²	Tailored dietary advice and education ³³
6. Ischemic heart disease	Oral antiplatelet therapy post percutaneous coronary intervention ²⁰	Promotional stair- climbing program ²¹	Rehabilitation with family support ²²
7. Chronic obstructive pulmonary disease	Azithromycin ⁵⁶	Tiotropium ³⁰	Smoking behavior intervention ³¹
8. Road traffic accidents	Road safety and helmet promotion ⁸¹	The Checkpoints Program ³⁵	"Skipper" Designated Driver Program ³⁷
9. Trachea, bronchus, lung cancers	Smoking behavior intervention ³¹	Motivational interviewing ²⁷	Communities That Care program ¹⁵⁸
10. Diarrheal diseases	Hand washing promotion program ¹⁵⁹	Ceramic water purifiers ¹⁶⁰	Zinc supplementation to low birth weight infants ¹⁶¹

Notes. green = intervention was studied within WHO region; red = intervention was studied outside of region

There were no rigorous and effective interventions published within this region.

Sub-Saharan Africa, Central

WHO Region 18, Central Sub-Saharan Africa, is part of the WHO super region Sub-Saharan Africa and consists of the following countries: Angola, Central African Republic, Congo, the Democratic Republic of Congo, Equatorial Guinea, and Gabon. There were three local efficacious interventions included in our package, of which one was conducted in the Democratic Republic of Congo, ⁶⁷ one in Equatorial Guinea, ¹⁶² and one regional intervention. ¹⁶³ Quality scores ranged from 4 to 7 within this region.

Top 10 causes of death in 2013 (deaths)

- 1. Prematurity and low birth weight (n= 817,466)
- 2. Chronic obstructive pulmonary disease (n= 155,126)
- 3. Malaria (n= 130,363)
- 4. Cardiovascular disease (n=127,459)
- 5. Birth asphyxia and birth trauma (n= 127,219)
- 6. HIV/AIDS (n=125,845)
- 7. Diarrheal diseases (n= 121,867)
- 8. Neonatal infections (n= 115,719)
- O. Congenital disease (n= 82,927)
- 10. Diabetes (n= 61,174)

TABLE 1. Top Three Interventions per	the Top 10 Causes of Dea	th in Central Sub-Sahara	n Africa
TOP 10 CAUSES OF DEATH	INTERVENTIONS		
1. Prematurity and low birth weight	Iron/folic acid supplementation and malaria prophylaxis ¹⁶³	Chloroquine prophylaxis or iron-folic acid supplementation ¹⁶⁴	Sulphadozine- pyrimethamine and malaria treatment ¹⁶⁵
2. Chronic obstructive pulmonary disease	Azithromycin ⁵⁶	Tiotropium ³⁰	Smoking behavior intervention ³¹
3. Malaria	Insecticidal bed nets and residual spraying ¹⁶²	Community-based larviciding ¹⁶⁶	Intermittent Preventive Therapy and artemether- lumefantrine ¹⁶⁷
4. Cardiovascular disease	Metformin and Intensive lifestyle change ¹⁴	Protein and glycemic control diet ¹⁵	Lifestyle counseling to obese groups ¹⁶
5. Birth asphyxia and birth trauma	WHO Essential Newborn Care program ⁶⁷	Performance-based payment of health care providers ⁶⁶	Tranexamic Acid on Clopidogrel ⁶⁸
6. HIV/AIDS	Male circumcision and HIV risk education ¹⁶⁸	Male circumcision ¹⁶⁹	HIV and alcohol risk reduction program ¹⁷⁰
7. Diarrheal diseases	Diapering, Food- Preparation, Hand- Washing Equipment ¹⁷¹	Ceramic water filter ¹⁷²	Water disinfection and safe storage ¹⁷³
8. Neonatal infections	WHO Essential Newborn Care program ⁶⁷	Iron/folic acid supplementation and malaria prophylaxis ¹⁶³	Trained birthing assistant- based intervention ⁹³
9. Congenital disease	Folic acid fortification of staple foods ¹⁷⁴	Prenatal alcohol use intervention ¹⁴⁷	Multi-component physician intervention ¹⁴⁸
10. Diabetes	Metformin in obese children ³²	Tailored dietary advice and education ³³	Diabetic smoking cessation program ⁷⁰

CAUSES OF DEATH	INTERVENTION QUALITY SCORE									
	1	2	3	4	5	6	7	8	9	10
Prematurity and low birth weight				✓						
Chronic obstructive pulmonary disease										
Malaria							✓			
Cardiovascular disease										
Birth asphyxia and birth trauma					1					
HIV/AIDS										
Diarrheal disease										
Neonatal infections				1			1			
Congenital disease										
Diabetes										

Notes. Intervention color key: behavioral interventions are in orange, structural interventions in black, and therapeutic/medicinal are in green

Select efficacious intervention descriptions evaluated and published within region

Prematurity and low birth weight | One efficacious intervention looked at the effects of the combination of iron and folic acid supplements and prenatal antimalaria prophylaxis on neonatal mortality in countries in Sub-Saharan Africa. Infants of mothers who received this intervention during pregnancy showed a significant reduction in neonatal death (HR = 0.76, 95% CI = 0.58-0.99). Properties of the combination of iron and folic acid supplements and prenatal antimalaria prophylaxis on neonatal mortality in countries in Sub-Saharan Africa. Infants of mothers who received this intervention during pregnancy showed a significant reduction in neonatal death (HR = 0.76, 95% CI = 0.58-0.99).

Malaria One intervention, which focused on distributing long-lasting insecticidal nets (LLIN) and biannual indoor residual spraying (IRS) in households in Equatorial Guinea and used historical control groups, found that children 1-4 years old had a lower prevalence of Malaria due to the intervention (OR for LLIN = 0.64, 95% CI = 0.55-0.74 and OR for IRS = 0.80, 95% CI = 0.62-1.03). 162

Birth asphyxia and birth trauma | One protocol analyzing the effect of training birth attendants in rural Democratic Republic of Congo using the WHO Essential Newborn Care (ENC) program and an adaptation of the neonatal resuscitation program (NRP) was found efficacious in reducing neonatal morality 67 . The secondary analysis, using an active baseline design and a cluster-randomized trial found a decline in the risk of perinatal mortality during the year following ENC training (RR=0.73, 95% CI= 0.56-0.96) 67 .

Neonatal infections | Two efficacious protocols focused on the enhanced training of birth attendants as well as iron and folic acid supplements. $^{67;163}$ One intervention succeeded in reducing perinatal mortality in a rural area of the Democratic Republic of Congo by using the WHO Essential Newborn Care program to train birth attendants (RR = 0.8, 95% CI: 0.66-0.97). Another intervention looked at the effects of the combination of iron and folic acid supplements and prenatal antimalaria prophylaxis on neonatal mortality in countries in Sub-Saharan Africa. Infants of mothers who received this intervention during pregnancy showed a significant reduction in neonatal death (HR = 0.76, 95% CI = 0.58-0.99).

 $Chronic \ obstructive \ pulmonary \ disease, cardiovas cular \ disease, diarrheal \ disease, HIV/AIDS, congenital \ disease, and \ diabetes \ had \ no \ rigorous \ and \ effective \ interventions \ published \ within \ this \ region.$

Sub-Saharan Africa, East

WHO Region 19, East Sub-Saharan Africa, is part of the WHO super region Sub-Saharan Africa and consists of the following countries: Burundi, Comoros, Djibouti, Eritrea, Ethiopia, Kenya, Madagascar, Malawi, Mauritius, Mozambique, Rwanda, Seychelles, Somalia, Sudan, Tanzania, Uganda, and Zambia. There were 12 local efficacious interventions included in our package, of which two were conducted in Uganda, 164; 175 two in Malawi, 167; 176 one in Mozambique, 165 two in Kenya, 169; 177 two in Tanzania, 166; 178 one in South Africa and Zimbabwe, 172 one in Rwanda, 66 and one regional intervention. 163 Quality scores ranged from 4 to 10 within this region.

Top 10 causes of death in 2013 (deaths)

- 1. Prematurity and low birth weight (n= 2,285,003)
- 2. HIV/AIDS (n=615,993)
- 3. Cardiovascular disease (n= 381,046)
- 4. Malaria (n= 377,115)
- 5. Chronic obstructive pulmonary disease (n= 355,959)
- 6. Neonatal infections (n= 353,318)
- 7. Diarrheal diseases (n= 249,847)
- 8. Birth asphyxia and birth trauma (n= 249,683)
- 9. Road traffic accidents (n= 208,870)
- 10. Tuberculosis (n=172,085)

TABLE 1. Top Three Interventions per t	he Top 10 Causes of Dea	th in East Sub-Saharan Af	rica
TOP 10 CAUSES OF DEATH	INTERVENTIONS		
I. Prematurity and low birth weight	Chloroquine prophylaxis or iron-folic acid supplementation ¹⁶⁴	Sulphadozine- pyrimethamine and malaria treatment ¹⁶⁵	Intermittent Preventive Treatment ¹⁷⁵
2. HIV/AIDS	Male circumcision ¹⁶⁹	Metronidazole for potential HIV+ patients ¹⁷⁷	Poverty reduction ¹⁷⁶
3. Cardiovascular disease	Metformin and Intensive lifestyle change ¹⁴	Protein and glycemic control diet ¹⁵	Lifestyle counseling to obese groups ¹⁶
1. Malaria	Community-based larviciding ¹⁶⁶	Intermittent Preventive Therapy and artemether- lumefantrine ¹⁶⁷	Sulphadozine- pyrimethamine and malaria treatment ¹⁶⁵
5. Chronic obstructive pulmonary disease	Azithromycin ⁵⁶	Tiotropium ³⁰	Smoking behavior intervention ³¹
6. Neonatal infections	Iron/folic acid supplementation and malaria prophylaxis ¹⁶³	WHO Essential Newborn Care program ⁶⁷	Trained birthing assistant-based intervention ⁹³
7. Diarrheal diseases	Ceramic water filter ¹⁷²	Diapering, Food- Preparation, Hand- Washing Equipment ¹⁷¹	Water disinfection and safe storage ¹⁷³
3. Birth asphyxia and birth trauma	Performance-based payment of health care providers ⁶⁶	WHO Essential Newborn Care program ⁶⁷	Tranexamic Acid on Clopidogrel ⁶⁸
). Road traffic accidents	Road safety education ⁶⁹	The Checkpoints Program ³⁵	"Skipper" Designated Driver Program ³⁷
0. Tuberculosis	Intradermal M. vaccae immunization ¹⁷⁸	Isoniazid preventive therapy ¹⁷⁹	Cotrimoxazole prophylaxis ¹⁸⁰

SUB-SAHARAN AFRICA, EAST WHO REGION 19

TABLE 2. Intervention quality score distribution by causes of death; East Sub-Saharan Africa										
CAUSES OF DEATH	INTERVENTION QUALITY SCORE									
	1	2	3	4	5	6	7	8	9	10
Prematurity and low birth weight					1	11				
HIV/AIDS					1		1	1		
Cardiovascular disease										
Malaria							1	11		
Chronic obstructive pulmonary disease										
Neonatal infections				1						
Diarrheal disease										1
Birth asphyxia and birth trauma						1				
Road traffic accidents										
Tuberculosis							1			

Notes. Intervention color key: behavioral interventions are in orange, structural interventions in black, and therapeutic/medicinal are in green

Select efficacious intervention descriptions evaluated and published within region

Prematurity and low birth weight One efficacious intervention looked at the effects of the combination of weekly chloroquine prophylaxis and daily iron-folic acid supplementation on infant birth weight and resulted in a significant increase in mean birth weight (p = 0.03) and a reduction in low birth weight (p = 0.009) than the control group. ¹⁶⁴ One protocol looked at the effects of a double dose of sulphadoxine-pyrimethamine on malarial infection during pregnancy as well as low birth weight in infants and found a relative risk of 1.39 (95% CI = 0.80-2.40) for low birth weight infants. ¹⁶⁵ An intermittent preventive treatment of malaria in pregnancy also showed to have effects on low birth weight in infants. ¹⁷⁵ The study indicated that in pregnant women, an intermittent preventive treatment of malaria led to a 6.3% proportion of low birth weight in the intervention group compared to the control group (p < 0.03). ¹⁷⁵

HIV/AIDS | Three protocols focused on the prevention of HIV by improvement in known modifiable HIV risk factors. 109 ; 176 ; Interventions ranged from male circumcision 169 to oral treatment 177 to cash payments aimed at reducing HIV-related poverty. 176 Study participants included young men, 169 reproductive-aged women at risk for HIV, 177 and young school-aged girls. 176 All interventions used an RCT study design, comparing an intervention to a control group. 169 ; 169 ; 176 ; 177 As compared to the control group, intervention participants reported lower sexually transmitted infections sero-positivity (HR of bacterial vaginosis: 0.55 with 95% CI: 0.49-0.63, p<0.001 177 ; HSV-2 adjusted OR: 0.24 with 95% CI: 0.09-0.65 176) and lower HIV prevalence (p = 0.02 169 ; adjusted OR: 0.36 with 95% CI: 0.14-0.91 176).

Malaria | There were three efficacious protocols for preventing Malaria in this region. $^{165-167}$ One intervention focused on larviciding in certain areas of Dar es Salaam, Tanzania and found that the odds of individuals living in these areas being infected with Malaria was 21% lower than those who lived in untreated areas (OR: 0.79, 95% CI: 0.66-0.93). 166 Another intervention focused on intermittent preventive therapy post-discharge (IPTpd) in children aged 4-59 months who were admitted to hospitals in Malawi for severe malarial anaemia. 167 The study found that the intervention had the greatest protective effect 1-3 months into the study period, where less primary events occurred in children in the intervention group (p = 0.01) as compared to the control group. 167 One protocol looked at the effects of a double dose of sulphadoxine-pyrimethamine on malarial infection during pregnancy and found that after a second dose the prevalence of malaria in the placebo group compared to the intervention group had a relative risk of 2.24 (95% CI: 1.34-3.75). 165

SUB-SAHARAN AFRICA, EAST WHO REGION 19

Neonatal infections | One efficacious intervention looked at the effects of the combination of iron and folic acid supplements and prenatal antimalaria prophylaxis on neonatal mortality in countries in Sub-Saharan Africa. ¹⁶³ Infants of mothers who received this intervention during pregnancy showed a significant reduction in neonatal death (HR = 0.76, 95% CI = 0.58-0.99). ¹⁶³

Diarrheal disease | One protocol that was found efficacious in reducing diarrheal disease entailed the use of a ceramic water filter among households in rural South Africa and Zimbabwe. 172 In the households that received the intervention, drinking water showed reduced E. coli counts (RR = .67, 95% CI: 0.5-0.89; p = 0.006) and the incidence for diarrhea was much lower among filter users (IRR 0.20, p<0.001). 172

Birth asphyxia and birth trauma | One protocol assessed a performance-based payment of health-care providers and was found efficacious in the use and quality of child and maternal care services in health-care facilities in Rwanda⁶⁶. A survey of facilities found the intervention group to have a 23% (p = 0.017) increase in number of institutional deliveries and a 56% (p = 0.004) increase in number of preventive care visits by children aged 23 months or younger and 132% (p = 0.000) and an increase in preventive care visits by children between 24 and 59 months⁶⁶.

Road traffic accidents | One protocol was effective in improving road traffic compliance among motorcyclists through a road safety educational program. 69 Three months after the intervention, compliance among the intervention arm was at 70% an among the control 18%, as statistically significant difference (p<0.05). 69

Tuberculosis One protocol was efficacious in the prevention of tuberculosis. This randomized, placebo-controlled trial administered five intradermal doses of M.vaccae or placebo to HIV-infected patients with CD4 cell counts of at least 200cells/ml and a Bacille Calmette–Guerin scar and resulted in hazard ratio of 0.61 (p = 0.03) for definite tuberculosis comparing vaccine to placebo.

Cardiovascular disease and chronic obstructive pulmonary disease had no rigorous and effective interventions published within this region.

Sub-Saharan Africa, Southern

WHO Region 20, Southern Sub-Saharan Africa, is part of the WHO super region Sub-Saharan Africa and consists of the following countries: Botswana, Lesotho, Namibia, South Africa, Swaziland, and Zimbabwe. There were six unique local efficacious interventions included in our package, of which six were conducted in South Africa^{168;} ^{170; 179-181} and one regional intervention. ¹⁶³ Quality scores ranged from 4 to 7 within this region.

Top 10 causes of death in 2013 (deaths)

- 1. Prematurity and low birth weight (n= 473,818)
- 2. HIV/AIDS (n= 302,128)
- 3. Cardiovascular disease (n= 119,521)
- 4. Birth asphyxia and birth trauma (n= 97,617)
- 5. Chronic obstructive pulmonary disease (n= 94,238)
- 6. Diabetes (n= 79,353)
- 7. Cerebrovascular disease (n= 45,645)
- 8. Road traffic accidents (n= 43,202)
- 9. Neonatal infections (n= 38,881)
- 10. Tuberculosis (n= 38,068)

TABLE 1. Top Three Interventions per t	he Top 10 Causes of Deat	th in Southern Sub-Sahara	an Africa
TOP 10 CAUSES OF DEATH	INTERVENTIONS		
Prematurity and low birth weight	Iron/folic acid supplementation and malaria prophylaxis ¹⁶³	Chloroquine prophylaxis or iron-folic acid supplementation ¹⁶⁴	Sulphadozine- pyrimethamine and malaria treatment ¹⁶⁵
2. HIV/AIDS	Male circumcision and HIV risk education ¹⁶⁸	HIV and alcohol risk reduction program ¹⁷⁰	HIV prevention motivational counseling ¹⁸¹
3. Cardiovascular disease	Metformin and Intensive lifestyle change ¹⁴	Protein and glycemic control diet ¹⁵	Lifestyle counseling to obese groups ¹⁶
4. Birth asphyxia and birth trauma	Performance-based payment of health care providers ⁶⁶	WHO Essential Newborn Care program ⁶⁷	Tranexamic Acid on Clopidogrel ⁶⁸
5. Chronic obstructive pulmonary disease	Azithromycin ⁵⁶	Tiotropium ³⁰	Smoking behavior intervention ³¹
6. Diabetes	Metformin in obese children ³²	Tailored dietary advice and education ³³	Diabetic smoking cessation program ⁷⁰
7. Cerebrovascular disease	Exercise to Enhance Mobility Post-stroke ²³	Health Belief Model Telephonic Intervention ²⁴	Tailored dietary advice and education ²⁵
8. Road traffic accidents	Road safety education ⁶⁹	The Checkpoints Program ³⁵	"Skipper" Designated Driver Program ³⁷
9. Neonatal infections	Iron/folic acid supplementation and malaria prophylaxis ¹⁶³	WHO Essential Newborn Care program ⁶⁷	Trained birthing assistant-based intervention ⁹³
10. Tuberculosis	Isoniazid preventive therapy ¹⁷⁹	Cotrimoxazole prophylaxis ¹⁸⁰	Intradermal M. vaccae immunization ¹⁷⁸

TABLE 2. Intervention quality score	distrib	ution by	causes	of deatl	n; South	ern Sub	-Saharaı	n Africa		
CAUSES OF DEATH	INTERVENTION QUALITY SCORE									
	1	2	3	4	5	6	7	8	9	10
Prematurity and low birth weight				1						
HIV/AIDS							1	11		
Cardiovascular disease										
Birth asphyxia and birth trauma										
Chronic obstructive pulmonary disease										
Diabetes										
Cerebrovascular disease										
Road traffic accidents										
Neonatal infections		1								
Tuberculosis					/	1				

Notes. Intervention color key: behavioral interventions are in orange, structural interventions in black, and therapeutic/medicinal are in green

Select efficacious intervention descriptions evaluated and published within region

Prematurity and low birth weight | One efficacious intervention looked at the effects of the combination of iron and folic acid supplements and prenatal antimalaria prophylaxis on neonatal mortality in countries in Sub-Saharan Africa. Infants of mothers who received this intervention during pregnancy showed a significant reduction in neonatal death (HR = 0.76, 95% CI: 0.58-0.99). | 163

HIV/AIDS | Three protocols focused on the prevention of HIV by improvement in HIV risk factors. $^{168;170;181}$ Interventions ranged from safe sex motivational counseling. 181 to male circumcision. 168 to alcohol-focused risk-reduction counseling. 170 Study participants included uncircumcised HIV-negative young men, 168 men and women in Cape Town, South Africa, 170 people living with HIV on ART. As compared to the control group, intervention participants reported more frequent condom use (p<0.05 170 ; p<0.001 181), lower HIV incidence (p = 0.00049 168), and fewer acts of drinking in sexual contexts (p<0.05 170).

Neonatal infections | One efficacious intervention looked at the effects of the combination of iron and folic acid supplements and prenatal antimalaria prophylaxis on neonatal mortality in countries in Sub-Saharan Africa. 163 Infants of mothers who received this intervention during pregnancy showed a significant reduction in neonatal death (HR = 0.76, 95% CI: 0.58-0.99). 163

Tuberculosis | Two protocols were effective in preventing tuberculosis related outcomes. One was a randomized trial that included self-administration of isoniazid, 300 mg/d, by HIV-infected male employees of a gold-mining company¹⁷⁹ and the other was a cohort study using historical controls that included a regimen of cotrimoxazole prophylaxis 960 mg once daily for adults with active TB. ¹⁸⁰ The incidence rate ratio for the effect of clinic enrollment on TB incidence was 0.68 (p = 0.03), ¹⁷⁹ the mortality at 6 months was 29% lower in intervention group than that in the control group (p < 0.001), ¹⁸⁰ a higher percentage of individuals from control group (12.1%) had sputum positive TB compared to intervention group (8.9%) (p = 0.02), ¹⁸⁰ and intervention group had more time to death (98 mean days) compared to the control group (58.5 mean days) (p < 0.001). ¹⁸⁰

Cardiovascular disease, birth asphyxia and birth trauma, chronic obstructive pulmonary disease, diabetes, cerebrovascular disease, and road traffic accidents had no rigorous and effective interventions published within this region.

Sub-Saharan Africa, West

WHO Region 21, West Sub-Saharan Africa, is part of the WHO super region Sub-Saharan Africa and consists of the following countries: Benin, Burkina Faso, Cameroon, Cape Verde, Chad, Cote d'Ivoire, Gambia, Ghana, Guinea, Guinea-Bissau, Liberia, Mali, Mauritania, Niger, Nigeria, Sao Tome and Principe, Sierra Leone, and Togo. There were two unique local efficacious interventions included in our package, of which one was conducted in Nigeria⁶⁹ and one regional intervention. ¹⁶³ The quality score of all interventions within this region was 4.

Top 10 causes of death in 2013 (deaths)

- 1. Prematurity and low birth weight (n= 2,609,557)
- 2. Malaria (n= 941,975)
- 3. Neonatal infections (n= 479,470)
- 4. Road traffic accidents (n= 445,867)
- 5. Chronic obstructive pulmonary disease (n= 417,511)
- 6. HIV/AIDS (n=412,288)
- 7. Cardiovascular disease (n= 340,390)
- 8. Birth asphyxia and birth trauma (n= 335,898)
- 9. Congenital disease (n= 309,095)
- 10. Diabetes (n= 267,653)

TABLE 1. Top Three Interventions per t	he Top 10 Causes of Deat	h in West Sub-Saharan A	frica
TOP 10 CAUSES OF DEATH	INTERVENTIONS		
1. Prematurity and low birth weight	Iron/folic acid supplementation and malaria prophylaxis ¹⁶³	Chloroquine prophylaxis or iron-folic acid supplementation ¹⁶⁴	Sulphadozine- pyrimethamine and malaria treatment ¹⁶⁵
2. Malaria	Community-based larviciding ¹⁶⁶	Intermittent Preventive Therapy and artemether- lumefantrine ¹⁶⁷	Training on bed net utilization ¹⁸²
3. Neonatal infections	Iron/folic acid supplementation and malaria prophylaxis ¹⁶³	WHO Essential Newborn Care program ⁶⁷	Trained birthing assistant-based intervention ⁹³
4. Road traffic accidents	Road safety education ⁶⁹	The Checkpoints Program ³⁵	"Skipper" Designated Driver Program ³⁷
5. Chronic obstructive pulmonary disease	Azithromycin ⁵⁶	Tiotropium ³⁰	Smoking behavior intervention ³¹
6. HIV/AIDS	Male circumcision and HIV risk education ¹⁶⁸	Male circumcision ¹⁶⁹	HIV and alcohol risk reduction program ¹⁷⁰
7. Cardiovascular disease	Metformin and Intensive lifestyle change ¹⁴	Protein and glycemic control diet ¹⁵	Lifestyle counseling to obese groups ¹⁶
8. Birth asphyxia and birth trauma	Performance-based payment of health care providers ⁶⁶	WHO Essential Newborn Care program ⁶⁷	Tranexamic Acid on Clopidogrel ⁶⁸
9. Congenital disease	Folic acid fortification of staple foods ¹⁷⁴	Prenatal alcohol use intervention ¹⁴⁷	Multi-component physician intervention ¹⁴⁸
10. Diabetes	Metformin in obese children ³²	Tailored dietary advice and education ³³	Diabetic smoking cessation program ⁷⁰

SUB-SAHARAN AFRICA, WEST WHO REGION 21

TABLE 2. Intervention quality score distribution by causes of death; West Sub-Saharan Africa										
CAUSES OF DEATH	INTERVENTION QUALITY SCORE									
	1	2	3	4	5	6	7	8	9	10
Prematurity and low birth weight				1						
Malaria										
Neonatal infections				1						
Road traffic accidents				1						
Chronic obstructive pulmonary disease										
HIV/AIDS										
Cardiovascular disease										
Birth asphyxia and birth trauma										
Congenital disease										
Diabetes										

Notes. Intervention color key: behavioral interventions are in orange, structural interventions in black, and therapeutic/medicinal are in green

Select efficacious intervention descriptions evaluated and published within region

Prematurity and low birth weight | One efficacious intervention looked at the effects of the combination of iron and folic acid supplements and prenatal antimalaria prophylaxis on neonatal mortality in countries in Sub-Saharan Africa. Infants of mothers who received this intervention during pregnancy showed a significant reduction in neonatal death (HR = 0.76, 95% CI: 0.58-0.99). | 163

Neonatal infections | One efficacious intervention looked at the effects of the combination of iron and folic acid supplements and prenatal antimalaria prophylaxis on neonatal mortality in countries in Sub-Saharan Africa. 163 Infants of mothers who received this intervention during pregnancy showed a significant reduction in neonatal death (HR = 0.76, 95% CI: 0.58-0.99). 163

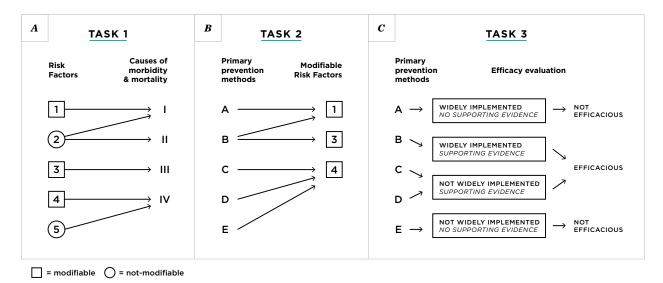
Road traffic accidents | One protocol was efficacious in increasing preventive measures to decrease road traffic injuries. 69 The study population was motorcyclists in Uyo, Southern Nigeria. 69 The intervention emphasized the importance of obeying road safety signs. 69 This protocol used experimental-control trial design with the control group selected from a town with similar characteristics to the intervention town. 69 The intervention resulted in increased motorcyclist helmet intervention compliance (p<0.05). 69

 $Malaria, chronic \ obstructive \ pulmonary \ disease, HIV/AIDS, cardiovas cular \ disease, birth \ asphyxia \ and \ birth \ trauma, congenital \ disease, and \ diabetes \ had \ no \ rigorous \ and \ effective \ interventions \ published \ within \ this \ region.$

Appendix A — Detailed Methods Description

We identified the proximal modifiable risk factors (Task 1); systematically reviewed (Task 2) and evaluated (Task 3) the peer-reviewed scientific literature for efficacious primary prevention interventions; and identified (Task 4) primary prevention packages based on the literature for the top ten causes of mortality by WHO region.

FIGURE 1. Literature review work-plan



The above figure details the overall methods employed in this literature review.

Task 1 Under Task 1, first we reviewed and compiled a list of the top 10 causes of death in 2013 (most recent global mortality estimates available), by WHO region. Table 1 presents the top 10 causes of death by global region, organized by global relative mortality burden (1 to 10 indicating largest to smallest mortality burden). Cardiovascular disease (labeled as A in the table) was the largest underlying cause of death in 2013, responsible for 17,330,838 deaths. Of the top 10 causes of death globally, seven were attributed to non-communicable causes, with one cause each related to maternal and child health, human-made, and infectious diseases. Consistent with the epidemiologic transition, higher income regions have few to no infectious diseases among their top ten causes of death, while those in lower resource regions, such as Sub-Saharan Africa, have more infectious diseases among their top ten list. Most notably, Eastern Sub-Saharan Africa has four (HIV/AIDS, malaria, diarrheal diseases, and tuberculosis) infectious diseases among its top ten causes of death while thirteen of the remaining twenty regions have no infectious diseases among their top ten causes of death. Beyond differences in disease categorization (infectious, non-infectious, etc.) across regions, there are differences with the relative burden of mortality causes. Cardiovascular disease ranks among one of the top ten causes of death for each region, while hepatitis, inflammatory heart disease, and stomach cancer only appear in the top ten lists for one region (East Asia, Central Europe, and High Income Asia Pacific, respectively).

After identifying the top ten causes of death per region, risk factors for each of these main twenty-four causes of death were searched and identified from *UpToDate*, a medical information database for clinicians of prevention protocols. ¹⁶ Twenty-five modifiable proximal risk factors were thus documented.

Task 2 For Task 2, we systematically searched the existing peer-reviewed literature for all primary prevention methods, published from 2000 to 2014 and catalogued in Medline (searched via PubMed.gov website). Based on subcategories of main causes of death, 49 causes of death and 25 risk factors were searched. From the 52,419 citations we initially title screened, 1,388 (2.6%) rigorous efficacious interventions were identified (see Figure 2 for complete literature review process).

Citations identified through database review (N=52,419) Excluded at title review: systematic reviews; secondary/tertiary prevention protocols; inappropriate cause of death or risk factor (N=46,752) Primary prevention protocols (N=5,667) Excluded at abstract review: duplicates (N=1,047); review article (N=342); no comparison group (N=596); non-significant findings (N=497); original authors deemed ineffective (N=357); no quantitative estimates (N=306); small sample size (N=306); intervention not against high burden cause of death (N=562) Efficacious primary prevention protocols abstract screened (N=1,654) Excluded at complete review: high risk of bias (N=218); significant findings not related to main cause of death (N=48) Efficacious primary prevention protocols identified (N=1,388)

FIGURE 2. Primary prevention literature review process, universal primary prevention imperative, 2000 - 2014

The above figure presents the results of the literature review process, from title and abstract review to final primary prevention protocol identification.

Task 3 In Task 3 we evaluated the peer-reviewed scientific literature for efficacious primary prevention interventions creating a quality ranking score informed by bias assessment tools from the Cochrane Collaboration's review process; ¹⁸⁴ GRADE quality assessment tool; ¹⁸⁵ Downs and Black scale; ¹⁸⁶ Newcastle Ottawa scale; ¹⁸⁷ and NICE guidelines for quality assessment (GATE checklist) ¹⁸⁸; ¹⁸⁹. See Appendix B for a detailed description of the quality score generation process. The quality score could theoretically range from 0 to 17 with a maximum of six points allotted to sample selection and recruitment, five points to study design, four points for intervention assessment, and one point for analytic technics. Figure 3 shows the mean and range of quality scores for interventions addressing the top 10 causes of death, globally. For the top three interventions for the top 10 causes of death globally, the mean quality scores ranged from 4.1 (road traffic accidents) to 6.6 (chronic obstructive pulmonary disease) with 10 as the highest individual study quality score reported for ischemic heart disease, diabetes, and HIV/AIDS.

Task 4 | Task 4 identified 21 primary prevention packages (one for each WHO region), drawing on 77 unique primary prevention intervention protocols. Rigorous published intervention evaluations were not equally available across WHO region. Figure 4 shows the proportion of interventions included in the final report out of those reviewed, by region. Oceania, at 0.0%, has the lowest percentage of included interventions and South Asia, at 52.0%, has the highest percentage. Interventions (noted as n next to the region) reviewed by region range from Eastern Europe with 6 interventions to High Income Asia Pacific at 1,194.

Appendix B — Quality Score Description

The quality score developed and used to evaluate each extracted article in this project was informed by existing bias assessment tools from the Cochrane Collaboration's review process¹84; GRADE quality assessment tool¹85; Downs and Black scale¹86; Newcastle Ottawa scale¹87; and NICE guidelines for quality assessment (GATE checklist)¹88; 189. First, we reviewed all items of the existing tools and relative ranking systems. Second, we removed items from the list that were redundant across tools, did not apply to the literature we were reviewing, or were of low priority in evaluating quality studies (as determined by authors of this study). Third, we applied the point system to a few articles, reviewed their relative scores and agreed on the final quality scoring system. Below is a table of items in the score and the amount of points an article could receive if it had that item. The authors consider the points in the scale to have no intrinsic value, but rather their utility is in the ability to discern levels of rigor across studies.

DOMAIN	ITEM	POINTS
Study design	Longitudinal design	1
Study design	Controlled trial	2
Study design	Quasi-experimental	1
Study design	Source population, eligible population and study population well described and appropriate	1
Sample	Response rate between 80-100%	2
Sample	Response rate between 60-79%	1
Sample	Intervention and comparison groups similar in all categories, with respect to age, sex, socio-demographics, racial or ethnic group representation, geographic region, and number of participants.	2
Sample	Intervention and comparison groups similar in five out of six categories, with respect to age, sex, socio-demographics, racial or ethnic group representation, geographic region, and number of participants.	1
Intervention	Intervention assessment utilized a validated survey	1
Intervention	Intervention assessment utilized an adapted pre-existing intervention and all participants and researchers were blinded to participant group allocation	2
Intervention	Intervention assessment utilized two out of three of the following: adapted pre-existing intervention; participants were blinded to group allocation; and researchers were blinded to participant group allocation	1
Intervention	Intervention outcome assessment was based on a locally validated survey	1
Analysis	Final analysis was adjusted or stratified for at least one appropriate covariate	1

Total theoretically possible

17

Appendix C — Abbreviations

AMI	Acute myocardial infarction
aOR	Adjusted odds ratio
ВМІ	Body mass index
ВР	Blood pressure
CABG	Coronary artery bypass graft
CAD	Coronary artery disease
ССМ	Chronic Care Model
CHD	Coronary heart disease
CHOICE	The Choice of Health Options In prevention of Cardiovascular Events
СК-МВ	Creatine kinase-MB
COPD	Chronic obstructive pulmonary disease
CSB	Comprehensive smoking ban
cTnl	Cardiac troponin I
CVD	Cardiovascular disease
DCPDC	Disease Control Priorities in Developing Countries
DP	Distal protection
EG	Experimental group
ENC	Essential Newborn Care
FEV1	Forced expiratory rate in one second
HbA1c	Hemoglobin A1c
НВІG	Hepatitis B immune globulin
HBV	Hepatitis B virus
HDL-c	High density lipoprotein cholesterol
HIV	Human immunodeficiency virus
HR	Hazard ratio
HSV-2	Herpes simplex virus 2
IC	Integrated care
IFG	Impaired fasting glucose
IGF-I	Insulin-like growth factor I
IL 10	Interleukin 10
IL 18	Interleukin 18
IMT	Intima-media thickness
IPTpd	Intermittent preventive therapy post-discharge
IRR	Incidence rate ratio

IRS	Indoor residual spraying
-	
LDL	Low density lipoprotein
LDL-c	Low-density lipoprotein cholesterol
LIPID	The Long-Term Intervention with Pravastatin in Ischemic Disease
LLIN	Long-lasting insecticidal nets
MACE	Major adverse cardiac events
MAP	Mean arterial pressure
NRP	Neonatal resuscitation program
OR	Odds ratio
PCI	Percutaneous coronary intervention
PMI	Proactive multifactorial intervention
РОВА	Plain old balloon angioplasty
PTCA	Percutaneous transluminal coronary angioplasty
RCT	Randomized controlled trial
RD	Risk difference
RR	Relative risk
RR	Risk ratio or relative risk
ТВ	Tuberculosis
TIMI	Thrombolysis In Myocardial Infarction
ТТІ	Tobacco tax increase
UC	Usual care
WHO	The World Health Organization
WHO-CHOICE	WHO-CHOosing Interventions that are Cost-Effective

- 1. Gutiérrez G, Pérez-Cuevas R, Levy S et al. Strengthening preventive care programs: a permanent challenge for healthcare systems; lessons from PREVENIMSS México. BMC Public Health 2010;10(1):417.
- 2. Robinson JG, Rahilly-Tierney C, Lawler E, Gaziano JM. Benefits associated with achieving optimal risk factor levels for the primary prevention of cardiovascular disease in older men. Journal of clinical lipidology 2012;6(1):58-65.
- 3. Padian NS, McCoy SI, Karim SSA et al. HIV prevention transformed: the new prevention research agenda. The Lancet 2011;378(9787):269-278.
- 4. Barton P, Andronis L, Briggs A et al. Effectiveness and cost effectiveness of cardiovascular disease prevention in whole populations: modelling study. BMJ 2011;343:d4044.
- 5. Greenberg D, Earle C, Fang C-H et al. When is cancer care cost-effective? A systematic overview of cost-utility analyses in oncology. Journal of the National Cancer Institute 2010;102(2):82-88.
- 6. Beaglehole R, Bonita R, Horton R et al. Priority actions for the non-communicable disease crisis. The Lancet 2011;377(9775):1438-1447.
- 7. Jamison DT, Mosley WH. Disease control priorities in developing countries: health policy responses to epidemiological change. American journal of public health 1991;81(1):15-22.
- 8. Jamison DT, Summers LH, Alleyne G et al. Global health 2035: a world converging within a generation. The Lancet 2013;382(9908):1898-1955.
- 9. Hutubessy R, Chisholm D, Edejer TT. Generalized costeffectiveness analysis for national-level priority-setting in the health sector. Cost effectiveness and resource allocation 2003;1(1):8.
- 10. Chisholm D, Sanderson K, Ayuso-Mateos JL, Saxena S. Reducing the global burden of depression. The British Journal of Psychiatry 2004;184(5):393-403.
- 11. World Health Organization. Global action plan for the prevention and control of noncommunicable diseases 2013-2020, 2013.
- 12. Jamison DT, Summers LH, Alleyne G et al. Global health 2035: a world converging within a generation. Lancet 2013;382(9908):1898-955.
- 13. Tengs TO, Adams ME, Pliskin JS et al. Five-hundred life-saving interventions and their cost-effectiveness. Risk Anal 1995;15(3):369-90.
- 14. Goldberg R, Temprosa M, Otvos J et al. Lifestyle and metformin treatment favorably influence lipoprotein subfraction distribution in the Diabetes Prevention Program. The Journal of Clinical Endocrinology & Metabolism 2013;98(10):3989-3998.
- 15. Damsgaard CT, Papadaki A, Jensen SM et al. Higher protein diets consumed ad libitum improve cardiovascular risk markers in children of overweight parents from eight European countries. The Journal of nutrition 2013;143(6):810-817.

- 16. Vetter ML, Wadden TA, Chittams J et al. Effect of lifestyle intervention on cardiometabolic risk factors: results of the POWER-UP trial. International Journal of Obesity 2013;37:S19-S24.
- 17. Group SwMMITS. Effect of maternal multiple micronutrient supplementation on fetal loss and infant death in Indonesia: a double-blind cluster-randomised trial. The Lancet 2008;371(9608):215-227.
- 18. Hininger I, Favier M, Arnaud J et al. Effects of a combined micronutrient supplementation on maternal biological status and newborn anthropometrics measurements: a randomized double-blind, placebo-controlled trial in apparently healthy pregnant women. European journal of clinical nutrition 2004;58(1):52-59.
- 19. Larocque R, Casapia M, Gotuzzo E et al. A double-blind randomized controlled trial of antenatal mebendazole to reduce low birthweight in a hookworm-endemic area of Peru. Tropical Medicine & International Health 2006;11(10):1485-1495.
- 20. Steinhubl SR, Berger PB, Mann III JT et al. Early and sustained dual oral antiplatelet therapy following percutaneous coronary intervention: a randomized controlled trial. Jama 2002;288(19):2411-2420.
- 21. Meyer P, Kayser B, Kossovsky MP et al. Stairs instead of elevators at workplace: cardioprotective effects of a pragmatic intervention. European Journal of Cardiovascular Prevention & Rehabilitation 2010;17(5):569-575.
- 22. Aliabad HO, Vafaeinasab M, Morowatisharifabad MA et al. Maintenance of Physical Activity and Exercise Capacity After Rehabilitation in Coronary Heart Disease: A Randomized Controlled Trial. Global journal of health science 2014;6(6):p198.
- 23. Dean CM, Rissel C, Sherrington C et al. Exercise to Enhance Mobility and Prevent Falls After Stroke The Community Stroke Club Randomized Trial. Neurorehabilitation and neural repair 2012;26(9):1046-1057.
- 24. Anderson RT, Camacho F, Iaconi AI et al. Enhancing the effectiveness of community stroke risk screening: a randomized controlled trial. Journal of Stroke and Cerebrovascular Diseases 2011:20(4):330-335.
- 25. Takahashi Y, Sasaki S, Okubo S et al. Maintenance of a low-sodium, high-carotene and -vitamin C diet after a 1-year dietary intervention: the Hiraka dietary intervention follow-up study. Prev Med 2006;43(1):14-9.
- 26. Smith S, Fielding S, Murchie P et al. Reducing the time before consulting with symptoms of lung cancer: a randomised controlled trial in primary care. British journal of general practice 2013;63(606):e47-e54.
- 27. Eakin MN, Rand CS, Borrelli B et al. Effectiveness of motivational interviewing to reduce head start children's secondhand smoke exposure. A randomized clinical trial. American journal of respiratory and critical care medicine 2014;189(12):1530-1537.

- 28. Hawkins SS, Baum CF. Impact of state cigarette taxes on disparities in maternal smoking during pregnancy. American journal of public health 2014;104(8):1464-1470.
- 29. Berkhof FF, Doornewaard-ten Hertog NE, Uil SM et al. Azithromycin and cough-specific health status in patients with chronic obstructive pulmonary disease and chronic cough: a randomised controlled trial. Respir Res 2013;14(1).
- 30. Niewoehner DE, Rice K, Cote C et al. Prevention of exacerbations of chronic obstructive pulmonary disease with tiotropium, a once-daily inhaled anticholinergic bronchodilator: a randomized trial. Annals of internal medicine 2005;143(5):317-326.
- 31. Lou P, Zhu Y, Chen P et al. Supporting smoking cessation in chronic obstructive pulmonary disease with behavioral intervention: a randomized controlled trial. BMC family practice 2013;14(1):91.
- 32. Kendall D, Vail A, Amin R et al. Metformin in obese children and adolescents: the MOCA trial. The Journal of Clinical Endocrinology & Metabolism 2012;98(1):322-329.
- 33. De Mello VD, Lindström J, Eriksson J et al. Insulin Secretion and Its Determinants in the Progression of Impaired Glucose Tolerance to Type 2 Diabetes in Impaired Glucose-Tolerant Individuals The Finnish Diabetes Prevention Study. Diabetes Care 2012;35(2):211-217.
- 34. Dormandy JA, Charbonnel B, Eckland DJ et al. Secondary prevention of macrovascular events in patients with type 2 diabetes in the PROactive Study (PROspective pioglitAzone Clinical Trial In macroVascular Events): a randomised controlled trial. The Lancet 2005;366(9493):1279-1289.
- 35. Zakrajsek JS, Shope JT, Ouimet MC et al. Efficacy of a brief group parent–teen intervention in driver education to reduce teenage driver injury risk: a pilot study. Family & community health 2009;32(2):175.
- 36. Constant A, Messiah A, Felonneau M-L, Lagarde E. Investigating helmet promotion for cyclists: results from a randomised study with observation of behaviour, using a semi-automatic video system. PloS one 2012;7(2):e31651.
- 37. Watson A, Watson B. An outcome evaluation of the 'Skipper'designated driver program. Accident Analysis & Prevention 2014;66:27-35.
- 38. Ruffin MT, Nease DE, Sen A et al. Effect of preventive messages tailored to family history on health behaviors: the Family Healthware Impact Trial. The Annals of Family Medicine 2011;9(1):3-11.
- 39. Cicolini G, Simonetti V, Comparcini D et al. Efficacy of a nurse-led email reminder program for cardiovascular prevention risk reduction in hypertensive patients: A randomized controlled trial. International journal of nursing studies 2014;51(6):833-843.
- 40. Wachtell K, Lehto M, Gerdts E et al. Angiotensin II receptor blockade reduces new-onset atrial fibrillation and subsequent stroke compared to atenolol: the Losartan Intervention For End Point Reduction in Hypertension (LIFE) study. Journal of the American College of Cardiology 2005;45(5):712-719.

- 41. Lovejoy TI, Heckman TG, Suhr JA et al. Telephone-administered motivational interviewing reduces risky sexual behavior in HIV-positive late middle-age and older adults: a pilot randomized controlled trial. AIDS and Behavior 2011;15(8):1623-1634.
- 42. Hser YI, Li J, Jiang H et al. Effects of a randomized contingency management intervention on opiate abstinence and retention in methadone maintenance treatment in China. Addiction 2011;106(10):1801-1809.
- 43. Prado G, Pantin H, Huang S et al. Effects of a family intervention in reducing HIV risk behaviors among high-risk Hispanic adolescents: A randomized controlled trial. Archives of pediatrics & adolescent medicine 2012;166(2):127-133.
- 44. Kono Y, Yamada S, Yamaguchi J et al. Secondary prevention of new vascular events with lifestyle intervention in patients with noncardioembolic mild ischemic stroke: a single-center randomized controlled trial. Cerebrovascular Diseases 2013;36(2):88-97.
- 45. Sasaki T, Nakayama K, Yasuda H et al. A Randomized, Single-Blind Study of Lansoprazole for the Prevention of Exacerbations of Chronic Obstructive Pulmonary Disease in Older Patients. Journal of the American Geriatrics Society 2009;57(8):1453-1457.
- 46. Sone H, Tanaka S, Iimuro S et al. Long-term lifestyle intervention lowers the incidence of stroke in Japanese patients with type 2 diabetes: a nationwide multicentre randomised controlled trial (the Japan Diabetes Complications Study). Diabetologia 2010;53(3):419-428.
- 47. Sakane N, Sato J, Tsushita K et al. Effect of baseline HbA1c level on the development of diabetes by lifestyle intervention in primary healthcare settings: insights from subanalysis of the Japan Diabetes Prevention Program. BMJ Open Diabetes Res Care 2014;2(1):e000003.
- 48. Oyama H, Sakashita T, Hojo K et al. A community-based survey and screening for depression in the elderly: the short-term effect on suicide risk in Japan. Crisis 2010;31(2):100-8.
- 49. Oyama H, Goto M, Fujita M et al. Preventing elderly suicide through primary care by community-based screening for depression in rural Japan. Crisis 2006;27(2):58-65.
- 50. Oyama H, Ono Y, Watanabe N et al. Local community intervention through depression screening and group activity for elderly suicide prevention. Psychiatry Clin Neurosci 2006;60(1):110-4.
- 51. Lee S-W, Park S-W, Yun S-C et al. Triple antiplatelet therapy reduces ischemic events after drug-eluting stent implantation: Drug-Eluting stenting followed by Cilostazol treatment REduces Adverse Serious cardiac Events (DECREASE registry). American heart journal 2010;159(2):284-291. e1.
- 52. Tahk S-J, Choi B-J, Choi S-Y et al. Distal protection device protects microvascular integrity during primary percutaneous intervention in acute myocardial infarction: a prospective, randomized, multicenter trial. International journal of cardiology 2008;123(2):162-168.

- 53. Koo B-K, Kim Y-S, Park K-W et al. Effect of celecoxib on restenosis after coronary angioplasty with a Taxus stent (COREA-TAXUS trial): an open-label randomised controlled study. The Lancet 2007;370(9587):567-574.
- 54. Cho EJ, Kim JH, Sutradhar S et al. Reduction in cardiovascular risk using a proactive multifactorial intervention is consistent among patients residing in Pacific Asian and non-Pacific Asian regions: a CRUCIAL trial subanalysis. Vascular health and risk management 2014;10:145.
- 55. Zamorano J, Erdine S, Pavia A et al. Proactive multiple cardiovascular risk factor management compared with usual care in patients with hypertension and additional risk factors: the CRUCIAL trial. Current Medical Research & Opinion 2011;27(4):821-833.
- 56. Berkhof FF, Doornewaard-ten Hertog NE, Uil SM et al. Azithromycin and cough-specific health status in patients with chronic obstructive pulmonary disease and chronic cough: a randomised controlled trial. Respir Res 2013;14:125.
- 57. El-Mohandes AA, Kiely M, Blake SM et al. An intervention to reduce environmental tobacco smoke exposure improves pregnancy outcomes. Pediatrics 2010;125(4):721-8.
- 58. Goya M, Pratcorona L, Merced C et al. Cervical pessary in pregnant women with a short cervix (PECEP): an open-label randomised controlled trial. The Lancet 2012;379(9828):1800-1806.
- 59. Hawkins JD, Oesterle S, Brown EC et al. Youth problem behaviors 8 years after implementing the communities that care prevention system: a community-randomized trial. JAMA pediatrics 2014;168(2):122-129.
- 60. Hassanian-Moghaddam H, Sarjami S, Kolahi AA, Carter GL. Postcards in Persia: randomised controlled trial to reduce suicidal behaviours 12 months after hospital-treated self-poisoning. Br J Psychiatry 2011;198(4):309-16.
- 61. Elspeth Guthrie NK, Kevin Mackway-Jones, Carolyn Chew-Graham, James Moorey, Elizabeth Mendel, Frederica Marino-Francis, Sarah Sanderson, Clive Turpin, Gary Boddy, Barbara Tomenson. <Guthrie 2001.pdf>. BMJ 2001.
- 62. Majumdar S, Ross-Degnan D, Farraye F et al. Controlled trial of interventions to increase testing and treatment for Helicobacter pylori and reduce medication use in patients with chronic acid-related symptoms. Alimentary pharmacology & therapeutics 2005;21(8):1029-1039.
- 63. Al-Eidan F, McElnay J, Scott M, McConnell J. Management of Helicobacter pylori eradication—the influence of structured counselling and follow-up. British journal of clinical pharmacology 2002;53(2):163-171.
- 64. Li H, Li H-Q, Wang Y et al. An intervention study to prevent gastric cancer by micro-selenium and large dose of allitridum. Chinese medical journal 2004;117(8):1155-1160.
- 65. Shankar AH, Jahari AB, Sebayang SK et al. Effect of maternal multiple micronutrient supplementation on fetal loss and infant death in Indonesia: a double-blind cluster-randomised trial. The Lancet 2008;371(9608):215-227.

- 66. Basinga P, Gertler PJ, Binagwaho A et al. Effect on maternal and child health services in Rwanda of payment to primary health-care providers for performance: an impact evaluation. The Lancet 2011;377(9775):1421-1428.
- 67. Matendo R, Engmann C, Ditekemena J et al. Reduced perinatal mortality following enhanced training of birth attendants in the Democratic Republic of Congo: a time-dependent effect. BMC medicine 2011;9(1):93.
- 68. Shi J, Ji H, Ren F et al. Protective effects of tranexamic acid on clopidogrel before coronary artery bypass grafting: a multicenter randomized trial. JAMA surgery 2013;148(6):538-
- 69. Johnson O, Adebayo A. Effect of Safety Education on Knowledge of and Compliance with Road Sefety Signs Among Commercial Motorcyclists in Uyo, Southern Nigeria. Ghana medical journal 2011;45(3).
- 70. Thankappan K, Mini G, Daivadanam M et al. Smoking cessation among diabetes patients: results of a pilot randomized controlled trial in Kerala, India. BMC Public Health 2013;13:47-54.
- 71. McMahon BJ, Bruden DL, Petersen KM et al. Antibody levels and protection after hepatitis B vaccination: results of a 15-year follow-up. Annals of internal medicine 2005;142(5):333-341.
- 72. Jiang X, Sit J, Wong T. A nurse-led cardiac rehabilitation programme improves health behaviours and cardiac physiological risk parameters: evidence from Chengdu, China. Journal of clinical nursing 2007:1886-1897.
- 73. Zhong H, Gao Z, Chen M et al. Cardioprotective effect of remote ischemic postconditioning on children undergoing cardiac surgery: a randomized controlled trial. Paediatr Anaesth 2013;23(8):726-33.
- 74. Chiu CC, Wu SS, Lee PY et al. Control of modifiable risk factors in ischemic stroke outpatients by pharmacist intervention: an equal allocation stratified randomized study. Journal of clinical pharmacy and therapeutics 2008;33(5):529-535.
- 75. Hu X, Zhu X, Gao L. Intensive nursing care by an electronic followup system to promote secondary prevention after percutaneous coronary intervention: a randomized trial. J Cardiopulm Rehabil Prev 2014;34(6):396-405.
- 76. Zhou Y, Hu G, Wang D et al. Community based integrated intervention for prevention and management of chronic obstructive pulmonary disease (COPD) in Guangdong, China: cluster randomised controlled trial. Bmj 2010;341:c6387.
- 77. Pilleron S, Pasquier E, Boyoze-Nolasco I et al. Participative decentralization of diabetes care in Davao City (Philippines) according to the Chronic Care Model: a program evaluation. Diabetes Res Clin Pract 2014;104(1):189-95.
- 78. Xu Q, Xiao L, Lu X-B et al. A randomized controlled clinical trial: interruption of intrauterine transmission of hepatitis B virus infection with HBIG. World Journal of Gastroenterology 2006;12(21):3434-3437.

- 79. Ye P, Lu ZL, Du Bm et al. Effect of xuezhikang on cardiovascular events and mortality in elderly patients with a history of myocardial infarction: a subgroup analysis of elderly subjects from the China Coronary Secondary Prevention Study. Journal of the American Geriatrics Society 2007;55(7):1015-1022.
- 80. Chen LC, Wu YC, Hsieh WS et al. The effect of in-hospital developmental care on neonatal morbidity, growth and development of preterm Taiwanese infants: a randomized controlled trial. Early Hum Dev 2013;89(5):301-6.
- 81. Slesak G, Slesak RM, Inthalad S et al. A hospital-initiated multisectoral road safety campaign with speed-adapted coconut drop test in Northern Laos. Int J Inj Contr Saf Promot 2011;18(1):37-43.
- 82. Oliveira LP, de Jesus RP, Boulhosa RS et al. Effect of soy protein supplementation in patients with chronic hepatitis C: a randomized clinical trial. World J Gastroenterol 2012;18(18):2203-11.
- 83. Molvi S, Mir S, Rana VS et al. Role of antihypertensive therapy in mild to moderate pregnancy-induced hypertension: a prospective randomized study comparing labetalol with alpha methyldopa. Archives of gynecology and obstetrics 2012;285:1553-1562.
- 84. Gupta P, Ray M, Dua T et al. Multimicronutrient supplementation for undernourished pregnant women and the birth size of their offspring. Archives of pediatrics and adolescent medicine 2007;161:58-64.
- 85. Bang AT, Bang RA, Reddy HM et al. Reduced incidence of neonatal morbidities: effect of home-based neonatal care in rural Gadchiroli, India. J Perinatol 2005;25 Suppl 1:S51-61.
- 86. Group PC, Rodgers A, Patel A et al. An international randomised placebo-controlled trial of a four-component combination pill ("polypill") in people with raised cardiovascular risk. PLoS One 2011;6(5):e19857.
- 87. Radhakrishnan Jayakrishnan AU, Aleyamma Mathew, Anssi, Auvinen PSM, Paul Sebastian. Smoking Cessation Intervention in Rural Kerala, India: Findings of a Randomised Controlled Trial. Asian Pacific Journal of Cancer Prevention 2013;14(11):6797-6802.
- 88. Gutierrez JP, McPherson S, Fakoya A et al. Community-based prevention leads to an increase in condom use and a reduction in sexually transmitted infections (STIs) among men who have sex with men (MSM) and female sex workers (FSW): the Frontiers Prevention Project (FPP) evaluation results. BMC Public Health 2010;10:497.
- 89. Cornman DH, Schmiege SJ, Bryan A et al. An information-motivation-behavioral skills (IMB) model-based HIV prevention intervention for truck drivers in India. Soc Sci Med 2007;64(8):1572-84.
- 90. Raj A, Saggurti N, Battala M et al. Randomized controlled trial to test the RHANI Wives HIV intervention for women in India at risk for HIV from husbands. AIDS Behav 2013;17(9):3066-80.

- 91. Darmstadt GL, Saha SK, Ahmed ASMNU et al. Effect of topical treatment with skin barrier-enhancing emollients on nosocomial infections in preterm infants in Bangladesh: a randomised controlled trial. The Lancet 2005;365(9464):1039-1045.
- 92. Mullany LC, Darmstadt GL, Khatry SK et al. Topical applications of chlorhexidine to the umbilical cord for prevention of omphalitis and neonatal mortality in southern Nepal: a community-based, cluster-randomised trial. The Lancet 2006;367(9514):910-918.
- 93. Soofi S, Cousens S, Imdad A et al. Topical application of chlorhexidine to neonatal umbilical cords for prevention of omphalitis and neonatal mortality in a rural district of Pakistan: a community-based, cluster-randomised trial. The Lancet 2012;379(9820):1029-1036.
- 94. Jafar TH, Islam M, Hatcher J et al. Community based lifestyle intervention for blood pressure reduction in children and young adults in developing country: cluster randomised controlled trial. BMJ 2010;340:c2641.
- 95. Passerini L, Casey GJ, Biggs BA et al. Increased birth weight associated with regular pre-pregnancy deworming and weekly iron-folic acid supplementation for Vietnamese women. PLoS Negl Trop Dis 2012;6(4):e1608.
- 96. Huy ND, Hop LT, Shrimpton R, Hoa CV. An effectiveness trial of multiple micronutrient supplementation during pregnancy in Vietnam: impact on birthweight and on stunting in children at around 2 years of age. Food and nutrition bulletin 2009;30(4):S506-S516.
- 97. Atkin WS, Edwards R, Kralj-Hans I et al. Once-only flexible sigmoidoscopy screening in prevention of colorectal cancer: a multicentre randomised controlled trial. The Lancet 2010;375(9726):1624-1633.
- 98. Cook NR, Lee I-M, Zhang SM et al. Alternate-day, low-dose aspirin and cancer risk: long-term observational follow-up of a randomized trial. Annals of internal medicine 2013;159(2):77-85.
- 99. Walsh JM, Salazar R, Nguyen TT et al. Healthy colon, healthy life: a novel colorectal cancer screening intervention. Am J Prev Med 2010;39(1):1-14.
- 100. Group PC. An international randomised placebo-controlled trial of a four-component combination pill ("polypill") in people with raised cardiovascular risk. PLoS One 2011;6(5).
- 101. Keech A, Colquhoun D, Best J et al. Secondary Prevention of Cardiovascular Events With Long-Term Pravastatin in Patients With Diabetes or Impaired Fasting Glucose Results from the LIPID trial. Diabetes care 2003;26(10):2713-2721.
- 102. Redfern J, Briffa T, Ellis E, Freedman SB. Choice of secondary prevention improves risk factors after acute coronary syndrome: 1-year follow-up of the CHOICE (Choice of Health Options In prevention of Cardiovascular Events) randomised controlled trial. Heart 2009;95(6):468-475.
- 103. Spencer-Smith MM, Spittle AJ, Doyle LW et al. Long-term benefits of home-based preventive care for preterm infants: a randomized trial. Pediatrics 2012;130(6):1094-101.

- 104. de Vries JI, van Pampus MG, Hague WM et al. Low-molecular-weight heparin added to aspirin in the prevention of recurrent early-onset pre-eclampsia in women with inheritable thrombophilia: the FRUIT-RCT. J Thromb Haemost 2012;10(1):64-72.
- 105. Faulkner J, McGonigal G, Woolley B et al. The effect of a short-term exercise programme on haemodynamic adaptability; a randomised controlled trial with newly diagnosed transient ischaemic attack patients. J Hum Hypertens 2013;27(12):736-43.
- 106. Parikh P, Simon EP, Fei K et al. Results of a pilot diabetes prevention intervention in East Harlem, New York City: Project HEED. Am J Public Health 2010;100 Suppl 1:S232-9.
- 107. Desideri G, Kwik-Uribe C, Grassi D et al. Benefits in cognitive function, blood pressure, and insulin resistance through cocoa flavanol consumption in elderly subjects with mild cognitive impairment: the Cocoa, Cognition, and Aging (CoCoA) study. Hypertension 2012;60(3):794-801.
- 108. Casas A, Troosters T, Garcia-Aymerich J et al. Integrated care prevents hospitalisations for exacerbations in COPD patients. Eur Respir J 2006;28(1):123-30.
- 109. Herdy AH, Marcchi PL, Vila A et al. Pre- and postoperative cardiopulmonary rehabilitation in hospitalized patients undergoing coronary artery bypass surgery: a randomized controlled trial. Am J Phys Med Rehabil 2008;87(9):714-9.
- 110. Jan C, Lee M, Roa R et al. The association of tobacco control policies and the risk of acute myocardial infarction using hospital admissions data. PLoS One 2014;9(2):e88784.
- 111. Derkacz A, Protasiewicz M, Poreba R et al. Effect of the intravascular low energy laser illumination during percutaneous coronary intervention on the inflammatory process in vascular wall. Lasers Med Sci 2013;28(3):763-8.
- 112. Patti G, Chello M, Pasceri V et al. Protection from procedural myocardial injury by atorvastatin is associated with lower levels of adhesion molecules after percutaneous coronary intervention: results from the ARMYDA-CAMs (Atorvastatin for Reduction of MYocardial Damage during Angioplasty-Cell Adhesion Molecules) substudy. J Am Coll Cardiol 2006;48(8):1560-6.
- 113. Murchie P, Campbell NC, Ritchie LD et al. Secondary prevention clinics for coronary heart disease: four year follow up of a randomised controlled trial in primary care. Bmj 2003;326(7380):84.
- 114. Olsen SF, Osterdal ML, Salvig JD et al. Duration of pregnancy in relation to fish oil supplementation and habitual fish intake: a randomised clinical trial with fish oil. Eur J Clin Nutr 2007;61(8):976-85.
- 115. Szanto KK, Sandor; Hendin, Herbert; Rihmer, Zoltan; Mann, J. John. <Szanto 2007.pdf>. Archives of General Psychiatry 2007;64(8).
- 116. Uusitupa M, Louheranta A, Lindstrom J et al. The Finnish diabetes prevention study. British journal of nutrition 2000;83(1):S137-S142.

- 117. Lindstrom J. Prevention of Diabetes Mellitus in Subjects with Impaired Glucose Tolerance in the Finnish Diabetes Prevention Study: Results From a Randomized Clinical Trial. Journal of the American Society of Nephrology 2003;14(90002):108S-113.
- 118. Wiegman A, Hutten BA, De Groot E et al. Efficacy and safety of statin therapy in children with familial hypercholesterolemia: a randomized controlled trial. Jama 2004;292(3):331-337.
- 119. Vernooij JW, Kaasjager HA, van der Graaf Y et al. Internet based vascular risk factor management for patients with clinically manifest vascular disease: randomised controlled trial. BMJ 2012;344:e3750.
- 120. Kizer JR, Dahlof B, Kjeldsen SE et al. Stroke reduction in hypertensive adults with cardiac hypertrophy randomized to losartan versus atenolol: the Losartan Intervention For Endpoint reduction in hypertension study. Hypertension 2005;45(1):46-52.
- 121. Rasmussen K, Maeng M, Kaltoft A et al. Efficacy and safety of zotarolimus-eluting and sirolimus-eluting coronary stents in routine clinical care (SORT OUT III): a randomised controlled superiority trial. The Lancet 2010;375(9720):1090-1099.
- 122. Gæde P, Vedel P, Larsen N et al. Multifactorial intervention and cardiovascular disease in patients with type 2 diabetes. New England Journal of Medicine 2003;348(5):383-393.
- 123. Hininger I, Favier M, Arnaud J et al. Effects of a combined micronutrient supplementation on maternal biological status and newborn anthropometrics measurements: a randomized double-blind, placebo-controlled trial in apparently healthy pregnant women. Eur J Clin Nutr 2004;58(1):52-9.
- 124. Petrogianni M, Grammatikaki E, Kalogeropoulos N et al. Additional benefit in CVD risk indices derived from the consumption of fortified milk when combined with a lifestyle intervention. Public Health Nutr 2014;17(2):440-9.
- 125. Sicras-Mainar A, Planas-Comes A, Frias-Garrido X et al. Statins after recent stroke reduces recurrence and improves survival in an aging Mediterranean population without known coronary heart disease. J Clin Pharm Ther 2012;37(4):441-7.
- 126. Eriksson KM, Westborg CJ, Eliasson MC. A randomized trial of lifestyle intervention in primary healthcare for the modification of cardiovascular risk factors. Scand J Public Health 2006;34(5):453-61.
- 127. Beardsall K, Vanhaesebrouck S, Frystyk J et al. Relationship between insulin-like growth factor I levels, early insulin treatment, and clinical outcomes of very low birth weight infants. J Pediatr 2014;164(5):1038-1044 e1.
- 128. Menon V, Kopple JD, Wang X et al. Effect of a very low-protein diet on outcomes: long-term follow-up of the Modification of Diet in Renal Disease (MDRD) Study. Am J Kidney Dis 2009;53(2):208-17.

- 129. Barraclough KA, Wiggins KJ, Hawley CM et al. Intradermal versus intramuscular hepatitis B vaccination in hemodialysis patients: a prospective open-label randomized controlled trial in nonresponders to primary vaccination. Am J Kidney Dis 2009;54(1):95-103.
- 130. Cerda M, Morenoff JD, Hansen BB et al. Reducing violence by transforming neighborhoods: a natural experiment in Medellin, Colombia. Am J Epidemiol 2012;175(10):1045-53.
- 131. Villaveces A, Cummings P, Espitia VE et al. Effect of a ban on carrying firearms on homicide rates in 2 Colombian cities. Jama 2000;283(9):1205-9.
- 132. Madero M, Arriaga JC, Jalal D et al. The effect of two energy-restricted diets, a low-fructose diet versus a moderate natural fructose diet, on weight loss and metabolic syndrome parameters: a randomized controlled trial. Metabolism 2011;60(11):1551-9.
- 133. Piette JD, Datwani H, Gaudioso S et al. Hypertension management using mobile technology and home blood pressure monitoring: results of a randomized trial in two low/middle-income countries. Telemed J E Health 2012;18(8):613-20.
- 134. Cupp PK, Atwood KA, Byrnes HF et al. The impact of Thai family matters on parent-adolescent sexual risk communication attitudes and behaviors. J Health Commun 2013;18(11):1384-96.
- 135. Rodriguez AE, Rodriguez Alemparte M, Fernandez Pereira C et al. Latin American randomized trial of balloon angioplasty versus coronary stenting in diabetic patients with small vessel reference size (Latin American Small Vessel [LASMAL II] Trial): immediate and long-term results. Am Heart J 2005;150(1):188.
- 136. Briozzo L, Martinez A, Nozar M et al. Tocolysis and delayed delivery versus emergency delivery in cases of non-reassuring fetal status during labor. Journal of Obstetrics and Gynaecology Research 2007;33(3):266-273.
- 137. Twisk DA, Vlakveld WP, Commandeur JJ et al. Five road safety education programmes for young adolescent pedestrians and cyclists: a multi-programme evaluation in a field setting. Accid Anal Prev 2014;66:55-61.
- 138. Serruys PW, de Feyter P, Macaya C et al. Fluvastatin for prevention of cardiac events following successful first percutaneous coronary intervention: a randomized controlled trial. Jama 2002;287(24):3215-3222.
- 139. Neto P, Marusic S, Junior D et al. Effect of a 36-month pharmaceutical care program on coronary heart disease risk in elderly diabetic and hypertensive patients. Journal of pharmaceutical science 2011;14(2):249-263.
- 140. Arampatzis CA, Goedhart D, Serruys PW et al. Fluvastatin reduces the impact of diabetes on long-term outcome after coronary intervention--a Lescol Intervention Prevention Study (LIPS) substudy. Am Heart J 2005;149(2):329-35.
- 141. Mirzamoradi M, Behnam M, Jahed T et al. Does magnesium sulfate delay the active phase of labor in women with premature rupture of membranes? A randomized controlled trial. Taiwan J Obstet Gynecol 2014;53(3):309-12.

- 142. Bastani F, Hidarnia A, Montgomery KS et al. Does relaxation education in anxious primigravid Iranian women influence adverse pregnancy outcomes? Journal of perinatal and neonatal nursing 2006;20(2):138-146.
- 143. Gokmen T, Oguz SS, Bozdag S et al. A controlled trial of erythromycin and UDCA in premature infants during parenteral nutrition in minimizing feeding intolerance and liver function abnormalities. J Perinatol 2012;32(2):123-8.
- 144. Soltani R, Hakimi M, Asgary S et al. Evaluation of the Effects of Vaccinium arctostaphylos L. Fruit Extract on Serum Lipids and hs-CRP Levels and Oxidative Stress in Adult Patients with Hyperlipidemia: A Randomized, Double-Blind, Placebo-Controlled Clinical Trial. Evidence-Based Complementary and Alternative Medicine 2014;2014:1-6.
- 145. Baghaei A, Sarrafzadegan N, Rabiei K et al. How effective are strategies for non-communicable disease prevention and control in a high risk population in a developing country? Isfahan Healthy Heart Programme. Arch Med Sci 2010;6(1):24-31.
- 146. Asemi Z, Hashemi T, Karamali M et al. Effects of vitamin D supplementation on glucose metabolism, lipid concentrations, inflammation, and oxidative stress in gestational diabetes: a double-blind randomized controlled clinical trial. Am J Clin Nutr 2013;98(6):1425-32.
- 147. Grace Chang M, MPH, Tay K. McNamara, PhD, E. John Orav, PhD, Danielle Koby, Alyson, Lavigne BL, MSN, Nori Ann Vincitorio, MSN, and Louise Wilkins-Haug, MD,, PhD. Brief Intervention for Prenatal Alcohol Use: A Randomized Trial. Obstet Gynecol 2005;105(5 Pt 1):991-998.
- 148. Robbins JM, Cleves MA, Collins HB et al. Randomized trial of a physician-based intervention to increase the use of folic acid supplements among women. Am J Obstet Gynecol 2005;192(4):1126-32.
- 149. McNulty B, McNulty H, Marshall B et al. Impact of continuing folic acid after the first trimester of pregnancy: findings of a randomized trial of Folic Acid Supplementation in the Second and Third Trimesters. Am J Clin Nutr 2013;98(1):92-8.
- 150. Dennis BA, Ergul A, Gower BA et al. Oxidative stress and cardiovascular risk in overweight children in an exercise intervention program. Child Obes 2013;9(1):15-21.
- 151. Krantz MJ, Havranek EP, Haynes DK et al. Inpatient initiation of beta-blockade plus nurse management in vulnerable heart failure patients: a randomized study. J Card Fail 2008;14(4):303-9.
- 152. Koniak-Griffin D, Brecht ML, Takayanagi S et al. A community health worker-led lifestyle behavior intervention for Latina (Hispanic) women: feasibility and outcomes of a randomized controlled trial. Int J Nurs Stud 2015;52(1):75-87.
- 153. Belalcazar LM, Haffner SM, Lang W et al. Lifestyle intervention and/or statins for the reduction of C-reactive protein in type 2 diabetes: from the look AHEAD study. Obesity (Silver Spring) 2013;21(5):944-50.

- 154. Anthonisen NR, Skeans MA, Wise RA et al. The effects of a smoking cessation intervention on 14.5-year mortality: a randomized clinical trial. Ann Intern Med 2005;142(4):233-9.
- 155. Beyth RJ, Quinn L, Landefeld CS. A multicomponent intervention to prevent major bleeding complications in older patients receiving warfarin: a randomized, controlled trial. Annals of Internal Medicine 2000;133(9):687-695.
- 156. Bloomfield-Rubins H, Davenport J, Babikian V et al. Reduction in stroke with gemfibrozil in men with coronary heart disease and low HDL cholesterol. Circulation: journal of the American Heart Association 2001;103:2828-2833.
- 157. El-Mohandes AA, Kiely M, Gantz MG, El-Khorazaty MN. Very preterm birth is reduced in women receiving an integrated behavioral intervention: a randomized controlled trial. Matern Child Health J 2011;15(1):19-28.
- 158. J. David Hawkins PSO, PhD; Eric C. Brown, PhD; Robert D. Abbott, PhD;, Richard F. Catalano P. Youth Problem Behaviors 8 Years After Implementing the Communities That Care Prevention System A Community-Randomized Trial. JAMA Pediatric 2014;168(2):122-129.
- 159. Bowen AM, Horvath K, Williams ML. A randomized control trial of Internet-delivered HIV prevention targeting rural MSM. Health Educ Res 2007;22(1):120-7.
- 160. Brown J, Sobsey MD, Loomis D. Local drinking water filters reduce diarrheal disease in Cambodia: a randomized, controlled trial of the ceramic water purifier. The American journal of tropical medicine and hygiene 2008;79(3):394-400.
- 161. Sur D, Gupta DN, Mondal SK et al. Impact of zinc supplementation on diarrheal morbidity and growth pattern of low birth weight infants in kolkata, India: a randomized, doubleblind, placebo-controlled, community-based study. Pediatrics 2003;112(6):1327-1332.
- 162. Rehman A, Mann A, Schwabe C et al. Five years of malaria control in the continental region, Equatorial Guinea. Malaria journal 2013;12:154.
- 163. Titaley CR, Dibley MJ, Roberts CL, Agho K. Combined iron/folic acid supplements and malaria prophylaxis reduce neonatal mortality in 19 sub-Saharan African countries. Am J Clin Nutr 2010;92(1):235-43.
- 164. Ndyomugyenyi R, Magnussen P. Chloroquine prophylaxis, iron-folic acid suppplementation or case management of malaria attacks in primigravidae in western Uganda: effects on maternal parasitaemia and haemoglobin levels and on birthweight. Transactions of the royal society of tropical medicine and hygiene 2000;94:413-418.
- 165. Challis K, Osman NB, Cotiro M et al. Impact of a double dose of sulphadoxine-pyrimethamine to reduce prevalence of pregnancy malaria in southern Mozambique. Tropical medicine and international health 2004;9(11):1066-1073.
- 166. Maheu-Giroux M, Castro MC. Impact of community-based larviciding on the prevalence of malaria infection in Dar es Salaam, Tanzania. PLoS One 2013;8(8):e71638.

- 167. Phiri K, Esan M, van Hensbroek MB et al. Intermittent preventive therapy for malaria with monthly artemether—lumefantrine for the post-discharge management of severe anaemia in children aged 4–59 months in southern Malawi: a multicentre, randomised, placebo-controlled trial. The Lancet Infectious Diseases 2012;12(3):191-200.
- 168. Auvert B, Taljaard D, Lagarde E et al. Randomized, controlled intervention trial of male circumcision for reduction of HIV infection risk: the ANRS 1265 Trial. PLoS Med 2005;2(11):e298.
- 169. Bailey RC, Moses S, Parker CB et al. Male circumcision for HIV prevention in young men in Kisumu, Kenya: a randomised controlled trial. The Lancet 2007;369(9562):643-656.
- 170. Kalichman SC, Simbayi LC, Vermaak R et al. Randomized trial of a community-based alcohol-related HIV risk-reduction intervention for men and women in Cape Town South Africa. Ann Behav Med 2008;36(3):270-9.
- 171. Kotch JB, Isbell P, Weber DJ et al. Hand-washing and diapering equipment reduces disease among children in out-of-home child care centers. Pediatrics 2007;120(1):e29-36.
- 172. du Preez M, Conroy R, Wright JA et al. Short report: use of ceramic water filtration in the prevention of diarrheal disease: a randomized controlled trial in rural South Africa and Zimbabwe. American journal of tropical medicine and hygiene 2008;79(5):696-701.
- 173. Quick RE, Kimura A, Thevos A et al. Diarrhea prevention through household-level water disinfection and safe storage in Zambia. The American journal of tropical medicine and hygiene 2002;66(5):584-589.
- 174. Sayed AR, Bourne D, Pattinson R et al. Decline in the prevalence of neural tube defects following folic acid fortification and its cost-benefit in South Africa. Birth Defects Res A Clin Mol Teratol 2008;82(4):211-6.
- 175. Mbonye AK, Bygbjerg I, Magnussen P. Intermittent preventive treatment of malaria in pregnancy: a community-based delivery system and its effect on parasitemia, anemia and low birth weight in Uganda. Int J Infect Dis 2008;12(1):22-9.
- 176. Baird SJ, Garfein RS, McIntosh CT, Özler B. Effect of a cash transfer programme for schooling on prevalence of HIV and herpes simplex type 2 in Malawi: a cluster randomised trial. The Lancet 2012;379(9823):1320-1329.
- 177. McClelland RS, Richardson BA, Hassan WM et al. Improvement of vaginal health for Kenyan women at risk for acquisition of human immunodeficiency virus type 1: results of a randomized trial. J Infect Dis 2008;197(10):1361-8.
- 178. von Reyn CF, Mtei L, Arbeit RD et al. Prevention of tuberculosis in Bacille Calmette-Guerin-primed, HIV-infected adults boosted with an inactivated whole-cell mycobacterial vaccine. Aids 2010;24(5):675-85.

- 179. Grant AD, Charalambous S, Fielding KL et al. Effect of routine isoniazid preventive therapy on tuberculosis incidence among HIV-infected men in South Africa: a novel randomized incremental recruitment study. Jama 2005;293(22):2719-25.
- 180. Grimwade K, Sturm AW, Nunn AJ et al. Effectiveness of cotrimoxazole prophylaxis on mortality in adults with tuberculosis in rural South Africa. Aids 2005;19(2):163-8.
- 181. Fisher JD, Cornman DH, Shuper PA et al. HIV prevention counseling intervention delivered during routine clinical care reduces HIV risk behavior in HIV-infected South Africans receiving antiretroviral therapy: the Izindlela Zokuphila/Options for Health randomized trial. JAIDS Journal of Acquired Immune Deficiency Syndromes 2014;67(5):499-507.
- 182. Deribew A, Birhanu Z, Sena L et al. The effect of household heads training on long-lasting insecticide-treated bed nets utilization: a cluster randomized controlled trial in Ethiopia. Malar J 2012;11:99.
- $183.\,$ Evaluation IfHMa. IHME GBD 2013 Deaths by Cause 1990-2013. 2014.
- 184. Higgins J, Green S, editors. Cochrane Handbook for Systematic Review of Interventions. Version 5.1.0 [updated March 2011] ed: The Cochrane Collaboration, 2011.
- 185. Guyatt GH, Oxman AD, Vist GE et al. GRADE: an emerging consensus on rating quality of evidence and strength of recommendations. BMJ 2008;336(7650):924-6.
- 186. Downs SH, Black N. The feasibility of creating a checklist for the assessment of the methodological quality both of randomised and non-randomised studies of health care interventions. Journal of epidemiology and community health 1998;52(6):377-384.
- 187. Wells G, Shea B, O'connell D et al. The Newcastle-Ottawa Scale (NOS) for assessing the quality of nonrandomised studies in meta-analyses. 2000.
- 188. Fitzgerald A, Coop C. Validation and modification of the graphical appraisal tool for epidemiology (GATE) for appraising systematic reviews in evidence-based guideline development. Health Outcomes Research in Medicine 2011;2(1):e51-e59.
- 189. Kelly M, Morgan A, Ellis S et al. Evidence based public health: a review of the experience of the National Institute of Health and Clinical Excellence (NICE) of developing public health guidance in England. Social science & medicine 2010;71(6):1056-1062.